# No Regrets: Investigating and Improving Regret Approximations for Curriculum Discovery

Alex Rutherford\* Michael Beukman\* Timon Willi Bruno Lacerda Nick Hawes Jakob Foerster

University of Oxford

### Abstract

What data or environments to use for training to improve downstream performance is a longstanding and very topical question in reinforcement learning. In particular, Unsupervised Environment Design (UED) methods have gained recent attention as their adaptive curricula promise to enable agents to be robust to in- and outof-distribution tasks. This work investigates how existing UED methods select training environments, focusing on task prioritisation metrics. Surprisingly, despite methods aiming to maximise regret in theory, the practical approximations do not correlate with regret but with success rate. As a result, a significant portion of an agent's experience comes from environments it has already mastered, offering little to no contribution toward enhancing its abilities. Put differently, current methods fail to predict intuitive measures of "learnability." Specifically, they are unable to consistently identify those scenarios that the agent can sometimes solve, but not always. Based on our analysis, we develop a method that directly trains on scenarios with high learnability. This simple and intuitive approach outperforms existing UED methods in several binary-outcome environments, including the standard domain of Minigrid and a novel setting closely inspired by a real-world robotics problem. We further introduce a new adversarial evaluation procedure for directly measuring robustness, closely mirroring the conditional value at risk (CVaR). We open-source all our code and present visualisations of final policies here: https://github.com/amacrutherford/sampling-for-learnability.

### 1 Introduction

Curriculum discovery—automatically generating environments for reinforcement learning (RL) agents to train on—remains a longstanding and active area of research [1, 2]. Automated curriculum learning (ACL) methods offer the potential to generate diverse environments, leading to the development of more general and robust agents. Recently, a class of methods under the umbrella of Unsupervised Environment Design (UED) has gained popularity, owing to their theoretical guarantees of robustness and empirical improvements in out-of-distribution generalisation [3–5].

Currently, the most popular and empirically successful subfield of UED develops methods that aim to maximise *regret*—the difference in performance between an optimal agent and the current agent [3–8]. However, computing regret is intractable in all but the simplest tasks, forcing practical methods to instead approximate it [4, 9]. While the prevailing assumption has been that these approximations are faithful, we investigate this further and find that this is not the case: specifically, these scoring functions correlate with *success rate* rather than regret. This means that these methods tend to prioritise tasks that the agent can already solve, leading to much of the collected experience not contributing to learning an improved policy.

<sup>\*</sup>Equal Contribution. Correspondence to arutherford@robots.ox.ac.uk.

<sup>38</sup>th Conference on Neural Information Processing Systems (NeurIPS 2024).

While we find that regret performs well in settings where we can compute it—confirming that the underlying theory is sound—we show that the common approximations are unreliable. Therefore, we focus on a different scoring mechanism which instead prioritises levels that provide a clear learning signal to the agent. More specifically, these levels are those where the agent's success rate is neither 100% nor 0%, i.e., levels that are neither too difficult nor too easy [1, 10].

Using this scoring function, we develop *Sampling For Learnability* (SFL), a method that estimates learnability by rolling out the current policy on randomly sampled levels and selecting those that the agent solves sometimes, but not always. We find that this simple and intuitive approach outperforms DR [11], Prioritised Level Replay [4, 9] and ACCEL [5] on four challenging environments, including our novel single- and multi-agent robotic navigation domain, Xland-Minigrid [12] and Minigrid [13].

To truly put our method to the test, we develop a new, more rigorous robustness evaluation protocol for ACL, and demonstrate that SFL significantly outperforms all other methods. Rather than evaluating on a set of arbitrary hand-designed environment configurations, our protocol computes a *risk* metric on the performance of the method, by evaluating its performance in the worst  $\alpha\%$  of a newly sampled set of environments.

Our contributions are as follows:

- 1. We illustrate the inefficacy of current UED methods on several domains, including a novel robot navigation environment.
- 2. We identify the reason for this observation: current UED regret approximations are flawed.
- 3. We present *Sampling For Learnability* (SFL), a simple algorithm that trains on environment configurations that have a positive, but not perfect, solve rate, and show that it significantly outperforms current UED approaches on four domains.
- 4. We introduce a new evaluation protocol: the conditional value at risk (CVaR) of success of a trained agent on a set of sampled levels. This metric specifically measures the risk of poor generalisation, quantifying robustness in the ACL setting.

## 2 Background

### 2.1 Reinforcement Learning & UPOMDPs

We model the reinforcement learning problem as an underspecified partially observable Markov decision process (UPOMDP) [3], denoted by  $\mathcal{M} = \langle A, O, \Theta, S, \mathcal{T}, \mathcal{I}, \mathcal{R}, \gamma \rangle$ . Here, A, S, and O represent the action, state, and observation spaces, respectively. The agent receives an observation o (without directly knowing the true state s) and selects an action, which results in a transition to a new state, a new observation, and an associated reward.  $\Theta$  represents the set of possible parameters, where each  $\theta \in \Theta$  defines a specific level. Each  $\theta$  corresponds to a particular instantiation of the POMDP, with an associated transition function  $P_{\theta} : S \times A \to \Delta(S)$  and an observation function  $\mathcal{I}_{\theta} : S \to O$ .

In a multi-agent setting, n agents make decisions simultaneously. At each step, agent i chooses an action  $a_i$ , forming a joint action  $a = \{a_1, \ldots, a_n\}$  that transitions the environment according to  $P_{\theta}$ . Each agent then receives a reward based on the reward function  $\mathcal{R} : S \to \mathbb{R}$ , which may be shared among all agents or be agent-specific.

### 2.2 Unsupervised Environment Design (UED)

UED is an autocurricula paradigm that frames curriculum design as a two-player zero-sum game between a level-generating adversary and an agent. The agent seeks to maximise its expected return in the standard RL manner, while the adversary can pursue various objectives. Domain Randomisation (DR) fits within this framework by assigning a constant utility to each level, reducing level generation to mere random sampling [11]. Worst-case methods, on the other hand, incentivise the adversary to minimise the agent's reward, aiming to enhance performance on the most challenging levels [14]. However, this approach often results in the generation of unsolvable levels [3].

Regret-based UED methods offer an alternative by generating levels that maximise the agent's regret. Here, the regret of a policy  $\pi$  on a level  $\theta$  is defined as the difference between the policy's discounted return on  $\theta$  and the optimal return achievable on that level, expressed as  $U(\pi_{\theta}^{*}) - U(\pi)$ , where U denotes the policy's discounted return and  $\pi_{\theta}^{\star}$  is the optimal policy on  $\theta$ . This approach deprioritises unsolvable levels and should, in theory, generate levels on which the agent can continue to improve. Moreover, using regret as the adversary's objective provides additional theoretical benefits. At the convergence of the two-player zero-sum game, the agent's policy enjoys minimax regret robustness, meaning that the maximum regret over the entire level space  $\Theta$  is bounded [3].

However, computing regret in complex settings is intractable because it requires access to the optimal policy for each level. As a result, current UED methods rely on heuristic score functions that aim to approximate regret. The two most commonly used heuristic approaches are Positive Value Loss (PVL) and Maximum Monte Carlo (MaxMC).

**Positive Value Loss (PVL).** PVL approximates regret as the average of the value loss across all timesteps where it is positive. When using GAE [15] (as in PPO [16]), PVL can be written as follows:

$$\mathsf{PVL} \doteq \frac{1}{T} \sum_{t=0}^{T} \max\left(\sum_{k=t}^{T} (\gamma \lambda)^{k-t} \delta_k, 0\right),$$

where  $\gamma$  is the discount factor,  $\lambda$  is the GAE coefficient and T is the length of the episode.  $\delta_t$  is the TD-error at timestep t, defined as  $\delta_t \doteq R_t + \gamma V(o_{t+1}) - V(o_t)$ , with V denoting the agent's value function, corresponding to the discounted return by following  $\pi$  from  $o_t$ .

**Maximum Monte Carlo (MaxMC).** Instead of using the bootstrapped value target, MaxMC instead uses the highest return obtained on a particular level:

$$\operatorname{MaxMC} \doteq \frac{1}{T} \sum_{t=0}^{T} \left( R_{\max} - V(o_t) \right).$$

### 2.2.1 Current UED Methods

Prioritised Level Replay (PLR) [4, 9] involves two key steps: generating random levels and replaying levels from a buffer. Initially, random levels are created, and the agent is evaluated on them, with each level being assigned a score. High-scoring levels are then added to a buffer. Subsequently, levels are sampled from this buffer based on their score and the time elapsed since their last selection, and the agent is trained on these sampled levels. PLR has two variants: standard PLR and Robust PLR. In standard PLR, the agent's policy is updated using rollouts from the randomly generated environments, whereas in Robust PLR, the policy is not updated during this phase. ACCEL [5] extends the PLR framework by incorporating a mechanism that randomly mutates previously high-scoring levels, generating new levels that push the agent to the edge of its capabilities. For additional methods, see Section 8, and for a more detailed introduction to ACL, refer to Appendix E.2.

### 3 JaxNav

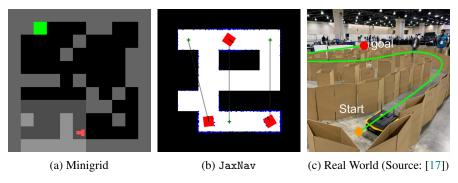


Figure 1: JaxNAV (b) brings UED, often tested on Minigrid (a), closer to the real world (c)

In this section, we first touch on hardware-accelerated environments, and robotic navigation. We then go on to introduce JaxNav, a hardware-accelerated, single and multi-agent robotic navigation environment. While similar on a surface level to Minigrid, JaxNav has several additions that make it closer to real-world robotics environments.

### 3.1 Hardware Accelerated Environments

Recently, Bradbury et al. [18] released JAX, a Python numpy-like library that allows computations to run natively on accelerators (such as GPUs and TPUs). This has led to an explosion in reinforcementlearning environments being implemented in JAX, leading to the time it takes to train an RL agent being reduced by hundreds or thousands of times [12, 19–21]. This has enabled researchers to run experiments that used to take weeks in a few hours [22, 23]. One side effect of this, however, is that current UED libraries are written in JAX, meaning they are primarily compatible with the (relatively small) set of JAX environments.

### 3.2 Robot Navigation

Motion planning is a fundamental problem for mobile robotics. The general aim is to find a collisionfree path from a starting location to a goal region in two or three dimensions. We focus specifically on the popular setting of 2D navigation problems for differential drive robots using 2D LiDAR readings as the sensory input for their navigation policies. Given range readings, the robot's current velocity and the direction of its goal, the navigation policy must produce velocity commands to move the robot to its goal location while avoiding static and dynamic obstacles.

### 3.3 Environment Description

The observation space of JaxNav is highly partially observable and is based on LiDAR readings, depicted by the blue dots in Figure 1b. This is in contrast to Minigrid, which provides a top-down, ego-centric, image-like observation, as shown by the highlighted region in Figure 1a. Additionally, while Minigrid features discrete forward and turn actions, the robots in JaxNav operate in continuous space using differential drive dynamics. Similar to Minigrid, agents in JaxNav must navigate from a starting location to a goal region, with the goal centre represented by the green cross in Figure 1b.

These design choices make JaxNav a close approximation of many real-world robotic navigation tasks [24, 25], including the ICRA BARN Challenge [26], which is depicted in Figure 1c. This challenge, which has run annually since 2022, aims to benchmark single-robot navigation policies in constrained environments for differential drive robots using 2D LiDAR as sensory input. Even with a cell size of 1.0 m, JaxNav offers a similar clearance between robots and obstacles as the test maps used in the BARN Challenge, underscoring its relevance not only for evaluating UED methods but also for advancing robotics research. Our environment's full design is outlined in Appendix A.

# 4 Understanding and Improving Level Selection in Goal Directed Domains

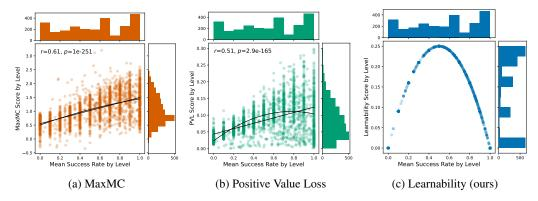
In this section, we examine current UED methods, and investigate how they select levels to train on. In particular, we investigate how well currently-used score functions correlate with (a) success rate (i.e., the fraction of times the agent solves the level); and (b) learnability (defined below). We then develop a method which directly samples levels according to their learnability potential, with the following sections detailing our experimental setup and results.

### 4.1 Defining Learnability

Similarly to the *Goals of Intermediate Difficulty* objective proposed by Florensa et al. [1] and the *ProCuRL* curriculum strategy proposed by Tzannetos et al. [10], we desire agents to learn on levels that they can solve sometimes but have not yet mastered. Such levels hold the greatest source of possible improvement for an agent's policy and so a successful autocurricula method must be able to find these. Indeed, given a success rate (i.e., the fraction of times the agent solves the level) of p on a given level, we follow Tzannetos et al. [10] and define learnability to be  $p \cdot (1 - p)$ . In a goal-based setting where there is only a nonzero reward for reaching the goal, we justify this definition as follows:

1. p represents how likely the agent is to obtain positive learning experiences from a level, while 1 - p represents the maximum potential improvement the agent can make on that level. Multiplying these yields (probability of improvement)  $\cdot$  (improvement potential), i.e., expected improvement.

- 2. Tzannetos et al. [10] derive this definition for two specific, simple, learning settings and show that at each training step, selecting for the highest learnability is equivalent to greedily optimising the agent's expected improvement in its training objective.
- 3.  $p \cdot (1-p)$  can also be seen as the variance of a Bernoulli distribution with parameter p, i.e., how inconsistent the agent's performance is.



### 4.2 Analysing Regret Approximations used by UED Methods

Figure 2: Our analysis of UED score functions shows that they are not predictive of "learnability".

Having defined learnability, we now turn our attention to the current UED score functions. As demonstrated in Section 7, the latest state-of-the-art UED methods fail to outperform Domain Randomisation (DR) in the multi-agent JaxNav environment. To highlight the limitations of these approaches, we examine whether their score functions can reliably identify the frontier of learning, i.e., levels that agents can only sometimes solve.

We focus on the single-agent version of JaxNav and conduct rollouts using the top-performing seed for PLR-MaxMC on randomly sampled levels over 5000 timesteps. From these rollouts, we compile a set of 2500 levels, evenly distributed into 10 bins based on mean success rate values ranging from 0 to 1. We then perform additional rollouts on this collected set, running for 512 environment timesteps (the same number as used during training) across 10 parallel workers, and average the results. In Figure 2, we plot the mean MaxMC, PVL and Learnability scores against the mean success rate for each level. We additionally report the Pearson correlation coefficient, r, and p-value for the linear relationship between the success rate and the regret score.

Our analysis reveals no correlation between MaxMC and learnability, and MaxMC instead shows a slight correlation with success rate. While PVL has a weak correlation with learnability, the high variance causes already-solved maps to be prioritised alongside those with high learnability. These plots contrast heavily with that of our learnability metric, which directly prioritises levels with the greatest expected improvement. We hypothesise that the root cause of this issue is the agent's poor value estimation. In a highly partially observable environment, the agent struggles to accurately estimate the value of a state, leading to noisy MaxMC and PVL scores, which in turn hinder UED methods from effectively identifying the learning frontier. Given that reward is strongly correlated with success rate, these findings also apply when comparing scores against reward, as detailed in Appendix F.

### 4.3 Sampling For Learnability: Our Simple and Intuitive Fix

Following on from our analysis, we now present Sampling For Learnability (SFL), a simple approach that directly chooses levels that optimise learnability. Our approach maintains a buffer of levels with high learnability and trains on a set of levels drawn from this buffer alongside randomly generated levels. Algorithm 1 outlines the overall approach for SFL and illustrates the relative simplicity of our method compared to SoTA UED approaches. The policy's weights  $\phi$  are updated using any RL algorithm; we use PPO [16] for all of our experiments. Meanwhile, our method for collecting learnable levels is detailed in Algorithm 2. We find that the default values of T = 50,  $\rho = 0.5$ ,  $N_L = 256$ , L = 2000, N = 5000 and K = 1000 work well across domains. However, the

per-environment hyperparameters we use are listed in Appendix C, and Appendix I contains plots showing the effect of changing each of these hyperparameters.

Algorithm 1 Sampling For Learnability	Algorithm 2 Collect learnable levels
Initialize: policy $\pi_{\phi}$ , level buffer $\mathcal{D}$ while not converged do $\mathcal{D} \leftarrow \text{collect\_learnable\_levels}(\pi_{\phi})$ Using Alg. 2 for $t = 1, \dots, T$ do	<b>Input:</b> policy $\pi$ $\mathcal{B} \leftarrow N$ random levels Rollout $\pi$ for $L$ steps for all $\theta \in \mathcal{B}$
$ \begin{array}{c} \mathcal{D}_t \leftarrow \rho \cdot N_L \text{ levels sampled uniformly from } \mathcal{D}\\ \mathcal{D}_t \leftarrow \mathcal{D}_t \cup (1-\rho) \cdot N_L \text{ randomly generated levels}\\ \text{ Collect } \pi \text{'s trajectory on } \mathcal{D}_t \text{ and update } \phi\\ \text{ end for}\\ \text{end while} \end{array} $	$\begin{array}{l} p \leftarrow \text{success rate for each rollout} \\ \texttt{Learnability} \leftarrow p \cdot (1-p) \\ \textbf{return} \text{ Top } K \text{ levels in } \mathcal{B} \text{ ranked by} \\ \texttt{Learnability} \end{array}$

While a key limitation of this approach is the additional timesteps required to form the learnability buffer, we find that due to the speed of forward rollouts on JAX-based environments, this does not dramatically increase our overall compute time, see Appendix H for a more detailed discussion.

# 5 Experimental Setup

We now outline the domains used along with our adversarial evaluation protocol. Rather than taking the common approach of reporting average performance on a set of hand designed levels (which by their very nature are arbitrary), we sample a large set of levels and examine each method's performance on their worst-case levels. This directly targets the tails of the level distribution and as such is a superior measure of robustness. We further report the comparative performance of methods on the sampled set to determine the degree to which one method dominates another.

We use four domains for our experiments, JaxNav in single-agent mode, JaxNav in multi-agent mode, the common UED domain Minigrid [13] and XLand-Minigrid [12]. See Appendix B for more details about the environments. We use 10 seeds for Minigrid and single-agent JaxNav, and 5 seeds for multi-agent JaxNav and XLand-Minigrid. In all of our plots, we report mean and standard error.

Since SFL performs more environment rollouts, we perform fewer PPO updates in single-agent JaxNav and XLand-Minigrid to ensure that SFL uses as much compute time as ACCEL. In Minigrid, the additional environment interactions take a negligible amount of time, so we run the same number of PPO updates for all methods. For multi-agent JaxNav, we compare each method using the same number of PPO updates. See Appendix H for more information on the relative speed of each method, and how many updates we run for each method. Generally, the additional SFL rollouts take much less time than the updates themselves, due to the massive parallelisation afforded by hardware-accelerated environments. Additionally, recent work suggests that world-models could also allow more samples to be taken than the base environment allows [27–30], highlighting the future potential of this approach.

We compare against several state-of-the-art UED methods as baselines, implemented with JaxUED [22]. We use ACCEL, with the MaxMC score function, where the agent trains on randomly generated, mutated and curated levels. We also include a "robust" version [4], where no gradient updates are performed on the former two sets of levels. This uses three times as many environment interactions and is roughly twice as slow as SFL for single-agent JaxNav. We use PLR with both the PVL and MaxMC score functions. We also include a robust version of PLR which only performs gradient updates on the curated levels; this uses twice as many environment interactions and is 80% slower than SFL on single-agent JaxNav. We also use Domain Randomisation (DR), which trains only on randomly generated levels, with no curation or prioritisation.

# 6 A Risk-Based Evaluation Protocol

The standard approach to evaluating UED agents is to test them on a set of hand-designed holdout levels [3–5]. Whilst this evaluation approach illustrates the performance of agents on human-relevant tasks, we believe it has several limitations. First, the hand-designed levels are arbitrary, so performance on them is not representative of general performance; second, it does not test a central claim of UED: that it trains agents which are robust to worst-case (yet solvable) environments. To address this, we

propose a novel evaluation protocol that rectifies both of these problems: measuring the conditional value at risk (CVaR) of the success of the trained agent on a set of sampled levels.

To calculate the CVaR we sample N (10,000 in practice) random, but solvable,<sup>2</sup> levels and rollout the agent policy for 10 episodes on each level. We then find the  $\alpha\%$  of levels on which the agent performs worst. To mitigate bias, we rollout the agent again on these levels, and report the average success rate on this  $\alpha\%$  subset, i.e., the CVaR at level  $\alpha$ . This metric directly quantifies the performance of a training method *on its own worst-case levels*, which measures its ability to produce robust agents. We perform this computation for each seed, and report the mean and standard error over seeds, at various  $\alpha$  levels. We further use the N sampled levels to calculate the following metrics.

**Mean Success Rate** We average the success of each method over all N levels and then report this as the mean success rate and its standard error over multiple independent seeds. Due to space requirements, these results are included in Appendix G.

**Domination Comparison** To identify the degree to which one method dominates another, we obtain the average solve rate of each method (averaging over seeds) per environment. We then plot a heatmap, where cell (x, y) contains the number of levels method A solves x% of the time while method B solves them y% of the time. This metric measures how many environments one method strictly solves more often than another.

# 7 Results

### 7.1 Single-Agent JaxNav

Figure 3a shows the CVaR results on single-agent JaxNav. We find that optimising for learnability as our method does—results in superior robustness over a wide range of  $\alpha$  values, despite all methods performing similarly with  $\alpha = 100\%$  (which amounts to expected success rate over the entire distribution). In this plot, we also plot the results of an oracle method named *Perfect Regret*. This uses the same procedure as SFL but with the score function: 1 - p(success). Importantly (and different to all other methods), this method only samples solvable levels, so this metric corresponds closely to regret. While not shown here, using the same metric with unrestricted level sampling—which is a more realistic setting—performs poorly due to it prioritising unsolvable levels. In Figure 4, we perform pairwise comparisons of each baseline against our approach. We find that there are a large number of environments that all methods solve (the bright top-right corner). However, the bottomright is generally brighter than the top-left, indicating that SFL performs better in general. Overall, SFL's superiority, and Perfect Regret's strong performance, indicates that the flawed approximations of regret are responsible for UED's lack of performance. We provide further evidence for this claim in Appendix I.2, where we use learnability as a score function within PLR and ACCEL.

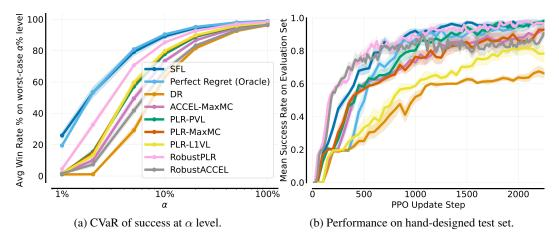


Figure 3: Single-agent JaxNav performance on (a)  $\alpha$ -worst levels and (b) a challenging hand-designed test set. Only *Perfect (Oracle) Regret* matches SFL across both metrics.

<sup>&</sup>lt;sup>2</sup>Solvable means that the goal state can be reached in a particular level, i.e., it is not impossible to complete.

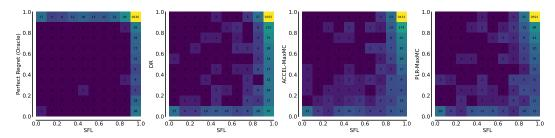


Figure 4: Single-agent JaxNav comparison results. For each figure, cell (x, y) indicates how many environments have method X solving them x% of the time and method Y solving them y% of the time. The density below the diagonal indicates that SFL is more robust than DR, ACCEL and PLR.

### 7.2 Multi-Agent JaxNav

Figures 5 and 6 illustrate the performance of all methods on multi-agent JaxNav throughout training. We train with 4 agents and report performance over both a hand designed test set and a randomly sampled set of 100 maps. The levels used in the hand designed set are given in Appendix D and feature cases with 1, 2, 4 and 10 agents. The levels in the sampled set all feature 4 agents and solvability is checked for each agent's individual path. As we train with IPPO, regret scores are calculated on a per-agent basis and the score of a level is computed as the mean across individual agent scores. For n agents, learnability is computed as  $\sum_{i=1}^{n} (p_i \cdot (1 - p_i))$ , where  $p_i$  is the success rate for agent i on on a given level. We find that JaxNav significantly outperforms all UED methods.

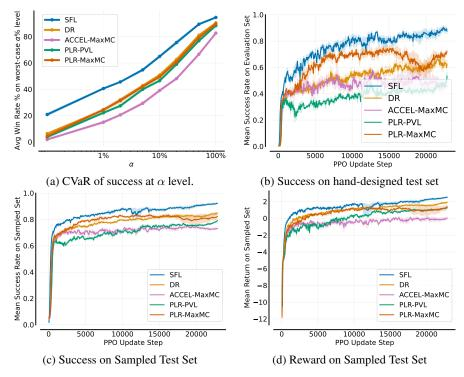


Figure 5: Performance of Multi-Agent Policies over 5 seeds. SFL outperforms all UED baselines in each of these. We do not include *oracle regret*, since it cannot be easily measured in this setting.

### 7.3 Minigrid

We next move on to the standard domain of Minigrid (see Figure 7). Here we find that most methods perform similarly on the hand-designed test set; however, SFL significantly outperforms all other methods on the adversarial evaluation, indicating it results in more robust policies.

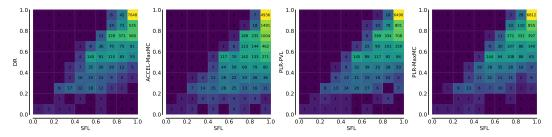


Figure 6: Multi-agent heatmap results. The bright areas toward the right of the plots indicate that SFL outperforms the baselines we compare against.

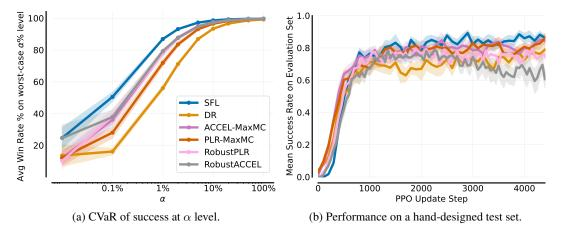


Figure 7: Minigrid performance on (a)  $\alpha$  worst-case and (b) holdout levels. SFL is more robust than the baselines on worst-case levels.

# 7.4 XLand-Minigrid

Our final evaluation domain is XLand-Minigrid's [12] meta-RL task using their high-3m benchmark. We report performance using our CVaR evaluation procedure and, in line with [12], as the mean return on an evaluation set during training. Our results are presented in Figure 8, with SFL outperforming both PLR and DR. During evaluation each ruleset was rolled out for 10 episodes. Due to the large number of levels being rolled out to fill SFL's buffer, SFL was slower than DR and PLR. As such, we report results for SFL compute-time matched to PLR.

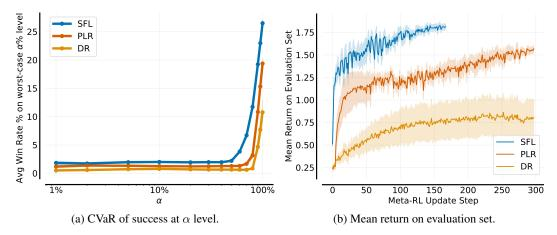


Figure 8: XLand-Minigrid performance over five seeds on (a)  $\alpha$  worst-case and (b) the evaluation set. SFL outperforms both PLR and DR.

# 8 Related Work

Unsupervised Environment Design (UED) has emerged as a prominent method in the ACL field, promising robust agent training through adaptive curricula. Early works focused on learning potential, where the improvement in an agent's performance determined the choice of training levels [1, 2, 31, 32]. However, robustness-oriented methods such as adversarial minimax introduced the notion of training on levels that minimise agent performance, though these often resulted in infeasible scenarios offering no learning benefits [3, 14, 33]. Minimax regret (MMR), a more refined robustness approach, alleviates some of these issues by ensuring the chosen levels are learnable [3–5]. However, recent work [8] demonstrated that even true regret does not always correspond to learnability, and this mismatch can lead to stagnation during training. Our work extends this line of research by utilising a scoring mechanism that estimates expected improvement, targeting environments with a positive but not perfect solve rate. Unlike existing MMR methods, our approach directly optimises for learnability, instead of using an imperfect proxy for regret, leading to more effective training on our domains.

Relatedly, Tzannetos et al. [10] introduce *ProCuRL*, which uses a similar learnability score as SFL (and further introduce an approximation to the solve rate p using the agent's value function). However, their problem setting is distinct from ours as they assume only a limited fixed pool of tasks are utilised during training, with the goal of improving an agent's performance over a uniform distribution over this pool. We, instead, consider the standard UED setting where we can sample an effectively unbounded number of tasks from some large distribution  $\Theta$ , with the goal of achieving an agent that is *robust* to worst-case settings and can generalise to unseen problems. Following on from this, Tzannetos et al. [34] extend *ProCuRL* to the setting where the target distribution of tasks is given, and they take into account both how learnable the selected task is, as well as how correlated it is with learnable tasks from the target distribution. While this approach outperforms the original method, it tackles a different problem to SFL and UED in general, i.e., where the target distribution is known.

Finally, robust RL methods have the goal of improving an agent's robustness to environmental disturbances, and worst-case environment dynamics [35–47]. However, these methods generally consider continuous perturbations instead of a mix of discrete and continuous environment settings. Furthermore, these methods tend to be overly conservative and prioritise unsolvable levels.

# 9 Discussion and Limitations

In this work we only consider deterministic, binary outcome domains and due to the nature of the learnability score, SFL is only applicable to such settings. In other domains, we could potentially reuse the intuition that p(1-p) is the variance of a Bernoulli distribution; in a continuous domain, an analogous metric would be the variance of rewards obtained by playing the same level multiple times. Furthermore, our implementation of SFL is in JAX but the method is general. However, one must take the cost of SFL's additional environment rollouts into account when considering implementing our algorithm; we chose JAX because its speed and parallelisation significantly alleviates this constraint. Next, while most current SoTA UED methods, including SFL, randomly generate and curate levels, this approach may become infeasible when the environment space is vast, as random generation may have a very low likelihood of generating valid levels. Finally, while JaxNav does have deterministic dynamics, Fan et al. [48] successfully transferred an RL-based multi-robot navigation policy from a simulator of identical fidelity to the real world, suggesting this should be equally possible with JaxNav.

# 10 Conclusion

In this paper, we investigate the scoring functions used by current regret-based UED methods and analyse whether they can accurately approximate regret. We find that this is not the case and that these prioritisation metrics instead correlate with success rate, leading to a large amount of experience not contributing to learning an improved policy. Inspired by this analysis, we develop a method based on an intuitive notion of learnability and find that this improves the robustness of the final policies. We also introduce a new robustness-measuring evaluation protocol, reporting a risk measure on performance over the  $\alpha$ % worst-case (but solvable) levels for each method. We hope that our findings inspire future work on more general, domain-agnostic scoring functions, and we open-source all of our code to facilitate this process. Ultimately, we believe this work is a stepping stone towards bridging the gap between popular testbeds for UED and real-world applications.

### Acknowledgements

This work received funding from the EPSRC Programme Grant "From Sensing to Collaboration" (EP/V000748/1). MB is funded by the Rhodes Trust. JF is partially funded by the UKI grant EP/Y028481/1 (originally selected for funding by the ERC). JF is also supported by the JPMC Research Award and the Amazon Research Award.

# References

- [1] Carlos Florensa, David Held, Xinyang Geng, and Pieter Abbeel. Automatic goal generation for reinforcement learning agents. In Proceedings of the 35th International Conference on Machine Learning, ICML 2018, Stockholmsmässan, Stockholm, Sweden, July 10-15, 2018, volume 80 of Proceedings of Machine Learning Research, pages 1514–1523. PMLR, 2018. URL http://proceedings.mlr.press/v80/ florensa18a.html.
- [2] Rémy Portelas, Cédric Colas, Katja Hofmann, and Pierre-Yves Oudeyer. Teacher algorithms for curriculum learning of deep RL in continuously parameterized environments. In 3rd Annual Conference on Robot Learning, CoRL 2019, Osaka, Japan, October 30 - November 1, 2019, Proceedings, volume 100 of Proceedings of Machine Learning Research, pages 835–853. PMLR, 2019. URL http://proceedings. mlr.press/v100/portelas20a.html.
- [3] Michael Dennis, Natasha Jaques, Eugene Vinitsky, Alexandre M. Bayen, Stuart Russell, Andrew Critch, and Sergey Levine. Emergent complexity and zero-shot transfer via unsupervised environment design. In Advances in Neural Information Processing Systems, 2020. URL https://proceedings.neurips.cc/ paper/2020/hash/985e9a46e10005356bbaf194249f6856-Abstract.html.
- [4] Minqi Jiang, Michael Dennis, Jack Parker-Holder, Jakob N. Foerster, Edward Grefenstette, and Tim Rocktäschel. Replay-guided adversarial environment design. In Advances in Neural Information Processing Systems, pages 1884–1897, 2021. URL https://proceedings.neurips.cc/paper/2021/hash/ 0e915db6326b6fb6a3c56546980a8c93-Abstract.html.
- [5] Jack Parker-Holder, Minqi Jiang, Michael Dennis, Mikayel Samvelyan, Jakob Foerster, Edward Grefenstette, and Tim Rocktäschel. Evolving curricula with regret-based environment design. In Proceedings of the International Conference on Machine Learning, pages 17473–17498. PMLR, 2022. URL https://proceedings.mlr.press/v162/parker-holder22a.html.
- [6] Mikayel Samvelyan, Akbir Khan, Michael Dennis, Minqi Jiang, Jack Parker-Holder, Jakob Nicolaus Foerster, Roberta Raileanu, and Tim Rocktäschel. MAESTRO: open-ended environment design for multiagent reinforcement learning. In *The Eleventh International Conference on Learning Representations*, *ICLR 2023, Kigali, Rwanda, May 1-5, 2023*. OpenReview.net, 2023. URL https://openreview.net/ pdf?id=sKW1RDzPfd7.
- [7] Ishita Mediratta, Minqi Jiang, Jack Parker-Holder, Michael Dennis, Eugene Vinitsky, and Tim Rocktäschel. Stabilizing unsupervised environment design with a learned adversary. In *Conference on Lifelong Learning Agents*, pages 270–291, 2023.
- [8] Michael Beukman, Samuel Coward, Michael Matthews, Mattie Fellows, Minqi Jiang, Michael Dennis, and Jakob Foerster. Refining minimax regret for unsupervised environment design. In *ICML*, 2024.
- [9] Minqi Jiang, Edward Grefenstette, and Tim Rocktäschel. Prioritized level replay. In Proceedings of the 38th International Conference on Machine Learning, volume 139, pages 4940–4950. PMLR, 2021. URL http://proceedings.mlr.press/v139/jiang21b.html.
- [10] Georgios Tzannetos, Bárbara Gomes Ribeiro, Parameswaran Kamalaruban, and Adish Singla. Proximal Curriculum for Reinforcement Learning Agents. *Transactions of Machine Learning Research (TMLR)*, 2023.
- [11] Josh Tobin, Rachel Fong, Alex Ray, Jonas Schneider, Wojciech Zaremba, and Pieter Abbeel. Domain randomization for transferring deep neural networks from simulation to the real world. In *International Conference on Intelligent Robots and Systems*, pages 23–30. IEEE, 2017. doi: 10.1109/IROS.2017.8202133. URL https://doi.org/10.1109/IROS.2017.8202133.
- [12] Alexander Nikulin, Vladislav Kurenkov, Ilya Zisman, Viacheslav Sinii, Artem Agarkov, and Sergey Kolesnikov. XLand-minigrid: Scalable meta-reinforcement learning environments in JAX. In *Intrinsically-Motivated and Open-Ended Learning Workshop*, *NeurIPS2023*, 2023. URL https://openreview.net/ forum?id=xALDC4aHGz.

- [13] Maxime Chevalier-Boisvert, Bolun Dai, Mark Towers, Rodrigo de Lazcano, Lucas Willems, Salem Lahlou, Suman Pal, Pablo Samuel Castro, and Jordan Terry. Minigrid & miniworld: Modular & customizable reinforcement learning environments for goal-oriented tasks. *CoRR*, abs/2306.13831, 2023. doi: 10.48550/ ARXIV.2306.13831. URL https://doi.org/10.48550/arXiv.2306.13831.
- [14] Lerrel Pinto, James Davidson, Rahul Sukthankar, and Abhinav Gupta. Robust adversarial reinforcement learning. In Proceedings of the 34th International Conference on Machine Learning, volume 70 of Proceedings of Machine Learning Research, pages 2817–2826. PMLR, 06–11 Aug 2017. URL https: //proceedings.mlr.press/v70/pinto17a.html.
- [15] John Schulman, Philipp Moritz, Sergey Levine, Michael I. Jordan, and Pieter Abbeel. High-dimensional continuous control using generalized advantage estimation. In 4th International Conference on Learning Representations, 2016. URL http://arxiv.org/abs/1506.02438.
- [16] John Schulman, Filip Wolski, Prafulla Dhariwal, Alec Radford, and Oleg Klimov. Proximal policy optimization algorithms. CoRR, abs/1707.06347, 2017. URL http://arxiv.org/abs/1707.06347.
- [17] Zhanteng Xie and Philip Dames. Drl-vo: Learning to navigate through crowded dynamic scenes using velocity obstacles. *IEEE Transactions on Robotics*, 2023.
- [18] James Bradbury, Roy Frostig, Peter Hawkins, Matthew James Johnson, Chris Leary, Dougal Maclaurin, George Necula, Adam Paszke, Jake VanderPlas, Skye Wanderman-Milne, and Qiao Zhang. JAX: composable transformations of Python+NumPy programs, 2018. URL http://github.com/google/jax.
- [19] Chris Lu, Jakub Kuba, Alistair Letcher, Luke Metz, Christian Schroeder de Witt, and Jakob Foerster. Discovered policy optimisation. Advances in Neural Information Processing Systems, 35:16455–16468, 2022.
- [20] Alexander Rutherford, Benjamin Ellis, Matteo Gallici, Jonathan Cook, Andrei Lupu, Gardar Ingvarsson, Timon Willi, Akbir Khan, Christian Schroeder de Witt, Alexandra Souly, et al. Jaxmarl: Multi-agent rl environments in jax. arXiv preprint arXiv:2311.10090, 2023.
- [21] Michael Matthews, Michael Beukman, Benjamin Ellis, Mikayel Samvelyan, Matthew Jackson, Samuel Coward, and Jakob Foerster. Craftax: A lightning-fast benchmark for open-ended reinforcement learning. In *ICML*, 2024.
- [22] Samuel Coward, Michael Beukman, and Jakob Foerster. Jaxued: A simple and useable ued library in jax. *arXiv preprint*, 2024.
- [23] Minqi Jiang, Michael Dennis, Edward Grefenstette, and Tim Rocktäschel. minimax: Efficient baselines for autocurricula in jax. In Agent Learning in Open-Endedness Workshop at NeurIPS, 2023.
- [24] Xuesu Xiao, Bo Liu, Garrett Warnell, and Peter Stone. Motion planning and control for mobile robot navigation using machine learning: a survey. *Autonomous Robots*, 46(5):569–597, 2022.
- [25] Zifan Xu, Bo Liu, Xuesu Xiao, Anirudh Nair, and Peter Stone. Benchmarking reinforcement learning techniques for autonomous navigation. In 2023 IEEE International Conference on Robotics and Automation (ICRA), pages 9224–9230. IEEE, 2023.
- [26] Xuesu Xiao, Zifan Xu, Zizhao Wang, Yunlong Song, Garrett Warnell, Peter Stone, Tingnan Zhang, Shravan Ravi, Gary Wang, Haresh Karnan, et al. Autonomous ground navigation in highly constrained spaces: Lessons learned from the benchmark autonomous robot navigation challenge at icra 2022 [competitions]. *IEEE Robotics & Automation Magazine*, 29(4):148–156, 2022.
- [27] Danijar Hafner, Timothy P. Lillicrap, Jimmy Ba, and Mohammad Norouzi. Dream to control: Learning behaviors by latent imagination. In 8th International Conference on Learning Representations. OpenReview.net, 2020. URL https://openreview.net/forum?id=S110TC4tDS.
- [28] Danijar Hafner, Timothy P. Lillicrap, Mohammad Norouzi, and Jimmy Ba. Mastering atari with discrete world models. In 9th International Conference on Learning Representations. OpenReview.net, 2021. URL https://openreview.net/forum?id=0oabwyZb0u.
- [29] Danijar Hafner, Jurgis Pasukonis, Jimmy Ba, and Timothy P. Lillicrap. Mastering diverse domains through world models. *CoRR*, abs/2301.04104, 2023. doi: 10.48550/ARXIV.2301.04104. URL https: //doi.org/10.48550/arXiv.2301.04104.
- [30] Marc Rigter, Minqi Jiang, and Ingmar Posner. Reward-free curricula for training robust world models. CoRR, abs/2306.09205, 2023. doi: 10.48550/ARXIV.2306.09205. URL https://doi.org/10.48550/ arXiv.2306.09205.

- [31] Pierre-Yves Oudeyer, Frdric Kaplan, and Verena V Hafner. Intrinsic motivation systems for autonomous mental development. *IEEE transactions on evolutionary computation*, 11(2):265–286, 2007.
- [32] Tambet Matiisen, Avital Oliver, Taco Cohen, and John Schulman. Teacher-student curriculum learning. volume 31, pages 3732–3740, 2020. doi: 10.1109/TNNLS.2019.2934906. URL https://doi.org/10. 1109/TNNLS.2019.2934906.
- [33] Rui Wang, Joel Lehman, Jeff Clune, and Kenneth O. Stanley. Paired Open-Ended Trailblazer (POET): Endlessly generating increasingly complex and diverse learning environments and their solutions. *CoRR*, abs/1901.01753, 2019. URL http://arxiv.org/abs/1901.01753.
- [34] Georgios Tzannetos, Parameswaran Kamalaruban, and Adish Singla. Proximal curriculum with task correlations for deep reinforcement learning. In Kate Larson, editor, *Proceedings of the Thirty-Third International Joint Conference on Artificial Intelligence, IJCAI-24*, pages 5027–5036. International Joint Conferences on Artificial Intelligence Organization, 8 2024. doi: 10.24963/ijcai.2024/556. URL https: //doi.org/10.24963/ijcai.2024/556.
- [35] Garud N Iyengar. Robust dynamic programming. *Mathematics of Operations Research*, 30(2):257–280, 2005.
- [36] Laurent El Ghaoui and Arnab Nilim. Robust solutions to markov decision problems with uncertain transition matrices. *Operations Research*, 53(5):780–798, 2005.
- [37] Huan Xu and Shie Mannor. Distributionally robust markov decision processes. In Advances in Neural Information Processing Systems, pages 2505-2513. Curran Associates, Inc., 2010. URL https://proceedings.neurips.cc/paper/2010/hash/ 19f3cd308f1455b3fa09a282e0d496f4-Abstract.html.
- [38] Wolfram Wiesemann, Daniel Kuhn, and Berç Rustem. Robust markov decision processes. *Mathematics of Operations Research*, 38(1):153–183, 2013.
- [39] Shiau Hong Lim, Huan Xu, and Shie Mannor. Reinforcement learning in robust markov decision processes. Advances in Neural Information Processing Systems, 26, 2013.
- [40] Vineet Goyal and Julien Grand-Clément. Robust markov decision processes: Beyond rectangularity. Math. Oper. Res., 48(1):203–226, 2023. doi: 10.1287/MOOR.2022.1259. URL https://doi.org/10.1287/ moor.2022.1259.
- [41] Hideaki Nakao, Ruiwei Jiang, and Siqian Shen. Distributionally robust partially observable markov decision process with moment-based ambiguity. SIAM J. Optim., 31(1):461–488, 2021. doi: 10.1137/19M1268410. URL https://doi.org/10.1137/19M1268410.
- [42] Qianli Shen, Yan Li, Haoming Jiang, Zhaoran Wang, and Tuo Zhao. Deep reinforcement learning with robust and smooth policy. In *Proceedings of the 37th International Conference on Machine Learning*, *ICML 2020, 13-18 July 2020, Virtual Event*, volume 119 of *Proceedings of Machine Learning Research*, pages 8707–8718. PMLR, 2020. URL http://proceedings.mlr.press/v119/shen20b.html.
- [43] Rui Yang, Chenjia Bai, Xiaoteng Ma, Zhaoran Wang, Chongjie Zhang, and Lei Han. RORL: robust offline reinforcement learning via conservative smoothing. In Advances in Neural Information Processing Systems 35: Annual Conference on Neural Information Processing Systems 2022, NeurIPS 2022, New Orleans, LA, USA, November 28 - December 9, 2022, 2022. URL http://papers.nips.cc/paper\_files/paper/ 2022/hash/96bbdd0ed2a9e7cd2fb7caf2fae15f3d-Abstract-Conference.html.
- [44] Nicole Bäuerle and Alexander Glauner. Distributionally robust markov decision processes and their connection to risk measures. *Math. Oper. Res.*, 47(3):1757–1780, 2022. doi: 10.1287/MOOR.2021.1187. URL https://doi.org/10.1287/moor.2021.1187.
- [45] Shengbo Wang, Nian Si, Jose H. Blanchet, and Zhengyuan Zhou. On the foundation of distributionally robust reinforcement learning. *CoRR*, abs/2311.09018, 2023. doi: 10.48550/ARXIV.2311.09018. URL https://doi.org/10.48550/arXiv.2311.09018.
- [46] Mohak Bhardwaj, Tengyang Xie, Byron Boots, Nan Jiang, and Ching-An Cheng. Adversarial model for offline reinforcement learning. In Advances in Neural Information Processing Systems, 2023. URL http://papers.nips.cc/paper\_files/paper/2023/hash/ 0429ececfb199efc93182990169e73bb-Abstract-Conference.html.

- [47] Chenlu Ye, Rui Yang, Quanquan Gu, and Tong Zhang. Corruption-robust offline reinforcement learning with general function approximation. In Advances in Neural Information Processing Systems, 2023. URL http://papers.nips.cc/paper\_files/paper/2023/hash/ 71b52a5b3fe2e9303433a174b60e160d-Abstract-Conference.html.
- [48] Tingxiang Fan, Pinxin Long, Wenxi Liu, and Jia Pan. Distributed multi-robot collision avoidance via deep reinforcement learning for navigation in complex scenarios. *The International Journal of Robotics Research*, 39(7):856–892, 2020.
- [49] Gregor Klancar, Andrej Zdesar, Saso Blazic, and Igor Skrjanc. Wheeled mobile robotics: from fundamentals towards autonomous systems. Butterworth-Heinemann, 2017.
- [50] Pinxin Long, Tingxiang Fan, Xinyi Liao, Wenxi Liu, Hao Zhang, and Jia Pan. Towards optimally decentralized multi-robot collision avoidance via deep reinforcement learning. In 2018 IEEE international conference on robotics and automation (ICRA), pages 6252–6259. IEEE, 2018.
- [51] Roni Stern, Nathan Sturtevant, Ariel Felner, Sven Koenig, Hang Ma, Thayne Walker, Jiaoyang Li, Dor Atzmon, Liron Cohen, TK Kumar, et al. Multi-agent pathfinding: Definitions, variants, and benchmarks. In Proceedings of the International Symposium on Combinatorial Search, volume 10, pages 151–158, 2019.
- [52] Peter R Wurman, Raffaello D'Andrea, and Mick Mountz. Coordinating hundreds of cooperative, autonomous vehicles in warehouses. AI magazine, 29(1):9–9, 2008.
- [53] Paolo Fiorini and Zvi Shiller. Motion planning in dynamic environments using velocity obstacles. *The international journal of robotics research*, 17(7):760–772, 1998.
- [54] Jur Van Den Berg, Stephen J Guy, Ming Lin, and Dinesh Manocha. Reciprocal n-body collision avoidance. In *Robotics Research: The 14th International Symposium ISRR*, pages 3–19. Springer, 2011.
- [55] Michael Everett, Yu Fan Chen, and Jonathan P How. Collision avoidance in pedestrian-rich environments with deep reinforcement learning. *IEEE Access*, 9:10357–10377, 2021.
- [56] Qingyang Tan, Tingxiang Fan, Jia Pan, and Dinesh Manocha. Deepmnavigate: Deep reinforced multi-robot navigation unifying local & global collision avoidance. In 2020 IEEE/RSJ International Conference on Intelligent Robots and Systems (IROS), pages 6952–6959. IEEE, 2020.
- [57] Ruihua Han, Shengduo Chen, Shuaijun Wang, Zeqing Zhang, Rui Gao, Qi Hao, and Jia Pan. Reinforcement learned distributed multi-robot navigation with reciprocal velocity obstacle shaped rewards. *IEEE Robotics* and Automation Letters, 7(3):5896–5903, 2022.
- [58] Jin-Soo Park, Xuesu Xiao, Garrett Warnell, Harel Yedidsion, and Peter Stone. Learning perceptual hallucination for multi-robot navigation in narrow hallways. In 2023 IEEE International Conference on Robotics and Automation (ICRA), pages 10033–10039. IEEE, 2023.
- [59] Rémy Portelas, Cédric Colas, Lilian Weng, Katja Hofmann, and Pierre-Yves Oudeyer. Automatic curriculum learning for deep RL: A short survey. In *Proceedings of the Twenty-Ninth International Joint Conference on Artificial Intelligence, IJCAI 2020*, pages 4819–4825. ijcai.org, 2020. doi: 10.24963/IJCAI. 2020/671. URL https://doi.org/10.24963/ijcai.2020/671.
- [60] Sanmit Narvekar, Bei Peng, Matteo Leonetti, Jivko Sinapov, Matthew E. Taylor, and Peter Stone. Curriculum learning for reinforcement learning domains: A framework and survey. J. Mach. Learn. Res., 21: 181:1–181:50, 2020. URL http://jmlr.org/papers/v21/20-212.html.
- [61] Lev Vygotsky et al. Interaction between learning and development. Linköpings universitet, 2011.
- [62] Samuel Garcin, James Doran, Shangmin Guo, Christopher G. Lucas, and Stefano V. Albrecht. Dred: Zero-shot transfer in reinforcement learning via data-regularised environment design. 2024. URL https://doi.org/10.48550/arXiv.2402.03479.

# Appendix

We structure the appendix as follows. Appendix A includes more details about JaxNav, and Appendix B describes the other environments we use. The hyperparameters we use and the hand-designed test sets can be seen in Appendices C and D, respectively. Appendix E discusses multi-robot navigation and automated curriculum learning in more detail.

We next provide more results, including more analysis on the UED score functions in Appendix F, additional general results in Appendix G and compute-time analysis in Appendix H. Finally, we thoroughly ablate SFL in Appendix I.

### **A** JaxNav Specification

The environment is designed as follows, with full parameters listed in Appendix C.

**Observations** The robot's observation at a given timestep t is  $\mathbf{o}_t = [\mathbf{l}_t, \mathbf{d}_t, \mathbf{v}_t]$  containing the current LiDAR range readings  $(\mathbf{l}_t)$ , the direction to the robot's goal  $(\mathbf{d}_t)$ , and the robot's current linear and angular velocities  $(\mathbf{v}_t)$ . The LiDAR range readings  $\mathbf{l}_t$  is a vector containing the 100 most recent LiDAR range readings from a 360° arc centred on the robot's forward axis, the LiDAR's max range  $D_{\text{lidar}}$  is set to 6 m. Given the robot's current position  $\mathbf{p}_t$  and the goal position  $\mathbf{g}$ , the robot's goal direction  $\mathbf{d}_t$  is defined as:

$$\mathbf{d}^{t} = \begin{cases} \operatorname{polar}\left(\mathbf{g} - \mathbf{p}_{t}\right) & \text{if } ||\mathbf{g} - \mathbf{p}_{t}|| \leq D_{\operatorname{lidar}} \\ \operatorname{polar}\left(\frac{\mathbf{g} - \mathbf{p}_{t}}{||\mathbf{g} - \mathbf{p}_{t}||} \cdot D_{\operatorname{lidar}}\right) & \text{otherwise} \end{cases},$$
(1)

where polar converts a Cartesian vector to its polar representation. All observation entries are normalised using their maximum possible values.

Actions The policy selects a two-dimensional continuous action  $\mathbf{a}_t = [v_t^x, w_t^z]$  representing a target linear  $(v_t^x)$  and angular velocity  $(w_t^z)$ . The possible linear and angular velocities are limited to a set range, with actions outside these ranges clipped to be within.

**Dynamics** The action  $\mathbf{a}^t$  is translated into movement in the x-y plane using a differential drive kinematics model [49] which includes limits on linear and angular acceleration.

**Rewards** Our reward function is inspired by Long et al. [50] and aims to avoid collisions while minimising the expected arrival time. Due to the difficulty of the task we include shaping terms which give a small dense reward at each timestep. The reward r received at timestep t is defined as the sum:  $r_t = r_t^g + r_t^c + R_{\text{time}}$ , where  $r_t^g$  rewards the robot for reaching the goal,  $r_t^c$  penalises collisions, and  $R_{\text{time}}$  is a small penalty at each timestep equal to -0.01. The goal reaching term  $r_t^g$  is defined as:

$$r_t^g = \begin{cases} R_{\text{goal}} & \text{if } ||\mathbf{p}^t - \mathbf{g}|| < D_{\text{goal}} \\ w_g(||\mathbf{p}^t - \mathbf{g}|| - ||\mathbf{p}^{t-1} - \mathbf{g}||) & \text{otherwise} \end{cases},$$
(2)

where  $R_{\text{goal}} = 4.0$ ,  $D_{\text{goal}} = 0.3$  and  $w_g = 0.25$ . This term rewards the agent for reaching the goal, and provides a small dense reward if the agent moves closer to the goal. Meanwhile, the collision penalty term  $r_c^t$  is defined:

$$r_c^t = \begin{cases} R_{\text{collision}} & \text{if collision} \\ R_{\text{close}} & \text{if } \min(\mathbf{l}_t^u) \le D_{\text{close}} \\ 0 & \text{otherwise} \end{cases}$$
(3)

where  $\mathbf{l}_t^u$  are the un-normalised LiDAR readings at timestep t,  $R_{\text{collision}} = -4$ ,  $R_{\text{close}} = -0.1$ , and  $D_{\text{close}} = 0.4$ m. This term avoids collisions and provides a small dense penalty when the agent is close to obstacles, this encourages safe behaviour.

**Multi-Agent Reward** In the multi-agent version of JaxNav, the reward for each agent *i* is defined as  $\lambda r_i + (1 - \lambda_i) \sum_{j=1}^{n} r_j$ , i.e., it shares its own reward, as well as the team reward. We use  $\lambda = 0.5$ .

# **B** Environment Description

Here we describe the other environments we use, with environment parameters listed in Tables 1 to 3.

Table 1: JaxNav Parameters		Table 2: Minigrid P	arameters
Parameter	Value	Parameter	Value
Num Agents	1 (4 for multi-agent)	Number of walls	60
Square agent width	0.5 m	Agent view size	5
Grid cell size	1.0 m		
Dynamics		Table 3: XLand-Minigr	id Parameters
Goal Radius, $D_{\text{goal}}$	0.3 m	Parameter	Value
Min linear velocity	0.0 m/s		value
Max linear velocity	1.0 m/s	Ruleset benchmark	high-3m
Max linear acceleration	$1.0 \text{ m/s}^2$	Environment ID	R4-13x13
Min angular velocity	-0.6 rad/s	Image observations	False
Max angular velocity	0.6 rad/s		
Max angular acceleration	$1.0 \text{ rad/s}^2$		
Timestep length	0.1 s		
Number of LiDAR beams	200		
LiDAR range resolution	0.05 m		
LiDAR max range, $D_{\text{lidar}}$	6 m		
LiDAR min range	0 m		
Map size	$11 \times 11 \text{ m}$		
Maximum wall fill %	60%		
Reward Signal			
Goal reaching reward, $R_{\text{goal}}$	4.0		
Distance change weight, $w_g$	0.25		
Collision penalty, $R_{\text{collision}}$	-4.0		
LiDAR threshold, $D_{\text{close}}$	0.4 m		
LiDAR penalty, $R_{\rm close}$	-0.1		
Timestep penalty, $R_{ ext{time}}$	-0.01		

### **B.1** Minigrid

Minigrid is a goal-oriented grid world where a triangle-like agent must navigate a 2D maze. As illustrated in Figure 1a, the agent only observes a small region in front of where it is facing and must explore the world to move to a goal location.

### **B.2** XLand-Minigrid

This domain combines an XLand-inspired system of extensible rules and goals with a Minigridinspired goal-oriented grid world to create a domain with a diverse distribution of tasks. Each task is specified by a ruleset, which combines rules for environment interactions with a goal, and [12] provide a database of presampled rulesets for use during training. Following [12], we use a 13x13 grid with 4 rooms and sample rulesets from their high diversity benchmark with 3 million unique tasks. As training involves sampling from a database of precomputed rulesets, ACCEL is not applicable. PLR and SFL select rulesets for each meta-RL step to maximise return on a held-out set of evaluation rulesets.

# **C** Hyperparameters

Table 4 contains the hyperparameters we use, with their selection process for each domain outlined below. We tuned PPO for DR for each domain and then used these same PPO parameters for all methods, tuning only UED-specific parameters.

Parameter	JaxNav Single-Agent	JaxNav Multi-Agent	Minigrid	XLand
	Single-Agent	Multi-Agenit		
PPO				
Number of Updates	2250	22850	4500	-
Number of Meta-Steps	-	-	-	298
# of PPO Updates per Meta-Step	-	-	-	128
$\gamma$	0.99			
$\lambda_{ ext{GAE}}$	0.95			
PPO number of steps	512		256	32
PPO epochs	4			1
PPO minibatches per epoch	4			16
PPO clip range	0.04			0.2
PPO # parallel environments	256			8192
Adam learning rate	2.4e-4			1e-3
Anneal LR	yes			
Adam $\epsilon$	1e-5			1e-8
PPO max gradient norm	0.5			
PPO value clipping	yes			
return normalisation	no			
value loss coefficient	0.5			
entropy coefficient	0.0			0.01
Fully-connected dimension size	512			[16, 256]
Hidden dimension size	512			1024
PLR				
Replay rate, p	0.5			0.95
Buffer size, K	1000		8000	40000
Scoring function	MaxMC			
Prioritisation	Тор К		Rank	Rank
Temperature, $\beta$	-		1.0	1.0
k –	32		-	-
staleness coefficient	0.3			
Duplicate check	no			
ACCEL				
Number of Edits	5		20	-
Buffer size, K	8000			-
Prioritisation	Rank			-
Temperature, $\beta$	1.0			-
SFL				
Batch Size N	5000		25000	40000
Rollout Length L	2000			5070
Update Period $T$	50	50	100	4
Buffer Size K	100	100	1000	8192
Sample Ratio $\rho$	1.0	1.0	0.5	1.0

Table 4: Learning Hyperparameters.

### C.1 JaxNav

For PPO, we conducted an extensive sweep on the JaxNav environment ensuring robust DR performance. We only tuned hyperparameters for single-agent JaxNav, and used the best hyperparameters for multi-agent JaxNav. JaxNav hyperparameter searches were done over 3 seeds.

For PLR, we performed a grid search, over replay probabilities  $\{0.5, 0.8\}$ , buffer capacity  $\{1000, 4000, 8000\}$ , prioritisation  $\{\text{rank}, \text{topk}\}$ , temperature  $\{0.3, 1.0\}$ , and k  $\{1, 32, 128\}$ . For ACCEL, we searched over the same set and additionally included the number of edits, where we considered values of  $\{5, 20, 50\}$ .

For SFL, we performed line searches over N of  $\{500, 5000, 25000\}$ , L  $\{1000, 2000, 4000\}$ , K of  $\{100, 1000, 5000\}$ , T of  $\{10, 50, 500, 1000, 2000\}$  and  $\rho$  of  $\{0.25, 0.5, 0.75, 1.0\}$ .

Since this is a line search and not a grid search, the total number of tuning runs (and total compute) is less than for PLR and ACCEL (60 runs for SFL vs 90 for PLR and 270 for ACCEL).

# C.2 Minigrid

For Minigrid, our JaxNav PPO parameters performed similarly to those given in the JaxUED implementation but allowed us to use 256 environment rollouts in parallel during training compared to JaxUED's 32. For the UED-specific parameters we used the same sweep settings as for JaxNav, again conducting the search over 3 seeds.

### C.3 XLand-Minigrid

For PPO, we used the default parameters provided by [12] and the search for UED parameters was conducted over 1 seed. For PLR, we conducted a grid search over replay probabilities  $\{0.5, 0.95\}$ , buffer capacity  $\{20000, 40000\}$ , prioritisation  $\{\text{rank}, \text{topk}\}$ , temperature  $\{0.3, 1.0\}$ , score function  $\{\text{MaxMC}, \text{PVL}\}$ . For SFL, initial experiments illustrated that, due to the number of environment rollouts used to fill the buffer, it was slower than PLR and DR. To use a similar compute budget as PLR, we conducted the sweep over only 70B timesteps. For SFL, we performed a grid search over N of  $\{40000, 30000\}$ , L  $\{5070, 7650\}$ , K of  $\{8192\}$ , T of  $\{1, 2, 3, 4\}$  and  $\rho$  of  $\{0.75, 1.0\}$ .

# D Hand Designed Test Sets

The hand-designed levels used for evaluating policy performance throughout training are illustrated in Figures 9 and 10. The set used for multi-agent policies also includes the first 3 maps in Figure 9. Minigrid's levels are shown in Figure 11 and are the same as those used by JaxUED.



Figure 9: Hand-Designed Test Set for Single Agent JaxNav Policies.

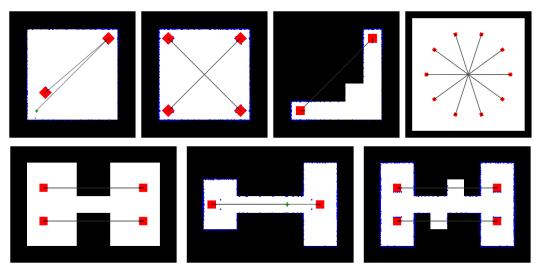


Figure 10: Hand-Designed Test Set for Multi Agent JaxNav Policies.




Figure 11: Hand-designed Minigrid Levels [3, 22, 23].

# E Additional Background Related Work

### E.1 Literature Review of Multi-Robot Navigation

Multi-robot path planning presents unique challenges due to the need for coordination among robots to avoid deadlocks in dynamic environments. Traditional methods often discretise the environment, turning the problem into a multi-agent pathfinding task managed by a central planner [51, 52]. While effective at scale, these approaches rely heavily on communication infrastructure, making them impractical in scenarios with unreliable connectivity or third-party obstacles. In contrast, our method leverages decentralised learning approaches without relying on centralised communication, making it more robust in partially observable and communication-limited settings.

Decentralised approaches like velocity obstacles [53] and ORCA [54] offer a solution by mapping environmental constraints into the robot's velocity space. However, these methods are susceptible to measurement errors and often exhibit short-sighted behavior, limiting their real-world applicability [17]. Our method, by comparison, incorporates a broader evaluation framework that assesses performance in adversarial and challenging environments, ensuring robustness beyond simple dynamic obstacle avoidance.

Recent advancements leverage machine learning to overcome these limitations. CADRL [55] uses RL to address short-sightedness, but its state-based representation limits its adaptability. Our approach, instead, employs lidar-based observations to model a more realistic and complex navigation task, which allows for better generalisation to real-world scenarios.

More sophisticated RL-based approaches, such as those by Long et al. [50] and Tan et al. [56], demonstrate improved performance in open spaces but struggle in constrained settings. Our method specifically addresses this by focusing on environments that are solved intermittently, thereby enhancing the agent's ability to learn in varied and complex settings.

Hybrid methods, combining RL with conventional planning [48], show promise but do not fully address these challenges. In contrast, our method integrates an adaptive curriculum that dynamically adjusts based on the agent's performance, leading to sustained learning improvements even in diverse and adversarial environments.

The design of reward functions is critical in RL-based navigation. Enhancements using velocity obstacles [17, 57] improve performance but still face challenges in real-world transferability. Techniques like perceptual hallucination [58] further enhance robustness by reducing multi-robot planning to static obstacle avoidance, though they typically consider simple scenarios and do not account for dynamic third-party obstacles. Our method, however, introduces a novel evaluation protocol that rigorously tests the robustness of learned policies in a variety of adversarially generated environments, ensuring better real-world applicability.

### E.2 Background on Automated Curriculum Learning

Automated Curriculum Learning (ACL) is a subfield of RL where agents are presented with increasingly challenging tasks that are adapted to the agent's current progress [59, 60]. One common idea idea is to train the agent on tasks that are neither too easy nor too hard, such that it achieves maximum learning potential [1, 61]. Autocurricula methods have various aims, such as improving learning speed on a set of target environments [62] or increasing robustness to unknown environment configurations [3, 4]. Unsupervised environment design (UED) focuses on the latter. One commonality between autocurricula methods is that the environment generator controls aspects of the environment, such as the transition dynamics, state and observation spaces, goals, and so on [1, 3]. Each of these environment configurations is commonly referred to as a *level* [3].

Methods also differ in how they generate these environment configurations. One class of methods uses generative models, such as Gaussian Mixture Models (GMMs) [2]. While this approach generally makes the problem theoretically tractable, GMMs are limited to continuous-valued parameter settings. More recently, other generative models, such as Variational Autoencoders, have been used [62]. However, these models often require data to train, which may be unavailable or bias the learning process. Other methods use an RL-based level generator, where the generator's objective is based on how the agent performs on the generated level [3]. This approach has been surpassed by the more recent technique of randomly generating and curating levels [4, 5, 9].

# F Extended analysis of UED Score Functions

An extension of Section 4.2, Figure 12 illustrates the correlation between mean reward and the two most popular regret scores, MaxMC and PVL. These graphs illustrate that the trends seen for success rate also hold for episodic reward, this is expected for our environment as the two are strongly correlated. In Figure 13 we conduct the same analysis for the L1 Loss Score [9], defined as:

L1 Loss 
$$\doteq \frac{1}{T} \sum_{t=0}^{T} \left| \sum_{k=t}^{T} (\gamma \lambda)^{k-t} \delta_k \right|.$$

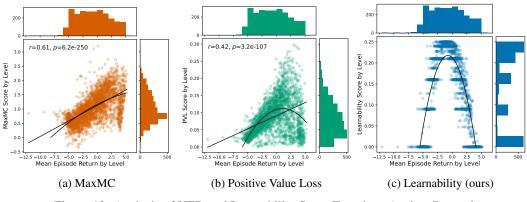


Figure 12: Analysis of UED and Learnability Score Functions Against Reward

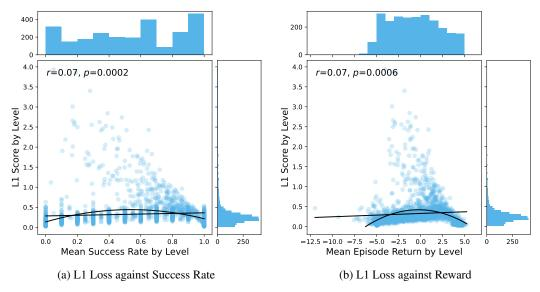


Figure 13: Analysis of L1 Loss score function

# **G** Additional Results

Figure 14 shows each method's overall solve rate on the set of 10000 sampled solvable levels on a log scale. We find that while all methods solve the vast majority of levels, SFL slightly outperforms all the baseline methods. Figure 15 reports the pairwise comparisons of each base against SFL for Minigrid. While, again, most methods solve most levels, SFL has a slight advantage.

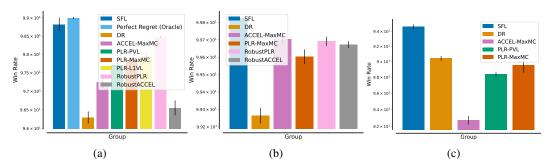


Figure 14: Overall solve rate on 10000 sampled levels on (a) Single-agent JaxNav (b) Minigrid and (c) Multi-agent JaxNav.

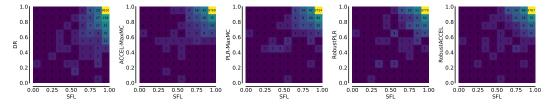


Figure 15: Minigrid results. For each figure, cell (x, y) indicates how many environments have method X solving them x% of the time and method Y solving them y of the time. In each plot we compare a different baseline to our learnability measure.

### G.1 Episodic Return Plots

Figure 16 shows episodic return and success rate plots for single-agent JaxNav and Minigrid. We find that the episodic return is very strongly correlated with the success rate, which is why we primarily show the latter in the main text.

### G.2 Easy Level Analysis

To assess performance on easy levels we have run our evaluation procedure over 10,000 uniformly sampled levels with fewer obstacles than usual. For JaxNav, we used a maximum fill % of  $\leq 30\%$ , half of the standard 60%. Meanwhile, for Minigrid, we use a maximum number of 30 walls instead of 60. These levels, therefore, are generally easier than the levels we evaluated on in the main paper. Results are reported in Figure 17

On JaxNav, SFL still demonstrates a significant performance increase while on Minigrid all methods are very similar (with the robust methods performing slightly better for low values of  $\alpha$ ). Due to the challenging dynamics of JaxNav, even levels with a small number of obstacles can present difficult control and navigation problems meaning ACL methods (such as SFL) still lead to a performance differential over DR. Meanwhile, in Minigrid, due to its deterministic dynamics, difficulty is heavily linked to the obstacle count as this allows for more complex mazes. As such, DR is competitive to ACL methods in settings with fewer obstacles.

### G.3 Analysing the Learnability of Levels

Table 5 shows the mean and median of learnability and success rate for a variety of methods. We find that **the average learnability of levels in the PLR/ACCEL buffers is very low**. While not shown

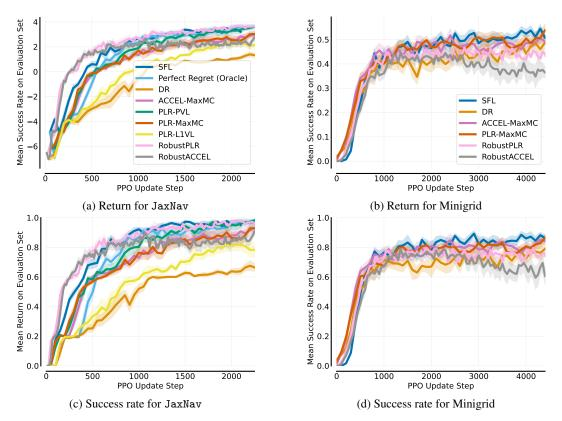


Figure 16: Episodic return (top) and success rate (bottom) plots for Jaxnav (left) and Minigrid (right).

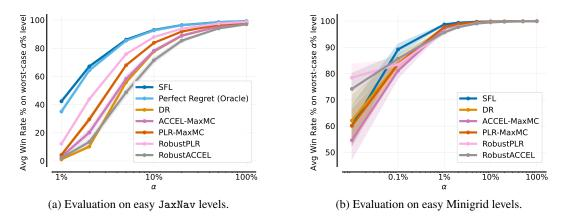


Figure 17: CVaR evaluation on easy levels for single-agent JaxNav and Minigrid.

here, this is also true when selecting only the levels with the top 50 PVL/MaxMC scores. We also find no statistically significant correlation between the learnability of these levels and the PVL/MaxMC scores. We further note that most of the levels in UED buffers can already be solved by the agent.

By contrast, the levels that SFL selects have a high learnability (note that 0.25 is the maximum learnability value), and a solve rate around 50%. This shows that SFL indeed selects levels with high learnability.

Table 5: The learnability and success rates for levels within the PLR/ACCEL/SFL buffers averaged over training. At each evaluation step, the average and median values for the entire buffer are calculated and then averaged over training. The mean and standard deviation across three different seeds are reported.

Method	Learnability (Mean)	Learnability (Median)	Success (Mean)	Success (Median)
PLR(PVL)	0.01 (0.00)	0.00 (0.00)	0.85 (0.04)	0.96 (0.05)
PLR(MaxMC)	0.02 (0.00)	0.00 (0.00)	0.84 (0.03)	0.98 (0.01)
ACCEL(MaxMC)	0.01 (0.00)	0.00 (0.00)	0.97 (0.01)	1.00 (0.01)
ACCEL(PVL)	0.01 (0.00)	0.00 (0.00)	0.94 (0.04)	0.95 (0.05)
SFL (All Sampled)	0.01 (0.00)	0.00 (0.00)	0.69 (0.01)	0.99 (0.02)
SFL (Selected)	0.22 (0.01)	0.22 (0.01)	0.59 (0.02)	0.61 (0.03)

### **G.4** Environment Metrics

For single-agent JaxNav, we plot the shortest path length, number of walls and the solvability of levels in the PLR/SFL buffers in Figure 18. We find that SFL has marginally longer shortest paths and marginally fewer walls. The SFL levels are also considerably more solvable.

Aside from solvability, there is not a large difference in these metrics between PLR and SFL, despite SFL significantly outperforming PLR. Qualitatively, we find that in JaxNav, levels with high learnability tend to involve a lot of turning and intricate obstacle avoidance (as opposed to long paths). As such, the number of walls and shortest path length do not fully capture a level's difficulty.

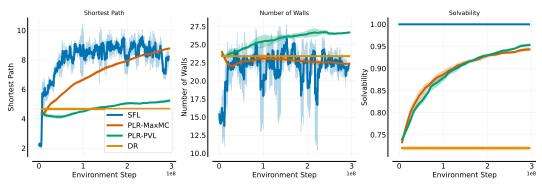


Figure 18: Environment Metrics for single-agent JaxNav for SFL, PLR and DR.

For XLand-Minigrid, we report the mean number of rules for the PLR/SFL buffer rulesets in Figure 19, which illustrates a significant difference in the rulesets seen by the different agents. SFL samples well below the mean value throughout training, whereas PLR starts on par with DR before tending easier as training progresses. This result, coupled with the performance difference, illustrates how SFL's learnability score allows it to find the frontier of learning, leading to more robust agents.

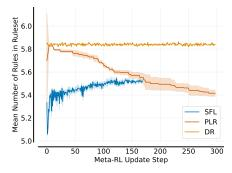


Figure 19: Environment Metrics for XLand-Minigrid.

# G.5 Level Plots

Here we plot some generated levels for single-agent JaxNav in Figure 20, multi-agent JaxNav in Figure 21 and Minigrid in Figure 22. Overall, ACCEL tends to have the most walls, since its mutation operator is able to add more walls over time. Despite this, the levels do not involve a large amount of complicated turning and maneuvering. The levels selected by SFL, on the other hand, tend to involve going around many corners, which is an important part of JaxNav. In multi-agent JaxNav, SFL occasionally generates levels where not all of the agents can reach their goals; however, these are still useful to learn on, as the other agents can complete their tasks.

For completeness, we include levels from XL and in Figure 23 but, unlike the other domains, it is difficult to assess a level's difficulty solely from a render.




Figure 20: Levels in single-agent JaxNav generated by each method.




Figure 21: Levels in multi-agent JaxNav generated by each method.





Figure 22: Levels in Minigrid generated by each method.



SFL

Figure 23: Levels in Xland-Minigrid generated by each method.

# H Timing Results and Speed Analysis

Tables 6 and 7 report compute time for all methods on single-agent JaxNav and Minigrid, respectively. Each individual seed was each run on 1 Nvidia L40s using a server which has 8 NVIDIA L40s', two AMD EPYC 9554 processors (128 cores in total) and 768GB of RAM. These times are without logging, and we find that with logging, SFL is around 6% slower than ACCEL on single-agent JaxNav. Therefore, for the results in Figure 17b, we use 6% fewer environment steps for SFL to ensure a fair comparison. For Minigrid, SFL is as fast or slightly faster than the other methods. As this is surprising (since SFL performs significantly more environment rollouts), we investigate this further. In Table 8, we compare the time it takes for a single iteration (including training and evaluation) in Minigrid on an L40s GPU.

We note that the SFL rollouts are fast for two reasons:

- 1. We aggressively parallelise them, running up to 25, 000 environments in parallel, which takes about the same time as running only hundreds in parallel.
- 2. We do not compute any gradients for these transitions.

The effect of this is that these additional rollouts take significantly less time than the actual training step. Furthermore, UED's training step is more complex than SFL's, since it must maintain a buffer of levels, compute the scores during training, and potentially update the buffer.

The multi-agent results were run on a variety of machines, including the aforementioned L40s system, a similar system featuring NVIDIA A40's and a workstation containing 2 RTX 4090's. On a 4090, a SFL run takes 1d 1h 13m 54s while ACCEL takes 18h 17m 26s.

All XLand-Minigrid experiments were run on 1 Nvidia L40s, with the same server specification as mentioned above. Table 9 reports the compute time for all methods; these times are with logging where each method logs the same data. Note that SFL was compute-time matched to PLR for this environment.

Table 6: Mean and standard deviation of	time
taken for single-agent JaxNav over 3 see	eds.

Method	Compute Time
DR	0:41:33 (0:00:27)
RobustACCEL	1:37:59 (0:00:30)
RobustPLR	1:23:48 (0:00:26)
ACCEL	0:42:09 (0:00:18)
PLR	0:41:48 (0:00:25)
SFL	0:45:45 (0:00:00)

Table 7: Mean and standard deviation	of time
taken for Minigrid over 3 seeds.	

Method	Compute Time
DR	0:28:11 (0:00:00)
RobustPLR	0:39:17 (0:00:04)
RobustACCEL	0:33:39 (0:00:04)
PLR	0:29:19 (0:00:00)
ACCEL	0:29:28 (0:00:00)
SFL	0:28:32 (0:00:00)

minigrie	d iteration	e	
		PLR	SFL
Trai	n Step	37.5s	35s
Get	Learnable Levels	0	2.2s
Eval	Step	0.7s	0.7s
Tota	ıl	38.2s	37.9s

Table 8: PLR and SFL timings for a single

Table 9: Mean and standard deviation of time taken for XLand-Minigrid over 5 seeds.

Method	Compute Time
DR	4:43:06 (0:00:20)
PLR	4:51:47 (0:00:32)
SFL	4:51:16 (0:00:20)

# I Ablations

This section of our appendix focuses on running ablations for SFL, investigating the effect of hyperparameters in Appendix I.1, using learnability as a score function in UED in Appendix I.2, and other definitions of learnability in Appendix I.3

### I.1 SFL Hyperparameters

In this section we investigate the effects of SFL's hyperparameters. For computational reasons, we run these ablation experiments over three seeds; furthermore, we consider only JaxNav's single agent setting. Our results, for single-agent JaxNav and Minigrid, respectively, are shown in Figures 24 and 25, with the effects of the hyperparameters as follows:

- Number of Sampled Levels N Sampling more levels results in improved performance, but increases computation time.
- **Rollout Length** L For JaxNav, there is a small reduction in performance by using a rollout length of 1000, but no gain from using 4000 compared to 2000. In Minigrid, all values perform roughly the same, possibly due to the shorter episodes.
- **Buffer Size** K In JaxNav, a smaller buffer outperforms larger ones, whereas in Minigrid, there is no significant difference between K = 100 and K = 1000. This could relate to how easy the environment is (corresponding to how long it takes to learn a particular level). As JaxNav is harder than Minigrid (as it also involves low-level continuous control obstacle avoidance in addition to maze solving), it may be that training on each level more times is beneficial.
- **Buffer Update Period** T Increasing the time between updating the set of training levels reduces performance. However, sampling more often increases the computational load of the additional SFL rollouts.
- **Sampled Ratio**  $\rho$  In JaxNav, a higher sampling ratio seems preferable, similarly to the "robust" version of PLR [4]. In Minigrid, however, using  $\rho = 0.5$  performs slightly better than  $\rho = 1$ .
- Sampling in decreasing order of learnability For JaxNav, we trialled selecting levels in decreasing order of learnability rather than randomly among the top K. This performs better, and has roughly the same effect as reducing the buffer size. This makes sense, as by reducing the buffer size or selecting in decreasing order, we are restricting the range of levels that can be chosen to only the highest-learnability ones.




Figure 24: Analysing the effect of hyperparameters on single-agent JaxNav. Hyperparameters not mentioned in each plot use the default configuration's values: N = 5000, T = 50,  $\rho = 0.5$ , K = 1000, L = 2000.

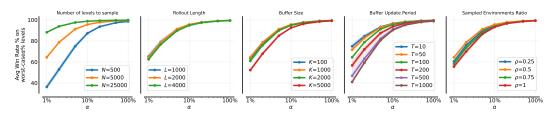



Figure 25: Analysing the effect of hyperparameters on Minigrid. Hyperparameters not mentioned in each plot use the default configuration's values: N = 5000, T = 100,  $\rho = 0.5$ , K = 1000, L = 2000.

### I.2 UED with learnability as a score function

We now apply our learnability metric as a score function for UED. In particular, when performing our DR rollouts, we compute the learnability as in Section 4.3 and use that as the score function. Figure 26 shows these results; Learnability improves performance compared to MaxMC, supporting our claim that the score function is the primary limitation of current UED methods.



(a) PVL as SFL's score (b) Learnability as UED's (c) PVL as SFL's score (d) Learnability as UED's function in JaxNav. score function in JaxNav. function in Minigrid. score function in Minigrid.

Figure 26: Comparing SFL as a score function for UED and vice-versa (for single-agent JaxNav and Minigrid). In Figures (a, c), the large buffer is of size 1000 while the small is of size 100. We find that **SFL with learnability outperforms all other combinations.** 

### I.3 Different Definitions of Learnability

In this section, we investigate alternative definitions of learnability. All of the following functions have a learnability value of 0 for a success rate of 0.0 and 1.0, but differ in how scores are assigned to intermediate success rates p. We aim to assess whether our learnability score's main contribution is, in fact, just excluding unsolvable and perfected levels; our analysis indicates that this is not the case.

First, on JaxNav, we investigate the case where the peak learnability is not at p = 0.5, but at other values. To do this, we represent the learnability function as a piecewise quadratic, see Figure 27a for an illustration. During this test, the peak learnability value remained at 0.25 but we varied the success rate at which the peak occurs. The results are in Figure 27b, and we find that a peak of 0.6 performs the best, and that performance slightly degrades as the peak moves towards higher success rates. In particular, performance is poor when the peak is at p = 0.99.

In Figures 27c and 27d, we consider other definitions of learnability on JaxNav and XLand. We keep the restriction that learnability equals zero when p = 0 or p = 1. The first is *Uniform*, where all levels with success rates 0 are assigned an equal score.*Linear*(0) has learnability linearly increasing from 1.0 to 0.0, and*Linear*(1) has learnability linearly increasing from 0.0 to 1.0.

We find that *Linear*(0) (which is an approximation of true regret) performs similarly to the default definition of learnability on JaxNav but struggles on XLand. Meanwhile, Uniform sampling performs worse than our approach but still outperforms all UED methods on JaxNav and XLand (albeit by a smaller margin than SFL). Finally, *Linear*(1) performs significantly worse on JaxNav but is the closest to SFL's performance on XLand. These results indicate that our chosen definition of the learnability score function is more robust than these alternatives across different domains.

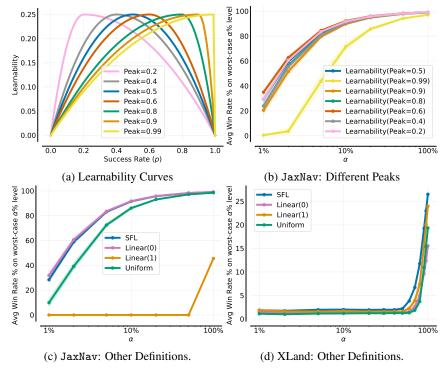


Figure 27: Other learnability definitions.

# **NeurIPS Paper Checklist**

# 1. Claims

Question: Do the main claims made in the abstract and introduction accurately reflect the paper's contributions and scope?

Answer: [Yes]

Justification: The contributions we list in the introduction are in our paper's analysis and experimental section.

### 2. Limitations

Question: Does the paper discuss the limitations of the work performed by the authors? Answer: [Yes]

tilswei. [105]

Justification: We discuss the limitations of our work in Section 9

### 3. Theory Assumptions and Proofs

Question: For each theoretical result, does the paper provide the full set of assumptions and a complete (and correct) proof?

Answer: [NA]

Justification: The paper contains no theoretical results.

### 4. Experimental Result Reproducibility

Question: Does the paper fully disclose all the information needed to reproduce the main experimental results of the paper to the extent that it affects the main claims and/or conclusions of the paper (regardless of whether the code and data are provided or not)?

Answer: [Yes]

Justification: Our introduced domain is fully detailed in Section 3 while all hyperparmeters used are provided in the Appendix.

### 5. Open access to data and code

Question: Does the paper provide open access to the data and code, with sufficient instructions to faithfully reproduce the main experimental results, as described in supplemental material?

Answer: [Yes]

Justification: Several of the results use already open-sourced codebases and the remainder of the code will be released on GitHub shortly after this submission.

### 6. Experimental Setting/Details

Question: Does the paper specify all the training and test details (e.g., data splits, hyperparameters, how they were chosen, type of optimizer, etc.) necessary to understand the results?

Answer: [Yes]

Justification: This information where not stated in the experiments section is included in the Appendix.

### 7. Experiment Statistical Significance

Question: Does the paper report error bars suitably and correctly defined or other appropriate information about the statistical significance of the experiments?

Answer: [Yes]

Justification: All results are run over multiple seeds with error bars reported.

### 8. Experiments Compute Resources

Question: For each experiment, does the paper provide sufficient information on the computer resources (type of compute workers, memory, time of execution) needed to reproduce the experiments?

Answer: [Yes]

Justification: We include a comparison of compute time for the single-agent JaxNav, and list the rough resources used for the multi-agent experiments in Appendix G.

9. Code Of Ethics

Question: Does the research conducted in the paper conform, in every respect, with the NeurIPS Code of Ethics https://neurips.cc/public/EthicsGuidelines?

Answer: [Yes]

Justification: We have ensured that our research conforms to the code of ethics.

### 10. Broader Impacts

Question: Does the paper discuss both potential positive societal impacts and negative societal impacts of the work performed?

Answer: [NA]

Justification: There are no societal impacts of this work as references foundational research and the real world application is it is tied to (robotic navigation) is not linked to societal harm.

### 11. Safeguards

Question: Does the paper describe safeguards that have been put in place for responsible release of data or models that have a high risk for misuse (e.g., pretrained language models, image generators, or scraped datasets)?

Answer: [NA]

Justification: Our paper does not pose such a risk.

### 12. Licenses for existing assets

Question: Are the creators or original owners of assets (e.g., code, data, models), used in the paper, properly credited and are the license and terms of use explicitly mentioned and properly respected?

Answer: [Yes]

Justification: We cite all external sources of assets and their licenses permit our use case.

### 13. New Assets

Question: Are new assets introduced in the paper well documented and is the documentation provided alongside the assets?

Answer: [Yes]

Justification: Our released code constitutes a new assets and will be well documented on GitHub to complement the documentation provided by this paper.

### 14. Crowdsourcing and Research with Human Subjects

Question: For crowdsourcing experiments and research with human subjects, does the paper include the full text of instructions given to participants and screenshots, if applicable, as well as details about compensation (if any)?

Answer: [NA]

Justification: This paper did not invovle crowdsourcing or research with human subjects.

# 15. Institutional Review Board (IRB) Approvals or Equivalent for Research with Human Subjects

Question: Does the paper describe potential risks incurred by study participants, whether such risks were disclosed to the subjects, and whether Institutional Review Board (IRB) approvals (or an equivalent approval/review based on the requirements of your country or institution) were obtained?

Answer: [NA]

Justification: This paper did not invovle crowdsourcing or research with human subjects.