# Compact Language Models via Pruning and Knowledge Distillation

Saurav Muralidharan\* Sharath Turuvekere Sreenivas\* Raviraj Joshi Marcin Chochowski Mostofa Patwary Mohammad Shoeybi Bryan Catanzaro Jan Kautz Pavlo Molchanov NVIDIA

{sauravm,sharatht,ravirajj,mchochowski,mpatwary,mshoeybi, bcatanzaro,jkautz,pmolchanov}@nvidia.com

# **Abstract**

Large language models (LLMs) targeting different deployment scales and sizes are currently produced by training each variant from scratch; this is extremely compute-intensive. In this paper, we investigate if pruning an existing LLM and then re-training it with a fraction (<3%) of the original training data can be a suitable alternative to repeated, full retraining. To this end, we develop a set of practical and effective compression best practices for LLMs that combine depth, width, attention and MLP pruning with knowledge distillation-based retraining; we arrive at these best practices through a detailed empirical exploration of pruning strategies for each axis, methods to combine axes, distillation strategies, and search techniques for arriving at optimal compressed architectures. We use this guide to compress the Nemotron-4 family of LLMs by a factor of  $2-4\times$ , and compare their performance to similarly-sized models on a variety of language modeling tasks. Deriving 8B and 4B models from an already pretrained 15B model using our approach requires up to  $40 \times$  fewer training tokens per model compared to training from scratch; this results in compute cost savings of 1.8× for training the full model family (15B, 8B, and 4B). MINITRON models exhibit up to a 16% improvement in MMLU scores compared to training from scratch, perform comparably to other community models such as Mistral 7B, Gemma 7B and Llama-3 8B, and outperform state-of-the-art compression techniques from the literature. We have open-sourced MINITRON model weights on Huggingface <sup>2</sup>, with corresponding supplementary material including example code available on GitHub <sup>3</sup>.

# 1 Introduction

Large language models (LLMs) now dominate real-world natural language processing and have demonstrated excellent proficiency in understanding difficult contexts [7, 40, 52, 49, 48]. To aid users targeting different deployment sizes and scales, model providers often train an entire family of models from scratch, each with a different size (number of parameters). For instance, the LLaMa-2 model family [49] includes three different variants with 7, 13, and 70 bil-

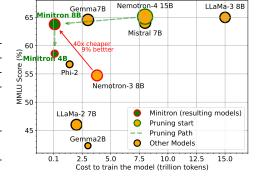


Figure 1: MINITRON results. Our approach greatly reduces training costs for *additional models*  $(40\times)$  while improving accuracy.

<sup>\*</sup>Equal contribution.

<sup>&</sup>lt;sup>2</sup>Minitron Collection on HuggingFace

<sup>3</sup>https://github.com/NVlabs/Minitron

DEP	MLP	ATT	EMB	Distillation Loss	LM Val Loss
<b>√</b>	<b>√</b>	<b>√</b>	<b>√</b>	$5.35 \to 0.38$	2.062
×	✓	✓	$\checkmark$	$\textbf{6.33} \rightarrow \textbf{0.37}$	2.049
×	✓	✓	×	$5.07 \to 0.42$	2.101
$\checkmark$	×	×	×	$8.35 \rightarrow 0.49$	2.155
Train	from scr	atch (rar	ndom init)	$12.27 \to 2.34$	3.953

Table 1: Demonstration of how various pruning strategies perform before and after lightweight retraining using  $\sim$ 1.8B tokens. We prune the Nemotron-4 15B model down to the size of Nemotron-3 8B and report the change in distillation loss (KL divergence [28] on logits) and the final LM validation loss with retraining. We see that width (attention, MLP, embedding) pruning outperforms depth, but only after retraining. The last row shows change in loss for the Nemotron-3 8B model.

lion parameters, while the Pythia family [6] offers a selection of eight models with sizes ranging from 80 million to 12 billion parameters. However, training multiple multi-billion parameter models from scratch is extremely time, data and resource-intensive. In this paper, we ask the following question: can we train one big model, and obtain smaller, more accurate (w.r.t. training from scratch) models from it through a combination of weight pruning and retraining, while only using a small fraction of the original training data? Achieving such a goal would make producing LLMs targeting different deployment scales significantly cheaper. Weight pruning is a powerful and well-known technique for reducing model size [51, 21]. In this paper, we focus on structured pruning, where blocks of nonzero elements are removed at once from model weights; examples of structured pruning techniques include neuron, attention head, convolutional filter, and depth pruning [32, 18, 53, 4, 34, 55, 26]. While the literature is rich with numerous papers on structured pruning, to an end-user, it's not always clear which technique to use, when, and how to combine them to consistently obtain good pruned models. Pruning is also often accompanied by some amount of retraining for accuracy recovery [51]; this phase is extremely expensive in modern LLMs, often requiring access to large amounts of curated data. To the best of our knowledge, no existing work on structured pruning explores data-efficient retraining techniques such as distillation to minimize retraining cost.

In this paper, we perform a thorough empirical exploration of structured pruning and retraining across multiple axes: neurons in feed-forward layers, heads in multi-head attention layers, embedding channels, and model depth. Through our experiments, we gain valuable non-trivial insights on the metrics and hyper-parameters to use for each axis and how to effectively combine axes for higher compression rates. For instance, we discover that pruning neurons and heads alone is initially superior to pruning neurons, heads and embedding channels; however, after a few steps of retraining, this order flips. Similarly, we discover that width pruning works better than depth, but only after some retraining (see Table 1 for a concrete example). We also investigate in detail how a pruned model can be efficiently retrained for optimal performance using minimal additional data. Based on our findings, we develop a practical list of **LLM compression and retraining best practices**. Finally, we apply our findings to prune the Nemotron-4 15B model [43] and produce a family of smaller models, named MINITRON, that compare favorably to similarly-sized models. MINITRON 8B achieves better accuracy than Nemotron-3 8B [39] (using 40× fewer training tokens) and LLaMa-2 7B [49], and comparable accuracy to Mistral-7B [25], Gemma 7B [48] and Llama-3 8B; likewise, MINITRON 4B outperforms the similarly-sized Gemma2 model and compares favorably to the Phi-2 model.

This paper makes the following key contributions:

- 1. Provides the first thorough empirical exploration of structured pruning and retraining in LLMs across multiple axes. It offers valuable insights on metrics and hyper-parameter settings for pruning, order of pruning, effects of combining different axes, and retraining techniques focusing on data efficiency.
- 2. Presents a list of effective and practical *LLM compression and retraining best practices* grounded in extensive empirical evidence.
- 3. Introduces the MINITRON family of LLMs, which are obtained through direct pruning of the Nemotron-4 15B model. Deriving MINITRON models from Nemotron-4 15B requires up to 40× fewer training tokens compared to training from scratch, while still (1) comparing favorably to various popular community LLMs of similar size, and (2) outperforming state-of-the-art depth and width-pruned models from the literature.

# 2 Pruning Methodology

As shown in Figure 2, we start the pruning process by first computing the importance of each layer, neuron, head, and embedding dimension and then sorting these importance scores to compute a corresponding importance ranking. In this section, we detail how rankings are computed for each axis and then subsequently used to obtain a pruned model.

#### 2.1 Background and Notation

We begin with some formal definitions. Multi-Layer Perceptron (MLP) layers have two linear layers with a non-linear activation in between:  $\mathrm{MLP}(\mathbf{X}) = \delta \Big( \mathbf{X} \cdot \boldsymbol{W}_1^T \Big) \cdot \boldsymbol{W}_2$ ; here,  $\mathbf{X}$  denotes the input, and  $\boldsymbol{W}_1$  and  $\boldsymbol{W}_2$  are the two associated weight matrices in the MLP layer.  $\boldsymbol{W}_1, \boldsymbol{W}_2 \in \mathbb{R}^{d_{hidden} \times d_{model}}$ , where  $d_{model}$  and  $d_{hidden}$  are the embedding and MLP hidden dimensions, respectively.  $\delta(\cdot)$  refers to the non-linear activation function.

We define the Multi-Head Attention (MHA) operation for an input  $\mathbf{X}$  as follows:  $\mathrm{MHA}(\mathbf{X}) = \mathrm{Concat}(\mathrm{head}_1, ... \mathrm{head}_L) \cdot \boldsymbol{W}^O$ , and  $\mathrm{head}_i = \mathrm{Attn}(\mathbf{X}\boldsymbol{W}^{Q,i}, \mathbf{X}\boldsymbol{W}^{K,i}, \mathbf{X}\boldsymbol{W}^{V,i})$ ; here,  $\boldsymbol{W}^{Q,i}, \boldsymbol{W}^{K,i}, \boldsymbol{W}^{V,i} \in \mathbb{R}^{d_{head} \times d_{model}}$  and  $\boldsymbol{W}^O \in \mathbb{R}^{Ld_{head} \times d_{model}}$  where  $d_{head}$  is the size of a single attention head, and L is the total number of heads.

Finally, the Layer Normalization operation (LayerNorm) [5] on an input  $\mathbf{X}$  is defined as follows:  $LN(\mathbf{X}) = \frac{\mathbf{X} - \mu}{\sqrt{\sigma^2 + \epsilon}} \odot \gamma + \beta$ , where  $\mu$  and  $\sigma^2$  represent the mean and variance across the embedding dimensions,  $\epsilon$  is a small value for numerical stability, and  $\gamma$  and  $\beta$  are learnable parameters.

#### 2.2 Importance Analysis

Estimating the importance or sensitivity of individual neural network components such as neurons, attention heads, and layers is a well-studied area [9, 13, 41]. In the context of LLMs, recent work has highlighted the ineffectiveness of traditional metrics such as weight magnitude for estimating importance [33]; instead, recent work on structured pruning of LLMs has focused on metrics such as gradient/Taylor [33], cosine similarity [34], and perplexity on a calibration dataset [26].

Owing to their enormous size, computing gradient information on modern LLMs is prohibitively memory and compute-intensive, and one of our primary goals is to avoid this expensive step when trying to obtain importance information. In this paper, we propose a purely *activation-based* importance estimation strategy that simultaneously computes sensitivity information for all the axes we consider (depth, neuron, head, and embedding channel) using a small (1024 samples) calibration dataset and only *forward* propagation passes. We now describe how this strategy is implemented for each individual axis.

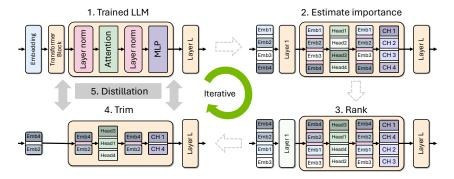


Figure 2: High-level overview of our proposed iterative pruning and distillation approach to train a family of smaller LLMs. On a pretrained LLM, we first evaluate importance of neurons, rank them, trim the least important neurons and distill the knowledge from the original LLM to the pruned model. The original model is replaced with the distilled model for the next iteration of compression.

Width: we compute the importance of each head, neuron and embedding channel by examining the activations produced by the MHA, MLP and LayerNorm layers, respectively. We use a small calibration dataset D for this purpose  $^4$ . Formally, we compute activation-based importance scores for heads, neurons, and embedding channels as:  $F_{\text{head}}^{(i)} = \sum_{\mathbf{B},\mathbf{S}} \| \operatorname{Attn}(\mathbf{X} \mathbf{W}^{Q,i}, \mathbf{X} \mathbf{W}^{K,i}, \mathbf{X} \mathbf{W}^{V,i}) \|_2$ ,  $F_{\text{neuron}}^{(i)} = \sum_{\mathbf{B},\mathbf{S}} \mathbf{X} \left(\mathbf{W}_1^i\right)^T$ , and  $F_{\text{emb}}^{(i)} = \sum_{\mathbf{B},\mathbf{S}} LN(\mathbf{X})_i$ . Here,  $\mathbf{W}_1^i$  refers to the  $i^{\text{th}}$  row of the weight matrix  $\mathbf{W}_1$ .  $\sum_{\mathbf{B},\mathbf{S}}$  refers to aggregation along the batch and sequence dimensions. We observe from our experiments that performing a simple summation here is not always optimal. To this end, we perform a detailed evaluation of various aggregation functions along each of these dimensions and their corresponding performance in Table 11. Specifically, for a sequence of scores  $\mathbf{S}$ , we try three functions: (1) mean(abs):  $\frac{1}{n}\sum_{i=1}^n |\mathbf{S}_i|$  (hereafter referred to as just mean), (2) L2 norm:  $\sqrt{\sum_{i=1}^n \mathbf{S}_i^2}$ , and (3) variance:  $\frac{1}{n}\sum_{i=1}^n (\mathbf{S}_i - \bar{\mathbf{S}})^2$ . Layer-wise scores are then summed up to obtain network-wide importance scores for each axis.

**Depth (Layers):** for depth pruning, we evaluate the importance of each layer using two metrics: (1) perplexity (PPL) [26] and (2) Block Importance (BI) [34]. For PPL-based ranking, we simply remove a single layer and compute its effect on perplexity of this pruned model; this serves as the "importance" or sensitivity of the layer [26]. BI [34] uses the cosine distance between the input and output of a layer to estimate layer sensitivity. The BI score of layer i is computed as:  $\mathrm{BI}_i = 1 - \mathbb{E}_{X,t} \frac{\mathbf{X}_{i,t}^T \mathbf{X}_{i+1,t}}{\|\mathbf{X}_{i,t}\|_2 \|\mathbf{X}_{i+1,t}\|_2}$ , where  $\mathbf{X}_i$  refers to the input to layer i, and  $\mathbf{X}_{i,t}$  denotes the  $t^{th}$  row of  $\mathbf{X}_i$ . The BI of all layers can be computed in a single forward pass, giving it a significant speed advantage over PPL-based importance. Additionally, following Gromov et al. [14], we can extend BI to estimate importance of several contiguous layers at the same time.

**Iterative Importance:** in this setting, we iteratively alternate between pruning and importance estimation for a given axis or combination of axes. Formally, given number of iterations T and source and target dimensions (layers, heads, etc.)  $d_s$  and  $d_t$ , respectively, we iteratively compute importance on  $d_s - i \cdot \left(\frac{d_s - d_t}{T}\right)$  dimensions and prune to  $d_s - (i+1) \cdot \left(\frac{d_s - d_t}{T}\right)$  dimensions;  $i \in [0, T-1]$ . We evaluate the effectiveness of iterative importance estimation in Table 12.

# 2.3 Obtaining a Pruned Model

Figure 2 provides an overview of how pruned models are obtained. For a given architecture configuration, we first rank the elements of each axis according to the computed importance and perform trimming (reshaping) of the corresponding weight matrices directly. For neuron and head pruning, we trim MLP and MHA layer weights, respectively. In the case of embedding channels, we trim the embedding dimension of the weight matrices in MLP, MHA, and LayerNorm layers.

When pruning attention heads, we add the *residual* info from the pruned heads back into the remaining heads, with the aim of preserving relevant knowledge from the pruned heads. This idea is an MHA analog of Layer Collapse [55] for depth pruning and provides a boost to model accuracy in our experiments. Formally, given L original attention heads  $head_1, head_2, ..., head_L$  being pruned to K heads, each new head will have the form (for the  $i^{th}$  head):  $head_i + (head_i - head_{2K-i+1})$  for  $i \in [K - (L - K), K]$ . In case of grouped query attention [3], we apply this strategy only to the query heads.

**Lightweight Neural Architecture Search:** Figure 3 provides an overview of our search strategy for finding optimal architecture configurations. Given a search space and parameter budget (left side of the figure), we enumerate all feasible architectures meeting the parameter budget. At this stage, while it's possible to further reduce the search space size using strategies such as genetic search and/or Bayesian optimization, we found that sticking to commonly used neuron, head and embedding dimensions, along with a reasonably narrow target parameter range (less than 1 billion) was sufficient to obtain tractable solution sets (less than 20 candidates). The feasible candidates then undergo **lightweight retraining** ( $\sim$ 1.8B tokens in this work). We show in Figure 9 that this retraining stage stabilizes relative rankings and helps us find a more accurate candidate to train further. We note that parameter-efficient fine-tuning techniques such as LoRA [23] can also be applied at this stage; we leave the exploration of such techniques to future work.

<sup>&</sup>lt;sup>4</sup>We provide additional details of the calibration dataset in Section 4.



Figure 3: Overview of our neural architecture search algorithm. We perform a search on multiple axes: number of layers, attention head count, MLP and embedding dimensions to arrive at a set of feasible architectures meeting the parameter budget. RT refers to retraining.

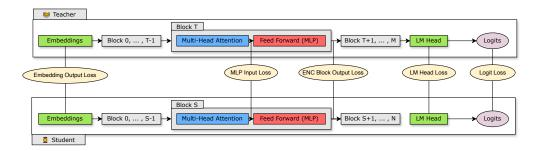


Figure 4: Overview of Distillation. A student model with N layers is distilled from a teacher model with M layers. The student learns by minimizing a combination of embedding output loss, logit loss and transformer encoder specific losses mapped across student block S and teacher block T.

# 3 Retraining

We use the term *retraining* to refer to the accuracy recovery process following pruning. In this paper, we explore two retraining strategies: (1) conventional training, leveraging ground truth labels, and (2) knowledge distillation using supervision from the unpruned model (teacher).

**Retraining with Knowledge Distillation:** Knowledge Distillation (KD) involves transfer of knowledge from a larger or more complex model called the teacher to a smaller/simpler model called the student [20]. The knowledge transfer is achieved by having the student model mimic the output and/or the intermediate states of the teacher model. In our case, the uncompressed and pruned models correspond to the teacher and student, respectively.

The output probability distribution of an LLM for a given token  $x_i$  is computed as:  $p(x_i, \tau) = \frac{\exp\left(\frac{x_i}{\tau}\right)}{\sum_{j=1}^{|V|} \exp\left(\frac{x_j}{\tau}\right)}$ , where  $\tau$  is the softmax temperature and |V| is the vocabulary size. Logit-based KD loss

across the sequence of all output tokens is represented as:  $L_{\text{logits}} = \frac{1}{l} \sum_{k=1}^{l} \text{Loss}(p_t^k(x,\tau), p_s^k(x,\tau));$  here,  $p_t^k(x,\tau)$  and  $p_s^k(x,\tau)$  represent the teacher and student probability distributions on the  $k^{th}$  token, respectively, and l represents the sequence length.

For distillation, we explore various loss functions, and several combinations of intermediate states and mappings across the Transformer model as the loss components, along with their respective trade-offs. This is illustrated in Figure 4. The intermediate state-based KD loss across a sequence of Transformer-specific hidden states is represented as:  $L_{is} = \frac{1}{l} \sum_{k \in H} \sum_{i=1}^{l} Loss_k(h_t^{ki}, h_s^{ki})$ , where  $h_t^{ki}$  and  $h_s^{ki}$  represent the  $k^{th}$  teacher and student hidden state for the  $i^{th}$  token, respectively, and l represents the sequence length; H is the set of chosen intermediate states. The mismatch in student and teacher hidden states is handled by learning a shared linear transformation during distillation to upscale the student hidden state to the teacher hidden state dimension. The hidden states used are always post LayerNorm. We report our experimental results for retraining in Section 4.3.

			Models						
	Benchmark	Metric	Llama-3	Llama-2	Mistral	Gemma	Nemotron-4	Nemotron-3	MINITRON
	# Parameters		8B	6.7B	7.3B	8.5B	15.6B	8.5B	8.3B
	# Non-Emb. Params		5.9B	6.4B	7B	7.7B	12.5B	6.4B	6.2B
	# Training Tokens		>15T	2T	8T	6T	8T	3.8T	94B
	winogrande (5)	acc	77.6	74	78.5	78	83.6	75.9	79.0
Knowledge,Logic	arc_challenge (25)	acc_norm	57.8	53	60.3	61	58.8	52.8	52.6
e,I	MMLU(5)	acc	65.3	46	64.1	64	66.6	54.7	63.8
gpa	hellaswag(10)	acc_norm	82.1	79	83.2	82	84.6	78.5	80.7
<u> </u>	gsm8k(5)	acc	50.3	14	37	50	48.5	24.0	51.3
Ž	truthfulqa(0)	mc2	43.9	39	42.6	45	40.7	36.5	42.6
-	XLSum en (20)(3)	rougeL	30.9	31	4.80	17	32	30.9	31.2
Codino	MBPP(0)	pass@1	42.4	20	38.8	39	38	27.04	35.2
Coding	humaneval (n=20)(0)	pass@1	28.1	12	28.7	32	35.4	20.7	31.6

Table 2: Performance of our pruned MINITRON 8B model compared to multiple baselines: the original Nemotron-4 15B, the previous generation Nemotron-3 8B, and multiple community models. MINITRON 8B uses 40× fewer tokens than Nemotron-3 8B. All evaluations run by us, except for entries marked with \*, which we report from the corresponding papers.

			1	Models				
	Benchmark	Metric	Phi-2	Gemma	Gemma2*	Qwen2*	MiniCPM*	MINITRON
# Parameters			2.7B	2.5B	2.6B	1.5B	2.7B	4.2B
# Non-Emb. Params			2.5B	2B	2B	1.3B	2.4B	2.6B
# Training Tokens			1.4T	3T	2T	7T	1.1T	94B
	winogrande (5)	acc	74	67	70.9	66.2	-	74.0
	arc_challenge (25)	acc_norm	61	48	55.4	43.9	-	50.9
	MMLU(5)	acc	57.5	42	51.3	56.5	53.5	58.6
Knowledge, Logic	hellaswag(10)	acc_norm	75.2	72	73.0	66.6	68.3	75.0
0.0	gsm8k(5)	acc	55	18	23.9	58.5	53.8	24.1
	truthfulqa(0)	mc2	44	33	-	45.9	-	42.9
	XLSum en (20)(3)	rougeL	1	11	-	-	-	29.5
	MBPP(0)	pass@1	47	29	29.6	37.4	_	28.2
Coding	humaneval (n=20)(0)	pass@1	50	24	17.7	31.1	-	23.3

Table 3: Performance of MINITRON 4B model compared to similarly-sized community models. All evaluations run by us, except for entries marked with \*, which we report from the corresponding papers. We only compare to base models without SFT and DPO, therefore Phi-3 is excluded.

The total loss L is computed as  $L = L_{\text{CLM}} + L_{logits} + \alpha \times L_{is}$ ; where  $L_{CLM}$  is the student cross-entropy loss against the ground truth labels, and  $\alpha$  is a weighting coefficient. As the magnitudes of  $L_{logits}$  and  $L_{is}$  differ significantly, we found that computing  $\alpha$  dynamically as  $\frac{L_{logits}}{L_{is}}$  achieves better results compared to using a constant.

# 4 Experiments and Results

We evaluate our pruning strategy on the Nemotron-4 family of models [43]; specifically, we compress the Nemotron-4 15B model with 15.6 billion parameters down to two target parameter ranges: (1) 8 billion, and (2) 4 billion. We use the NVIDIA Megatron-LM framework [47] to implement our pruning and distillation algorithms for compression and retraining.

**Data and Training Hyperparameters:** we use the Nemotron-4 curated 8 trillion token (8T) base pretraining dataset and the continued training dataset (CT) [42, 44, 43]. We use the 8T training blend for all our ablations and use a combination of both data blends to retrain our final models. Unless otherwise specified, we use 1.8 billion tokens (400 steps) for lightweight retraining. The calibration dataset D used for importance estimation consists of 1024 samples drawn randomly from the full dataset. We use the same optimizer settings and data split as [43] with cosine LR decay schedule from  $2^{-4}$  to  $4.5^{-7}$ .

**Downstream Tasks:** following Touvron et al. [49], we evaluate our models of similar size on a series of downstream tasks, including MMLU [19], HumanEval [8] for Python code generation, several question-answering datasets for common-sense reasoning: Arc-C [10], HellaSwag [56], TruthfulQA [29] and WinoGrande [45] and XL-Sum English [17] for summarization. We report the 5-shot performance on MMLU, 5-shot on Winogrande, 25-shot on ARC-Challenge, 10-shot

on HellaSwag, 0-shot on 20% of XL-Sum and average pass@1 scores for HumanEval and MBPP. For pass@1 scores we use a temperature of 0.2 and nucleus sampling [22] with top-p = 0.95. For instruction-tuned models, we use MT-Bench [57], Instruction-Following Eval (IFEval) [59], ChatRAG-Bench [30], and Berkeley Function Calling Leaderboard (BFCL) [54].

# 4.1 Main Pruning Results

We start by introducing the following list of **structured compression best practices**:

- 1. To train a family of LLMs, train the largest one and prune+distill iteratively to smaller LLMs.
- 2. Use (batch=L2, seq=mean) importance estimation for width axes and PPL/BI for depth.
- 3. Use single-shot importance estimation; iterative provides no benefit.
- 4. Prefer width pruning over depth for the model scales we consider ( $\leq 15$ B).
- 5. Retrain exclusively with distillation loss using KLD instead of conventional training.
- 6. Use (logit+intermediate state+embedding) distillation when depth is reduced significantly.
- 7. Use logit-only distillation when depth isn't reduced significantly.
- 8. Prune a model closest to the target size.
- 9. Perform lightweight retraining to stabilize the rankings of searched pruned candidates.
- 10. If the largest model is trained using a multi-phase training strategy, it is best to prune and retrain the model obtained from the final stage of training.

We arrive at this list through a detailed set of ablations and experiments, and each point is backed by empirical evidence, as we demonstrate in the rest of this section and the Appendix. We use this list to obtain our MINITRON pruned and retrained models, whose performance is shown in Tables 2 and 3. Here, we compare the performance of our pruned models to multiple baselines: (1) the original Nemotron-4 15B model, (2) the previous generation Nemotron-3 8B model, and (3) a set of similarly-sized community models, all trained from scratch with trillions of tokens. Evaluation is performed on the downstream tasks described earlier in this Section. In both tables, we list the number of full and non-embedding parameters, along with the number of training tokens used to arrive at the model.

We further compare the MINITRON models to state-of-the-art depth and width-pruned baselines in Table 4; namely, LLM-Pruner [33], SliceGPT [4], LaCo [55], ShortGPT [34], and Sheared LLaMa [53]. Table 10 (Appendix) lists the architecture details of the Nemotron and MINITRON models shown in Tables 2 and 3. In the following subsections, we will go into more detail on how we arrived at the MINITRON pruned models.

From Table 2, we notice that MINITRON 8B compares favorably to the latest community models of the same size. Specifically, we outperform Nemotron-3 8B and LLaMa-2 7B, and perform on par with Mistral 7B, Gemma 7B and LLaMa-3 8B, all while using significantly fewer training tokens. MINITRON 8B also significantly outperforms multiple depth-pruned models of larger size ( $\sim 10$ B parameters) (Table 4). From Table 3, we notice that our smaller model, MINITRON 4B, **retains model capabilities better** compared to small specialized models that score highly only on some tasks, outperforms the Gemma2 model and is significantly superior to multiple depth and/or width pruned models shown in Table 4.

**Instruction Tuning:** to better understand how MINITRON models perform after supervised fine-tuning (SFT), we perform SFT on MINITRON 4B using instruction-tuning data used for Nemotron-4 340B [38] to create MINITRON 4B-instruct, and evaluate it on various tasks, including instruction-following and roleplay (IFEval and MT-Bench), RAG QA (ChatRAG-Bench), and function calling (BFCL). The results for this experiment are shown in Tables 5 to 8. Tables 5 to 7 demonstrate that MINITRON 4B-instruct has strong instruction-following, roleplay and RAG capabilities, beating similarly sized models across all tasks. On function calling (Table 8), MINITRON 4B-instruct outperforms Gemma-2B-IT and even Llama-3-8B-instruct.

Best Practice #1: in summary, Tables 2 - 8 provide strong empirical evidence to support the claim that training one single big model, and obtaining smaller ones from it through pruning + retraining achieves higher accuracy and is extremely cost/compute-efficient when compared to training them from scratch. Further, our efficient retraining strategy also eliminates the need to curate trillions of tokens of data.

					Mode	els		
_	Benchmark	Metric	LLMPruner	SliceGPT	LaCo	ShortGPT	Sheared LLaMa	MINITRON
Billion	# Parameters # Non-Emb. Params		9.8B 9.5B	9.9B 9.5B	9.8B 9.5B	9.8B 9.5B	- -	8.3B 6.2B
<b>∞</b> ¯	MMLU(5) hellaswag(10)	acc acc_norm	25.2 67.8	37.1 55.7	45.9 64.4	54.7 66.6	-	63.8 80.7
- E	# Parameters # Non-Emb. Params		4.8B 4.5B	4.9B 4.6B	4.9B 4.6B	4.9B 4.6B	2.7B 2.5B	4.2B 2.6B
4 Billion	winogrande (5) arc_challenge (25) MMLU(5) hellaswag(10) gsm8k(5)	acc acc_norm acc acc_norm acc	23.33 56.46	28.92 50.27	26.45 55.69	43.96 53.02	64.2 41.2 26.4 70.8 23.96	74 50.9 58.6 75 24.1

Table 4: Performance of MINITRON models w.r.t recent state-of-the-art models obtained through depth/width pruning. Top and bottom halves show results for MINITRON 8B and 4B, respectively.

Model	Non- Emb. Params	Tokens	Total
MINITRON 4B-instruct	2.6B	90B	6.46
Phi-2	2.5B	1.4T	4.29
Qwen-1.5 Chat	1.2B	N/A	5.29
Gemma-2B-IT	2B	6T	5.19
StableLM 2 Chat	1.6B	2T	5.42
TinyLlama v1.0 Chat	1.1B	3T	3.46

Table 5: Evaluation results on MT-Bench.

Model	Prompt- level Acc. (strict)	Prompt- level Acc. (loose)	Instruction- level Acc. (loose)
MINITRON 4B- instruct	68.76	73.01	81.29
Gemma-2B-IT	-	28.70	40.50
Qwen2-1.5B- Instruct	29	-	-

Table 6: Evaluation results on IFEval.

Cost Savings for Training a Model Family: the FLOPs required per training step  $^5$  for the 15B, 8B, and 4B models in the Nemotron-4 model family are, respectively: 4.4e17, 2.5e17 and 1.2e17. With the assumption that each model in the family is trained with an equivalent token count, steps and batch size, we obtain the following FLOP count for training each model in the family from scratch:  $(4.4e17 + 2.5e17 + 1.2e17) \times$  steps. As noted from Tables 2 and 3, our approach requires  $40 \times$  fewer training tokens for each additional model, hence resulting in the following updated FLOP count for the family:  $(4.4e17 + 2.5e17/40 + 1.2e17/40) \times$  steps; the corresponding cost savings for training the full Nemotron-4 family using our approach is thus  $1.8 \times$ .

We now dive deeper into our empirical ablations that help us arrive at the list of best practices. Unless otherwise specified, we run these ablations on the Nemotron-4 15B checkpoint prior to continued training with the CT data blend.

# 4.2 Obtaining the Best Pruned Model

Best Aggregation Metric (Best Practice #2): we start by exploring the best aggregation metric for use with our activation-based pruning criteria (see Section 2.2 for more details). Table 11 shows how zero-shot LM loss and Wikitext2 perplexity [35] vary w.r.t different intra-batch and sequence aggregation functions. Here, the Nemotron-4 15B model is pruned to the Nemotron-3 8B architecture with no retraining. We notice that there is significant variation in zero-shot performance based on the aggregation metric, indicating the importance of selecting the right one. Both (batch=L2, seq=mean) and (mean, mean) perform well; in the remainder of the paper, we use (12, mean) primarily due to its slightly better performance on the 8T dataset. To further evaluate if these relative rankings hold after retraining, we perform a related experiment: we prune the same 15B model to 8B using: (1) the best ((L2, mean) metric, and (2) a poorly performing (L2, L2) metric, and perform retraining on both for 400 steps (~1.8B tokens). The results of this experiment are shown in Figure 5. From the Figure, we conclude that these rankings continue to hold post-retraining.

**Iterative Importance (Best Practice #3):** we evaluate whether iterative importance estimation provides any benefit (described in Section 2.2) and report results in Table 12. Here, we take the Nemotron-4 15B model and prune the embedding dimension alone using number of iterations T=1, 2, and 4 iterations to the target value of 4096. We then perform lightweight retraining of all 3 candidates

<sup>&</sup>lt;sup>5</sup>Assume a batch size of 1152.

minimon ib monder 11111	Model	Avg
C OD ITT 22.21	MINITRON 4B-instruct	41.11
Gemma-2B-11 33.31	Gemma-2B-IT	33.31

Table 7: Evaluation results on ChatRAG-Bench.

Model	Avg.
MINITRON 4B-instruct	53.09
Gemma-2B-IT	41.63
Llama-3-8B-instruct	50.51

Table 8: Evaluation results on BFCL v2.

for 1.8B tokens. From the Table, we observe that while the iterative approach appears to be better before retraining, all 3 candidates converge to the same loss value, indicating no benefit.

Combining Depth and Width (Best Practice #4): we perform a simple experiment to compare the efficacy of width vs. depth pruning. Using the PPL and BI metrics defined in Section 2.2, we remove the 16 least important layers from the Nemotron 15B model based on both metrics to arrive at two variants of depth pruned models. We also perform neuron, head and embedding channel pruning to target the Nemotron-3 8B model and arrive at the width pruned variant. Finally, we combine depth (remove 4 least important layers) and width pruning to arrive at the fourth variant. We report the results of this experiment in Table 13. We notice that even though the depth-width pruned variant has a lower loss post-pruning, we see the results flip around 200 steps of retraining (0.8B tokens); Table 1 and Figure 6 further illustrate this point.

# 4.3 Retraining and Search

**Distillation vs. Conventional Training (Best Practice #5):** in this experiment, we compare: (1) training a 4B model with random initialization (4B-Random-Init), (2) pruning 15B to 4B, followed by retraining with conventional training (4B-Pruned), and (3) pruning 15B to 4B, and then retraining with distillation using the 15B model as the teacher (4B-Pruned-Distill). Since distillation adds training overheads (additional forward pass on the teacher model), we compare approaches under iso-compute settings. Table 14 shows the results. Here, we observe a significant improvement in MMLU for (3), while both (1) and (2) score randomly. On HellaSwag, (3) > (2) > (1). This clearly demonstrates the superiority of distillation over conventional training after pruning.

Choice of Loss Function (Best Practice #5): we experiment with Kullback-Leibler divergence (KLD), MSE, cosine similarity and reverse KLD (R-KLD) to compute  $L_{logits}$ . Recent work has shown R-KLD [15, 27] to be a better fit than KLD in the SFT/instruction-following setting, and Agarwal et al. [2] claim the choice of loss is task-dependent. We observe from Table 15 and 16 that **KLD** is the best choice for pruned base model training.

Choice of Losses (Best Practices #6 and #7): typically, a weighted combination of  $L_{CLM}$  and  $L_{logits}$  is used for distillation. We find that using  $L_{logits}$  alone results in the best performance as shown in Table 15. For  $L_{is} = L_{emb} + L_{att} + L_i + L_o$ , we make several observations similar to Lu et al. [31]; these are listed in Appendix A.6 and in Table 17. Most notably, we observe no improvements from using  $L_{is}$  when retraining models that don't prune the depth axis significantly, such as MINITRON 8B and MINITRON 4B and hence use  $L_{logits}$  alone in such cases (see Table 18).

One-shot vs Iterative Pruning and Distillation Across Model Sizes (Best Practice #8): compressing Nemotron-4 15B to MINITRON 4B requires an aggressive 73.3% reduction of original model weights. We hypothesize that aggressive one-shot pruning loses out on important capabilities of the base LLM. We thus explore a simple iterative two-step pruning and retraining strategy where we first prune and retrain Nemotron-4 15B to create MINITRON 8B (~46% reduction) and further prune and retrain the latter to MINITRON 4B (~50% reduction). Table 14 (last two rows) shows the comparison between single-shot and iterative pruning, and demonstrates that iterative achieves a 12% improvement in the MMLU scores compared to the one-shot strategy. During the final retraining step, we observe that using Nemotron-4 15B as the teacher achieves superior results compared to using MINITRON 8B. We provide additional ablations on one-shot vs. iterative pruning in Appendix A.7.

**Search with Retraining (Best Practice #9):** for lightweight neural architecture search, we use the search spaces defined in Table 9 for MINITRON 8B and 4B. We further specify a target parameter range of 8 and 4 billion parameters for the respective models, with a tolerance of 5%. With these settings, we obtain 15 and 18 feasible candidates for the 8B and 4B parameter targets, respectively. The architecture configurations for these candidates are provided in Table 19. As described in Section 2.3, we perform lightweight retraining of all feasible candidates. Figure 9 illustrates how

validation loss changes for the 8B candidates as training progresses. We notice that relative rankings undergo significant changes up to  $\sim 300$  steps, and then stabilize.

Target	Layers	Heads	MLP Exp. Factor	Embedding
MINITRON 8B	[29-32]	{32,48}	{2.5,3,3.5,4}	{4096,4680,5120,5632,6144}
MINITRON 4B	[29-32]	{24,32,48}	{2.5,3,3.5,4}	{2560,3072,3584,4096,4608}

Table 9: MINITRON 8B and 4B search space.

Single vs Multi-Phase Retraining (Best Practice #10): Recent studies [1] [24] [43] [46] have shown improved results with multi-phase pretraining routines. Initially, models are trained on web data, followed by a lightweight phase with cleaner data. We explored two compression techniques: (1) prune the phase 1 checkpoint, retrain with portions of phase 1 and 2 data, and (2) prune the phase 2 checkpoint, retrain with a portion of phase 2 data. Table 20 shows that (2) is sufficient to regain accuracy and surpasses (1). This strategy is used for our best models, also suggesting that for further aligned models, it may suffice to prune the aligned model and retrain with a portion of the alignment dataset.

# 5 Related Work

Structured LLM Pruning: there have been a number of recent structured pruning papers specifically targeting LLMs; we can broadly classify these works into two main categories: (1) ones that prune only depth (layers), (2) ones that prune width (attention heads, MLP intermediate dimension, etc.) and/or depth. Recent work in the first category (depth pruning) includes ShortGPT [34], LaCo [55], and Shortened LLaMa [26]; for pruning layers in MINITRON models, we reuse and extend the metrics proposed in some of these works (eg: block importance from ShortGPT [34]). A number of recent papers have also proposed new saliency metrics and pruning strategies targeting width dimensions: namely, embedding channels, attention heads, and MLP intermediate channels [11, 4, 53, 33]. Most work in this category uses learnable masks, combined with an Augmented Lagrangian loss formulation to arrive at optimal width masks [4, 53, 33]. At LLM scale, this strategy has multiple disadvantages: (1) it requires compute and memory-intensive gradient computations, and (2) it requires a considerable amount of data and fine-tuning to arrive at reasonable masks. The notable exception in this line of work is Dery et al. [11], which recognizes these limitations and proposes saliency metrics that can be computed with only forward passes. To the best of our knowledge, we provide the first pruning strategy that (1) simultaneously targets both width and depth dimensions, (2) works at LLM scale (i.e., uses only forward passes for computing importance and uses a small fraction of pretraining data), and (3) achieves state-of-the-art compression and accuracy.

**Post-pruning Accuracy Recovery:** recent work has leveraged either a teacher model which is larger/better [2, 27] or teacher-generated synthetic data [1, 16, 36, 37] to improve the accuracy of an existing trained smaller base model in the Supervised Fine Tuning (SFT)/instruction following setting. Compared to recent width and depth pruning work [26, 34, 53], to the best of our knowledge, we are the first to employ distillation from an uncompressed teacher to improve the retraining of structurally-pruned student models.

# 6 Conclusions

This paper has presented a thorough empirical exploration of structured pruning and retraining in LLMs, offering unique insights into pruning order, effects of combining pruning axes, and retraining techniques for minimal data use. We have developed a set of compression and retraining best practices, backed by extensive empirical evidence, which we employ to prune the Nemotron-4 15B model by a factor of 2-4×. Our compressed MINITRON models are significantly cheaper to obtain compared to training each model from scratch (requiring up to 40× fewer training tokens), while still performing favorably to a number of similarly-sized community models; MINITRON models also outperform multiple state-of-the-art depth and width pruned models from the literature. **Limitations:** one notable limitation of our work is that we currently apply our proposed techniques only on the Nemotron family of models; we plan to address this by pruning other model families in future work. Also, even though it is short, our method requires full model retraining.

# Acknowledgments and Disclosure of Funding

We would like to thank Ameya Sunil Mahabaleshwarkar, Hayley Ross, Brandon Rowlett, Oluwatobi Olabiyi, Ao Tang, and Yoshi Suhara for help with producing the instruction-tuned versions of MINITRON; additionally, James Shen for TRT-LLM support, and Sanjeev Satheesh, Oleksii Kuchaiev, Shengyang Sun, Jiaqi Zeng, Zhilin Wang, Yi Dong, Zihan Liu, Rajarshi Roy, Wei Ping, and Makesh Narsimhan Sreedhar for help with datasets. We'd also like to gratefully acknowledge the insightful discussion and feedback from Chenhan Yu and Daniel Korzekwa.

#### References

- [1] Marah Abdin, Sam Ade Jacobs, Ammar Ahmad Awan, Jyoti Aneja, Ahmed Awadallah, Hany Awadalla, Nguyen Bach, Amit Bahree, Arash Bakhtiari, Harkirat Behl, Alon Benhaim, Misha Bilenko, Johan Bjorck, Sébastien Bubeck, Martin Cai, Caio César Teodoro Mendes, Weizhu Chen, Vishrav Chaudhary, Parul Chopra, Allie Del Giorno, Gustavo de Rosa, Matthew Dixon, Ronen Eldan, Dan Iter, Amit Garg, Abhishek Goswami, Suriya Gunasekar, Emman Haider, Junheng Hao, Russell J. Hewett, Jamie Huynh, Mojan Javaheripi, Xin Jin, Piero Kauffmann, Nikos Karampatziakis, Dongwoo Kim, Mahoud Khademi, Lev Kurilenko, James R. Lee, Yin Tat Lee, Yuanzhi Li, Chen Liang, Weishung Liu, Eric Lin, Zeqi Lin, Piyush Madan, Arindam Mitra, Hardik Modi, Anh Nguyen, Brandon Norick, Barun Patra, Daniel Perez-Becker, Thomas Portet, Reid Pryzant, Heyang Qin, Marko Radmilac, Corby Rosset, Sambudha Roy, Olatunji Ruwase, Olli Saarikivi, Amin Saied, Adil Salim, Michael Santacroce, Shital Shah, Ning Shang, Hiteshi Sharma, Xia Song, Masahiro Tanaka, Xin Wang, Rachel Ward, Guanhua Wang, Philipp Witte, Michael Wyatt, Can Xu, Jiahang Xu, Sonali Yadav, Fan Yang, Ziyi Yang, Donghan Yu, Chengruidong Zhang, Cyril Zhang, Jianwen Zhang, Li Lyna Zhang, Yi Zhang, Yue Zhang, Yunan Zhang, and Xiren Zhou. Phi-3 technical report: A highly capable language model locally on your phone, 2024.
- [2] Rishabh Agarwal, Nino Vieillard, Yongchao Zhou, Piotr Stanczyk, Sabela Ramos Garea, Matthieu Geist, and Olivier Bachem. On-policy distillation of language models: Learning from self-generated mistakes. In *The Twelfth International Conference on Learning Representations*, 2024.
- [3] Joshua Ainslie, James Lee-Thorp, Michiel de Jong, Yury Zemlyanskiy, Federico Lebron, and Sumit Sanghai. Gqa: Training generalized multi-query transformer models from multi-head checkpoints. In *The 2023 Conference on Empirical Methods in Natural Language Processing*, 2023.
- [4] Saleh Ashkboos, Maximilian L Croci, Marcelo Gennari do Nascimento, Torsten Hoefler, and James Hensman. Slicegpt: Compress large language models by deleting rows and columns. In *The Twelfth International Conference on Learning Representations*, 2023.
- [5] Jimmy Lei Ba, Jamie Ryan Kiros, and Geoffrey E Hinton. Layer normalization. arXiv preprint arXiv:1607.06450, 2016.
- [6] Stella Biderman, Hailey Schoelkopf, Quentin Gregory Anthony, Herbie Bradley, Kyle O'Brien, Eric Hallahan, Mohammad Aflah Khan, Shivanshu Purohit, USVSN Sai Prashanth, Edward Raff, et al. Pythia: A suite for analyzing large language models across training and scaling. In *International Conference on Machine Learning*, pages 2397–2430. PMLR, 2023.
- [7] Tom Brown, Benjamin Mann, Nick Ryder, Melanie Subbiah, Jared D Kaplan, Prafulla Dhariwal, Arvind Neelakantan, Pranav Shyam, Girish Sastry, Amanda Askell, et al. Language models are few-shot learners. *Advances in neural information processing systems*, 33:1877–1901, 2020.
- [8] Mark Chen, Jerry Tworek, Heewoo Jun, Qiming Yuan, Henrique Ponde, Jared Kaplan, Harrison Edwards, Yura Burda, Nicholas Joseph, Greg Brockman, Alex Ray, Raul Puri, Gretchen Krueger, Michael Petrov, Heidy Khlaaf, Girish Sastry, Pamela Mishkin, Brooke Chan, Scott Gray, Nick Ryder, Mikhail Pavlov, Alethea Power, Lukasz Kaiser, Mohammad Bavarian, Clemens Winter, Philippe Tillet, Felipe Petroski Such, David W. Cummings, Matthias Plappert, Fotios Chantzis, Elizabeth Barnes, Ariel Herbert-Voss, William H. Guss, Alex Nichol, Igor Babuschkin, Suchir Balaji, Shantanu Jain, Andrew Carr, Jan Leike, Joshua Achiam, Vedant Misra, Evan Morikawa, Alec Radford, Matthew M. Knight, Miles Brundage, Mira Murati, Katie Mayer, Peter Welinder, Bob McGrew, Dario Amodei, Sam McCandlish, Ilya Sutskever, and Wojciech Zaremba. Evaluating large language models trained on code. ArXiv, abs/2107.03374, 2021.
- [9] Yu Cheng, Duo Wang, Pan Zhou, and Tao Zhang. A survey on deep neural network compression: Challenges, overview, and solutions. *IEEE Access*, 6:39136–39150, 2018.
- [10] Peter Clark, Isaac Cowhey, Oren Etzioni, Tushar Khot, Ashish Sabharwal, Carissa Schoenick, and Oyvind Tafjord. Think you have solved question answering? try ARC, the AI2 reasoning challenge. ArXiv, abs/1803.05457, 2018.
- [11] Lucio Dery, Steven Kolawole, Jean-Francois Kagey, Virginia Smith, Graham Neubig, and Ameet Talwalkar. Everybody prune now: Structured pruning of llms with only forward passes. *arXiv preprint arXiv:2402.05406*, 2024.

- [12] Yao Fu. How do language models put attention weights over long context? Yao Fu's Notion, Mar 2024.
- [13] Jianping Gou, Baosheng Yu, Stephen J. Maybank, and Dacheng Tao. An survey of neural network compression. arXiv preprint arXiv:2006.03669, 2020.
- [14] Andrey Gromov, Kushal Tirumala, Hassan Shapourian, Paolo Glorioso, and Daniel A. Roberts. The unreasonable ineffectiveness of the deeper layers. 2024.
- [15] Yuxian Gu, Li Dong, Furu Wei, and Minlie Huang. Minillm: Knowledge distillation of large language models, 2024.
- [16] Suriya Gunasekar, Yi Zhang, Jyoti Aneja, Caio Cesar, Teodoro Mendes, Allie Del Giorno, Sivakanth Gopi, Mojan Javaheripi, Piero Kauffmann, Gustavo de Rosa, Olli Saarikivi, Adil Salim, Shital Shah, Harkirat Singh Behl, Xin Wang, Sébastien Bubeck, Ronen Eldan, Adam Tauman Kalai, Yin Tat Lee, and Yuanzhi Li. Textbooks are all you need, June 2023.
- [17] Tahmid Hasan, Abhik Bhattacharjee, Md Saiful Islam, Kazi Samin, Yuan-Fang Li, Yong-Bin Kang, M. Sohel Rahman, and Rifat Shahriyar. Xl-sum: Large-scale multilingual abstractive summarization for 44 languages, 2021.
- [18] Yang He, Guoliang Kang, Xuanyi Dong, Yanwei Fu, and Yi Yang. Soft filter pruning for accelerating deep convolutional neural networks. *arXiv preprint arXiv:1808.06866*, 2018.
- [19] Dan Hendrycks, Collin Burns, Steven Basart, Andy Zou, Mantas Mazeika, Dawn Song, and Jacob Steinhardt. Measuring massive multitask language understanding. In *International Conference on Learning Representations*, 2021.
- [20] Geoffrey Hinton, Oriol Vinyals, and Jeff Dean. Distilling the knowledge in a neural network, 2015.
- [21] Torsten Hoefler, Dan Alistarh, Tal Ben-Nun, Nikoli Dryden, and Alexandra Peste. Sparsity in Deep Learning: Pruning and growth for efficient inference and training in neural networks. *arXiv preprint arXiv:2102.00554*, 2021.
- [22] Ari Holtzman, Jan Buys, Li Du, Maxwell Forbes, and Yejin Choi. The curious case of neural text degeneration. *ArXiv*, abs/1904.09751, 2019.
- [23] Edward J Hu, Phillip Wallis, Zeyuan Allen-Zhu, Yuanzhi Li, Shean Wang, Lu Wang, Weizhu Chen, et al. Lora: Low-rank adaptation of large language models. In *International Conference on Learning Representations*, 2021.
- [24] Shengding Hu, Yuge Tu, Xu Han, Chaoqun He, Ganqu Cui, Xiang Long, Zhi Zheng, Yewei Fang, Yuxiang Huang, Weilin Zhao, Xinrong Zhang, Zheng Leng Thai, Kaihuo Zhang, Chongyi Wang, Yuan Yao, Chenyang Zhao, Jie Zhou, Jie Cai, Zhongwu Zhai, Ning Ding, Chao Jia, Guoyang Zeng, Dahai Li, Zhiyuan Liu, and Maosong Sun. Minicpm: Unveiling the potential of small language models with scalable training strategies, 2024.
- [25] Albert Q. Jiang, Alexandre Sablayrolles, Arthur Mensch, Chris Bamford, Devendra Singh Chaplot, Diego de las Casas, Florian Bressand, Gianna Lengyel, Guillaume Lample, Lucile Saulnier, Lélio Renard Lavaud, Marie-Anne Lachaux, Pierre Stock, Teven Le Scao, Thibaut Lavril, Thomas Wang, Timothée Lacroix, and William El Sayed. Mistral 7b, 2023.
- [26] Bo-Kyeong Kim, Geonmin Kim, Tae-Ho Kim, Thibault Castells, Shinkook Choi, Junho Shin, and Hyoung-Kyu Song. Shortened LLaMA: A simple depth pruning for large language models. In ICLR 2024 Workshop on Mathematical and Empirical Understanding of Foundation Models, 2024.
- [27] Jongwoo Ko, Sungnyun Kim, Tianyi Chen, and Se-Young Yun. Distillm: Towards streamlined distillation for large language models, 2024.
- [28] Solomon Kullback and Richard A. Leibler. On information and sufficiency. *Annals of Mathematical Statistics*, 22(1):79–86, 1951.
- [29] Stephanie Lin, Jacob Hilton, and Owain Evans. Truthfulqa: Measuring how models mimic human falsehoods, 2022.
- [30] Zihan Liu, Wei Ping, Rajarshi Roy, Peng Xu, Chankyu Lee, Mohammad Shoeybi, and Bryan Catanzaro. Chatqa: Surpassing gpt-4 on conversational qa and rag. *arXiv preprint arXiv:2401.10225*, 2024.
- [31] Chengqiang Lu, Jianwei Zhang, Yunfei Chu, Zhengyu Chen, Jingren Zhou, Fei Wu, Haiqing Chen, and Hongxia Yang. Knowledge distillation of transformer-based language models revisited, 2022.
- [32] Jian-Hao Luo, Jianxin Wu, and Weiyao Lin. Thinet: A filter level pruning method for deep neural network compression. In *Proceedings of the IEEE international conference on computer vision*, pages 5058–5066, 2017.
- [33] Xinyin Ma, Gongfan Fang, and Xinchao Wang. LLM-Pruner: On the Structural Pruning of Large Language Models. Advances in neural information processing systems, 36:21702–21720, 2023.
- [34] Xin Men, Mingyu Xu, Qingyu Zhang, Bingning Wang, Hongyu Lin, Yaojie Lu, Xianpei Han, and Weipeng Chen. ShortGPT: Layers in Large Language Models are More Redundant Than You Expect, 2024.

- [35] Stephen Merity, Caiming Xiong, James Bradbury, and Richard Socher. Pointer sentinel mixture models. *arXiv preprint arXiv:1609.07843*, 2016.
- [36] Arindam Mitra, Luciano Del Corro, Shweti Mahajan, Andres Codas, Clarisse Simoes, Sahaj Agarwal, Xuxi Chen, Anastasia Razdaibiedina, Erik Jones, Kriti Aggarwal, Hamid Palangi, Guoqing Zheng, Corby Rosset, Hamed Khanpour, and Ahmed Awadallah. Orca 2: Teaching small language models how to reason, 2023.
- [37] Subhabrata Mukherjee, Arindam Mitra, Ganesh Jawahar, Sahaj Agarwal, Hamid Palangi, and Ahmed Awadallah. Orca: Progressive learning from complex explanation traces of gpt-4, 2023.
- [38] Nvidia, :, Bo Adler, Niket Agarwal, Ashwath Aithal, Dong H. Anh, Pallab Bhattacharya, Annika Brundyn, Jared Casper, Bryan Catanzaro, Sharon Clay, Jonathan Cohen, Sirshak Das, Ayush Dattagupta, Olivier Delalleau, Leon Derczynski, Yi Dong, Daniel Egert, Ellie Evans, Aleksander Ficek, Denys Fridman, Shaona Ghosh, Boris Ginsburg, Igor Gitman, Tomasz Grzegorzek, Robert Hero, Jining Huang, Vibhu Jawa, Joseph Jennings, Aastha Jhunjhunwala, John Kamalu, Sadaf Khan, Oleksii Kuchaiev, Patrick LeGresley, Hui Li, Jiwei Liu, Zihan Liu, Eileen Long, Ameya Sunil Mahabaleshwarkar, Somshubra Majumdar, James Maki, Miguel Martinez, Maer Rodrigues de Melo, Ivan Moshkov, Deepak Narayanan, Sean Narenthiran, Jesus Navarro, Phong Nguyen, Osvald Nitski, Vahid Noroozi, Guruprasad Nutheti, Christopher Parisien, Jupinder Parmar, Mostofa Patwary, Krzysztof Pawelec, Wei Ping, Shrimai Prabhumoye, Rajarshi Roy, Trisha Saar, Vasanth Rao Naik Sabavat, Sanjeev Satheesh, Jane Polak Scowcroft, Jason Sewall, Pavel Shamis, Gerald Shen, Mohammad Shoeybi, Dave Sizer, Misha Smelyanskiy, Felipe Soares, Makesh Narsimhan Sreedhar, Dan Su, Sandeep Subramanian, Shengyang Sun, Shubham Toshniwal, Hao Wang, Zhilin Wang, Jiaxuan You, Jiaqi Zeng, Jimmy Zhang, Jing Zhang, Vivienne Zhang, Yian Zhang, and Chen Zhu. Nemotron-4 340b technical report, 2024.
- [39] NVIDIA. Nemotron-3 8B Model, 2023. Blog post: https://developer.nvidia.com/blog/nvidia-ai-foundation-models-build-custom-enterprise-chatbots-and-co-pilots-with-production-ready-llms.
- [40] OpenAI, :, Josh Achiam, Steven Adler, Sandhini Agarwal, Lama Ahmad, Ilge Akkaya, Florencia Leoni Aleman, Diogo Almeida, Janko Altenschmidt, Sam Altman, Shyamal Anadkat, Red Avila, Igor Babuschkin, Suchir Balaji, Valerie Balcom, Paul Baltescu, Haiming Bao, Mo Bavarian, Jeff Belgum, Irwan Bello, Jake Berdine, Gabriel Bernadett-Shapiro, Christopher Berner, Lenny Bogdonoff, Oleg Boiko, Madelaine Boyd, Anna-Luisa Brakman, Greg Brockman, Tim Brooks, Miles Brundage, Kevin Button, Trevor Cai, Rosie Campbell, Andrew Cann, Brittany Carey, Chelsea Carlson, Rory Carmichael, Brooke Chan, Che Chang, Fotis Chantzis, Derek Chen, Sully Chen, Ruby Chen, Jason Chen, Mark Chen, Ben Chess, Chester Cho, Casey Chu, Hyung Won Chung, Dave Cummings, Jeremiah Currier, Yunxing Dai, Cory Decareaux, Thomas Degry, Noah Deutsch, Damien Deville, Arka Dhar, David Dohan, Steve Dowling, Sheila Dunning, Adrien Ecoffet, Atty Eleti, Tyna Eloundou, David Farhi, Liam Fedus, Niko Felix, Simón Posada Fishman, Juston Forte, Isabella Fulford, Leo Gao, Elie Georges, Christian Gibson, Vik Goel, Tarun Gogineni, Gabriel Goh, Rapha Gontijo-Lopes, Jonathan Gordon, Morgan Grafstein, Scott Gray, Ryan Greene, Joshua Gross, Shixiang Shane Gu, Yufei Guo, Chris Hallacy, Jesse Han, Jeff Harris, Yuchen He, Mike Heaton, Johannes Heidecke, Chris Hesse, Alan Hickey, Wade Hickey, Peter Hoeschele, Brandon Houghton, Kenny Hsu, Shengli Hu, Xin Hu, Joost Huizinga, Shantanu Jain, Shawn Jain, Joanne Jang, Angela Jiang, Roger Jiang, Haozhun Jin, Denny Jin, Shino Jomoto, Billie Jonn, Heewoo Jun, Tomer Kaftan, Łukasz Kaiser, Ali Kamali, Ingmar Kanitscheider, Nitish Shirish Keskar, Tabarak Khan, Logan Kilpatrick, Jong Wook Kim, Christina Kim, Yongjik Kim, Hendrik Kirchner, Jamie Kiros, Matt Knight, Daniel Kokotajlo, Łukasz Kondraciuk, Andrew Kondrich, Aris Konstantinidis, Kyle Kosic, Gretchen Krueger, Vishal Kuo, Michael Lampe, Ikai Lan, Teddy Lee, Jan Leike, Jade Leung, Daniel Levy, Chak Ming Li, Rachel Lim, Molly Lin, Stephanie Lin, Mateusz Litwin, Theresa Lopez, Ryan Lowe, Patricia Lue, Anna Makanju, Kim Malfacini, Sam Manning, Todor Markov, Yaniv Markovski, Bianca Martin, Katie Mayer, Andrew Mayne, Bob McGrew, Scott Mayer McKinney, Christine McLeavey, Paul McMillan, Jake McNeil, David Medina, Aalok Mehta, Jacob Menick, Luke Metz, Andrey Mishchenko, Pamela Mishkin, Vinnie Monaco, Evan Morikawa, Daniel Mossing, Tong Mu, Mira Murati, Oleg Murk, David Mély, Ashvin Nair, Reiichiro Nakano, Rajeev Nayak, Arvind Neelakantan, Richard Ngo, Hyeonwoo Noh, Long Ouyang, Cullen O'Keefe, Jakub Pachocki, Alex Paino, Joe Palermo, Ashley Pantuliano, Giambattista Parascandolo, Joel Parish, Emy Parparita, Alex Passos, Mikhail Pavlov, Andrew Peng, Adam Perelman, Filipe de Avila Belbute Peres, Michael Petrov, Henrique Ponde de Oliveira Pinto, Michael, Pokorny, Michelle Pokrass, Vitchyr Pong, Tolly Powell, Alethea Power, Boris Power, Elizabeth Proehl, Raul Puri, Alec Radford, Jack Rae, Aditya Ramesh, Cameron Raymond, Francis Real, Kendra Rimbach, Carl Ross, Bob Rotsted, Henri Roussez, Nick Ryder, Mario Saltarelli, Ted Sanders, Shibani Santurkar, Girish Sastry, Heather Schmidt, David Schnurr, John Schulman, Daniel Selsam, Kyla Sheppard, Toki Sherbakov, Jessica Shieh, Sarah Shoker, Pranav Shyam, Szymon Sidor, Eric Sigler, Maddie Simens, Jordan Sitkin, Katarina Slama, Ian Sohl, Benjamin Sokolowsky, Yang Song, Natalie Staudacher, Felipe Petroski Such, Natalie Summers, Ilya Sutskever, Jie Tang, Nikolas Tezak, Madeleine Thompson, Phil Tillet, Amin Tootoonchian, Elizabeth Tseng, Preston Tuggle, Nick Turley, Jerry Tworek, Juan Felipe Cerón Uribe, Andrea Vallone, Arun Vijayvergiya, Chelsea Voss, Carroll Wainwright, Justin Jay Wang, Alvin Wang, Ben Wang, Jonathan Ward, Jason Wei, CJ Weinmann, Akila

- Welihinda, Peter Welinder, Jiayi Weng, Lilian Weng, Matt Wiethoff, Dave Willner, Clemens Winter, Samuel Wolrich, Hannah Wong, Lauren Workman, Sherwin Wu, Jeff Wu, Michael Wu, Kai Xiao, Tao Xu, Sarah Yoo, Kevin Yu, Qiming Yuan, Wojciech Zaremba, Rowan Zellers, Chong Zhang, Marvin Zhang, Shengjia Zhao, Tianhao Zheng, Juntang Zhuang, William Zhuk, and Barret Zoph. GPT-4 Technical Report, 2023
- [41] Seungcheol Park, Jaehyeon Choi, Sojin Lee, and U Kang. A comprehensive survey of compression algorithms for language models. *arXiv* preprint arXiv:2401.15347, 2024.
- [42] Jupinder Parmar, Shrimai Prabhumoye, Joseph Jennings, Bo Liu, Aastha Jhunjhunwala, Zhilin Wang, Mostofa Patwary, Mohammad Shoeybi, and Bryan Catanzaro. Data, data everywhere: A guide for pretraining dataset construction, 2024.
- [43] Jupinder Parmar, Shrimai Prabhumoye, Joseph Jennings, Mostofa Patwary, Sandeep Subramanian, Dan Su, Chen Zhu, Deepak Narayanan, Aastha Jhunjhunwala, Ayush Dattagupta, Vibhu Jawa, Jiwei Liu, Ameya Mahabaleshwarkar, Osvald Nitski, Annika Brundyn, James Maki, Miguel Martinez, Jiaxuan You, John Kamalu, Patrick LeGresley, Denys Fridman, Jared Casper, Ashwath Aithal, Oleksii Kuchaiev, Mohammad Shoeybi, Jonathan Cohen, and Bryan Catanzaro. Nemotron-4 15b technical report, 2024.
- [44] Jupinder Parmar, Sanjev Satheesh, Mostofa Patwary, Mohammad Shoeybi, and Bryan Catanzaro. Reuse, don't retrain: A recipe for continued pretraining of language models, 2024.
- [45] Keisuke Sakaguchi, Ronan Le Bras, Chandra Bhagavatula, and Yejin Choi. WinoGrande: An adversarial winograd schema challenge at scale. *Commun. ACM*, 64(9), 2021.
- [46] Yikang Shen, Zhen Guo, Tianle Cai, and Zengyi Qin. Jetmoe: Reaching llama2 performance with 0.1m dollars, 2024.
- [47] Mohammad Shoeybi, Mostofa Patwary, Raul Puri, Patrick LeGresley, Jared Casper, and Bryan Catanzaro. Megatron-lm: Training multi-billion parameter language models using model parallelism, 2020.
- [48] Gemma Team, Thomas Mesnard, Cassidy Hardin, Robert Dadashi, Surya Bhupatiraju, Shreya Pathak, Laurent Sifre, Morgane Rivière, Mihir Sanjay Kale, Juliette Love, Pouya Tafti, Léonard Hussenot, Pier Giuseppe Sessa, Aakanksha Chowdhery, Adam Roberts, Aditya Barua, Alex Botey, Alex Castro-Ros, Ambrose Slone, Amélie Héliou, Andrea Tacchetti, Anna Bulanova, Antonia Paterson, Beth Tsai, Bobak Shahriari, Charline Le Lan, Christopher A. Choquette-Choo, Clément Crepy, Daniel Cer, Daphne Ippolito, David Reid, Elena Buchatskaya, Eric Ni, Eric Noland, Geng Yan, George Tucker, George-Christian Muraru, Grigory Rozhdestvenskiy, Henryk Michalewski, Ian Tenney, Ivan Grishchenko, Jacob Austin, James Keeling, Jane Labanowski, Jean-Baptiste Lespiau, Jeff Stanway, Jenny Brennan, Jeremy Chen, Johan Ferret, Justin Chiu, Justin Mao-Jones, Katherine Lee, Kathy Yu, Katie Millican, Lars Lowe Sjoesund, Lisa Lee, Lucas Dixon, Machel Reid, Maciej Mikuła, Mateo Wirth, Michael Sharman, Nikolai Chinaev, Nithum Thain, Olivier Bachem, Oscar Chang, Oscar Wahltinez, Paige Bailey, Paul Michel, Petko Yotov, Rahma Chaabouni, Ramona Comanescu, Reena Jana, Rohan Anil, Ross McIlroy, Ruibo Liu, Ryan Mullins, Samuel L Smith, Sebastian Borgeaud, Sertan Girgin, Sholto Douglas, Shree Pandya, Siamak Shakeri, Soham De, Ted Klimenko, Tom Hennigan, Vlad Feinberg, Wojciech Stokowiec, Yu hui Chen, Zafarali Ahmed, Zhitao Gong, Tris Warkentin, Ludovic Peran, Minh Giang, Clément Farabet, Oriol Vinyals, Jeff Dean, Koray Kavukcuoglu, Demis Hassabis, Zoubin Ghahramani, Douglas Eck, Joelle Barral, Fernando Pereira, Eli Collins, Armand Joulin, Noah Fiedel, Evan Senter, Alek Andreev, and Kathleen Kenealy. Gemma: Open models based on gemini research and technology, 2024.
- [49] Hugo Touvron, Louis Martin, Kevin Stone, Peter Albert, Amjad Almahairi, Yasmine Babaei, Nikolay Bashlykov, Soumya Batra, Prajjwal Bhargava, Shruti Bhosale, Dan Bikel, Lukas Blecher, Cristian Canton Ferrer, Moya Chen, Guillem Cucurull, David Esiobu, Jude Fernandes, Jeremy Fu, Wenyin Fu, Brian Fuller, Cynthia Gao, Vedanuj Goswami, Naman Goyal, Anthony Hartshorn, Saghar Hosseini, Rui Hou, Hakan Inan, Marcin Kardas, Viktor Kerkez, Madian Khabsa, Isabel Kloumann, Artem Korenev, Punit Singh Koura, Marie-Anne Lachaux, Thibaut Lavril, Jenya Lee, Diana Liskovich, Yinghai Lu, Yuning Mao, Xavier Martinet, Todor Mihaylov, Pushkar Mishra, Igor Molybog, Yixin Nie, Andrew Poulton, Jeremy Reizenstein, Rashi Rungta, Kalyan Saladi, Alan Schelten, Ruan Silva, Eric Michael Smith, Ranjan Subramanian, Xiaoqing Ellen Tan, Binh Tang, Ross Taylor, Adina Williams, Jian Xiang Kuan, Puxin Xu, Zheng Yan, Iliyan Zarov, Yuchen Zhang, Angela Fan, Melanie Kambadur, Sharan Narang, Aurelien Rodriguez, Robert Stojnic, Sergey Edunov, and Thomas Scialom. Llama 2: Open foundation and fine-tuned chat models. *ArXiv*, abs/2307.09288, 2023.
- [50] Wenhui Wang, Hangbo Bao, Shaohan Huang, Li Dong, and Furu Wei. MiniLMv2: Multi-head self-attention relation distillation for compressing pretrained transformers. In Chengqing Zong, Fei Xia, Wenjie Li, and Roberto Navigli, editors, Findings of the Association for Computational Linguistics: ACL-IJCNLP 2021, pages 2140–2151, Online, August 2021. Association for Computational Linguistics.
- [51] Wenxiao Wang, Wei Chen, Yicong Luo, Yongliu Long, Zhengkai Lin, Liye Zhang, Binbin Lin, Deng Cai, and Xiaofei He. Model compression and efficient inference for large language models: A survey. arXiv preprint arXiv:2402.09748, 2024.

- [52] Jason Wei, Xuezhi Wang, Dale Schuurmans, Maarten Bosma, Fei Xia, Ed Chi, Quoc V Le, Denny Zhou, et al. Chain-of-thought prompting elicits reasoning in large language models. Advances in Neural Information Processing Systems, 35:24824–24837, 2022.
- [53] Mengzhou Xia, Tianyu Gao, Zhiyuan Zeng, and Danqi Chen. Sheared llama: Accelerating language model pre-training via structured pruning. In *The Twelfth International Conference on Learning Representations*, 2023.
- [54] Fanjia Yan, Huanzhi Mao, Charlie Cheng-Jie Ji, Tianjun Zhang, Shishir G. Patil, Ion Stoica, and Joseph E. Gonzalez. Berkeley function calling leaderboard. https://gorilla.cs.berkeley.edu/blogs/8\_berkeley\_function\_calling\_leaderboard.html, 2024.
- [55] Yifei Yang, Zouying Cao, and Hai Zhao. Laco: Large language model pruning via layer collapse. *arXiv* preprint arXiv:2402.11187, 2024.
- [56] Rowan Zellers, Ari Holtzman, Yonatan Bisk, Ali Farhadi, and Yejin Choi. HellaSwag: Can a machine really finish your sentence? In Anna Korhonen, David Traum, and Lluís Màrquez, editors, *Proceedings* of the 57th Annual Meeting of the Association for Computational Linguistics, Florence, Italy, July 2019. Association for Computational Linguistics.
- [57] Lianmin Zheng, Wei-Lin Chiang, Ying Sheng, Siyuan Zhuang, Zhanghao Wu, Yonghao Zhuang, Zi Lin, Zhuohan Li, Dacheng Li, Eric Xing, Hao Zhang, Joseph E Gonzalez, and Ion Stoica. Judging Ilm-as-a-judge with mt-bench and chatbot arena. In A. Oh, T. Naumann, A. Globerson, K. Saenko, M. Hardt, and S. Levine, editors, Advances in Neural Information Processing Systems, volume 36, pages 46595–46623. Curran Associates, Inc., 2023.
- [58] Helong Zhou, Liangchen Song, Jiajie Chen, Ye Zhou, Guoli Wang, Junsong Yuan, and Qian Zhang. Rethinking soft labels for knowledge distillation: A bias-variance tradeoff perspective. CoRR, abs/2102.00650, 2021.
- [59] Jeffrey Zhou, Tianjian Lu, Swaroop Mishra, Siddhartha Brahma, Sujoy Basu, Yi Luan, Denny Zhou, and Le Hou. Instruction-following evaluation for large language models. arXiv preprint arXiv:2311.07911, 2023

# A Appendix

# A.1 Pruned Architecture Details

Model	Layers	Hidden Size	Att. Heads	Query Groups	MLP Hidden	Parameters
Nemotron-4 15B	32	6144	48	8	24576	15.6B
Nemotron-3 8B	32	4096	32	32	16384	8.5B
MINITRON 8B	32	4096	48	8	16384	8.27B
MINITRON 4B	32	3072	24	8	9216	4.19B

Table 10: Architecture details of the uncompressed Nemotron and pruned MINITRON models. Vocabulary size is 256k for all models.

# A.2 Width Pruning

**Best Aggregation Metric for Width Pruning:** Results post-pruning (zero-shot) are shown in Table 11 and after lightweight retraining in Figure 5.

Batch	Sequence	8T LM Loss	WikiText2 LM Loss
L2	L2	8.73	8.37
L2	mean	7.18	7.23
L2	var	8.18	8.61
mean	L2	8.41	7.84
mean	mean	7.21	6.89
mean	var	7.94	8.29
var	L2	9.01	9.30
var	mean	8.34	8.72
var	var	10.55	11.14

Table 11: Zero-shot performance of activation-based importance with different batch and sequence aggregation metrics. LM loss is reported on the validation set of the 8T and WikiText2 datasets.

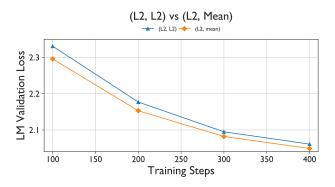


Figure 5: LM validation loss curve for retraining of two pruned candidates with (L2, L2) and (L2, Mean) metrics for (batch, sequence) aggregation strategies.

Iterations	Initial (Zero-Shot) Validation Loss	Final Validation Loss
T=1	5.43	1.92
T=2	5.55	1.92
T=4	5.24	1.92

Table 12: Comparison of one-shot importance estimation and pruning vs iterative importance estimation and pruning the embedding dimension from the original size to the target size. LM validation loss is reported before and after lightweight retraining.

#### A.3 Depth vs. Width Pruning

Model	Parameters	LM Loss	
MINITRON 8B Depth (PPL) [26]	9.39B	2.155	
MINITRON 8B Depth (BI) [34]	9.39B	2.177	
MINITRON 8B Width	7.74B	2.049	
MINITRON 8B Depth + Width	7.91B	2.062	

Table 13: Comparison of retraining LM loss across different pruning strategies post retraining with 1.8B tokens. We explore depth only, width only, and a combination of both. Width only strategy though with the least parameter count outperforms the rest.

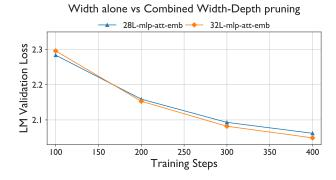


Figure 6: Comparison of retraining LM validation loss curves across two pruning choices, width alone vs combined depth and width. We observe a flip in the ranking prior to 200 steps of retraining, showcasing the need for a lightweight retraining phase.

#### A.4 Distillation vs. Conventional Training

Model	Tokens	Hellaswag	MMLU
4B-Random-Init	150B*	46.22	24.36
4B-Random-Init	400B	48.23	26.24
4B-Pruned (prune Nemotron-4 15B)	150B*	50.85	24.57
4B-Pruned-Distill (prune Nemotron-4 15B)	100B*	51.04	37.81
4B-Pruned-Distill (prune MINITRON 8B)	100B*	52.04	42.45

Table 14: Accuracy comparison across different strategies to train a 4B model. Pruning the 15B model and distillation results in a gain of 4.8% on Hellaswag and 13.5% on MMLU compared to training from scratch with equivalent compute. Pruning an 8B model instead of a 15B model results in an additional gain of 1% and 4.6% on the benchmarks. \* Indicates settings with iso-compute.

# A.5 Retraining with Distillation

**Choice of loss function:** In our experiments with the previous generation of Nemotron models in Table 15, we see that KLD consistently outperforms R-KLD, cosine and MSE. WSL-KD [58] also performs inferior to KLD. Hence, we do not repeat all these studies with the experiment setup in Section 4, rather only a subset as shown in Table 16.

**Temperature:** We experiment with  $\tau$  =0.1, 0.5, 1.0, 3.0 in the softmax computation. Literature shows vision (classification) models output a spikey logit distribution and softening the logit distribution with temperature > 1 results in an improvement when using distillation. However, LLM logit distributions have higher entropy and hence the inspiration for temperature < 1 to reduce the noise. We observe best results when  $\tau$ =1.0.

Loss	LM loss	WikiText PPL
$L_{CLM} + L_{logits}(MSE)$	2.144	9.007
$L_{CLM} + L_{logits}(RKLD)$	2.140	9.008
$L_{CLM} + L_{logits}(Cosine)$	2.134	8.965
$L_{CLM} + L_{logits}(\mathbf{KLD})$	2.117	8.791
$L_{logits}(\mathbf{KLD})$	2.107	8.720

Table 15: LM loss comparison for various loss functions and loss components on Nemotron-3 8B. The loss component Llogits alone with forward KLD loss outperforms the rest.

Loss Function	LM loss
$L_{logits}(RKLD)$	2.665
$L_{logits}(KLD)$	<b>2.155</b>

Table 16: Comparison of loss functions with MINITRON 8B-Depth-pruned. LM loss is reported on the validation sets of the 8T.

**Top-K:** Inspired by the top-K/top-P sampling approach used in LLM inference, we experimented with retaining only top-K teacher and the corresponding student logits prior to computing  $L_{logits}$ . This should essentially remove noise from the low probability logits/tokens. We observe that a low value of top-K (<=100) results in a significant drop in accuracy. The drop is no longer observed when increasing top-K, but no better than not using top-K. Hence, we skip using top-K for further experiments.

# A.6 Choice of Losses

- 1. Using loss  $L_o$  based on the **output activations** of encoder block provides a boost.
- 2. The final 1-2 layers in a Transformer for LLM are highly specialized [12] and mapping hidden states across (last-2):(last-2) layers for both the student and teacher achieves the best result [31].
- 3. Using word embeddings based loss( $L_{emb}$ ) improves accuracy.
- 4. Computing loss  $L_{att}$  (attention relation loss [50]) based on query, key and value states does not show any improvement.
- 5. Adding loss  $L_i$  based on the input to MLP makes no difference.
- 6. We weren't able to experiment with attention scores due to Flash Attention abstractions.
- 7. Cosine similarity loss performs the best.

Results are shown in Table 17.

# A.7 One-shot vs. Iterative Pruning and Distillation

Loss components	LM loss
$L_{logits}$	2.155
$L_{logits} + L_o(29:13)$	2.145
$L_{logits} + L_o(15:15) + L_{emb}$	2.240
$L_{logits} + L_o(23:15) + L_{emb}$	2.205
$L_{logits} + L_o(29:15) + L_{emb}$	2.203
$L_{logits} + L_o(30:15) + L_{emb}$	2.188
$L_{logits} + L_o(31:15) + L_{emb}$	2.180
$L_{logits} + L_o(28:12) + L_{emb}$	2.141
$L_{logits}$ + $L_{o}$ (29:13) + $L_{emb}$	2.141
$L_{logits} + L_o(29:14) + L_{emb}$	2.152
$L_{logits} + L_o(30:14) + L_{emb}$	2.150
$L_{logits} + L_o(29:13) + L_{emb} + L_i(29:13)$	2.141

Table 17: Ablation study on loss components for computing  $L_{is}$  and different (teacher:student) layer mapping for  $L_o$  and  $L_i$ . LM loss is reported on the validation set of the 8T. Note: Layer indices start from 0, teacher Nemotron-4 15B layers (0-31), student MINITRON 8B-Depth-pruned layers (0-15).

One-shot vs Iterative for Importance Estimation and Pruning: refer to Table 12.

One-shot vs Iterative within a Dimension: to understand the best prune-retrain strategy considering a single dimension that can be pruned across the model (depth), we experiment with two different

Loss	Tokens	MMLU	HellaSwag	HumanEval
$L_{logits} + L_{is}$ $L_{logits}$	18.9B <b>18.9B</b>	58.0 <b>58.3</b>	73.6 <b>73.8</b>	<b>26.8</b> 26.2
$L_{logits}$	94B	62.8	79.7	30.4

Table 18: Ablation study for MINITRON 8B with and without the loss component  $L_{is}$ , and increased retraining token count with  $L_{logits}$ . Adding  $L_{is}$  performs on par with using  $L_{logits}$  alone.

approaches for depth pruning and retraining in order to arrive at the MINITRON 8B-Depth-pruned model mentioned above.

As a first step, we rank layer importance with the procedure mentioned in 2.2 borrowed from [34]. Then we:

- 1. Iteratively prune and distill: Remove the least important layer, distill using 1.8B tokens and repeat the procedure 16 times. See  $iterative \times 1$  16l in Figure 7.
- 2. One-shot prune and distill: Remove 16 least important layers, distill using  $1.8B \times 16(30.2B)$  tokens. See  $1 shot\ pruning\ 16l$  in Figure 7.

In order to mitigate the sharp drop in accuracy and to prevent further catastrophic collapse of the model, we increase the compute budget from 1.8B to  $4 \times 1.8B$  tokens starting with pruning of the 26 layer model which amounts to 86.4B tokens in total. See  $iterative \times 4 \ 16l$  in Figure 7. Increasing the training budget improves accuracy, but it still performs worse than the one-shot prune and distill strategy that uses 30.2B tokens.

With the iterative strategy, we can see in Figure 7 accuracy on:

- Hellaswag and PIQA is retained up to 31 layers and start dropping gradually with further removal of layers. We see a sharper drop when the model is reduced to 25 layers.
- MMLU score is retained up to 26 layers and start dropping gradually with further removal of layers. We see a sharp drop when the model is reduced to 20 layers.

This shows that a few layers can be removed from a pretrained model in a lossless manner with minimal retraining. As for the retraining strategy, it is best to follow the one-shot method. Our results agree with [26].

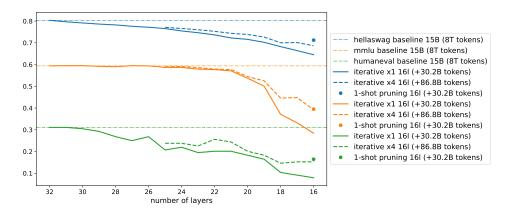


Figure 7: Accuracy on MMLU, HellaSwag and HumanEval benchmarks for iterative vs one-shot depth pruning and retraining strategy. One shot pruning and retraining outperforms the iterative approach.

One-shot vs Iterative across Dimensions: we experiment with iterative EMB $\rightarrow$ MLP-ATT pruning with retraining after both iterations and one-shot EMB-MLP-ATT pruning and retraining with equivalent token count as the former. As shown in Figure 8 one-shot achieves better results than the iterative approach.

# One-shot mlp-att-emb vs Iterative emb->mlp-att Pruning

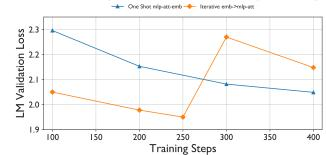


Figure 8: Comparison of LM validation loss curves for one-shot pruning of embeddings, MLP, attention and retraining for 400 steps vs the iterative approach; pruning the embeddings first and retraining for 250 steps, followed by pruning MLP, attention and retraining for additional 150 steps.

# A.8 Search

All the feasible 8B candidates produced by search are shown in Table 19.

ID	Layers	Heads	MLP Exp. Factor	Embedding
1	32	32	12800	5120
2	32	32	13824	4608
3	32	48	11520	4608
4	32	48	16384	4096
5	31	32	12800	5120
6	31	32	16128	4608
7	31	48	13824	4608
8	31	48	16384	4096
9	30	32	12800	5120
10	30	32	16128	4608
11	30	48	13824	4608
12	30	48	16384	4096
13	29	32	12800	5120
14	29	32	16128	4608
15	29	48	13824	4608

Table 19: MINITRON 8B feasible candidates produced by search.

# A.9 Single vs. Multi-Phase Training

Table 20 compares the accuracy of single vs. multi-phase training.

Strategy	Tokens	MMLU	HellaSwag	PIQA	HumanEval
Phase1 + Phase2	113B	54.7	80.3	77.2	25.6
Phase2 only	<b>94B</b>	<b>61.9</b>	80.1	76.7	<b>30.5</b>

Table 20: Accuracy comparison of single vs multi-phase training approach with MINITRON 8B-Width-pruned. Note: This is not the searched 8B model in Table 2.

# A.10 Compute Resources

All experiments were performed on  $16 \times$  NVIDIA DGX A100 nodes ( $8 \times$  A100 80GB) for short turnaround times.

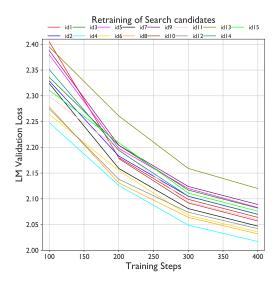


Figure 9: Retraining of searched candidates for 8B target with 1.8B training tokens.

# **NeurIPS Paper Checklist**

#### 1. Claims

Question: Do the main claims made in the abstract and introduction accurately reflect the paper's contributions and scope?

Answer: [Yes]

Justification: Experimental results provided in Section 4.

Guidelines:

- The answer NA means that the abstract and introduction do not include the claims made in the paper.
- The abstract and/or introduction should clearly state the claims made, including the contributions made in the paper and important assumptions and limitations. A No or NA answer to this question will not be perceived well by the reviewers.
- The claims made should match theoretical and experimental results, and reflect how much the results can be expected to generalize to other settings.
- It is fine to include aspirational goals as motivation as long as it is clear that these goals are not attained by the paper.

#### 2. Limitations

Question: Does the paper discuss the limitations of the work performed by the authors?

Answer: [Yes]

Justification: Limitations listed in Section 6.

Guidelines:

- The answer NA means that the paper has no limitation while the answer No means that the paper has limitations, but those are not discussed in the paper.
- The authors are encouraged to create a separate "Limitations" section in their paper.
- The paper should point out any strong assumptions and how robust the results are to violations of these assumptions (e.g., independence assumptions, noiseless settings, model well-specification, asymptotic approximations only holding locally). The authors should reflect on how these assumptions might be violated in practice and what the implications would be.
- The authors should reflect on the scope of the claims made, e.g., if the approach was only tested on a few datasets or with a few runs. In general, empirical results often depend on implicit assumptions, which should be articulated.
- The authors should reflect on the factors that influence the performance of the approach. For example, a facial recognition algorithm may perform poorly when image resolution is low or images are taken in low lighting. Or a speech-to-text system might not be used reliably to provide closed captions for online lectures because it fails to handle technical jargon.
- The authors should discuss the computational efficiency of the proposed algorithms and how they scale with dataset size.
- If applicable, the authors should discuss possible limitations of their approach to address problems of privacy and fairness.
- While the authors might fear that complete honesty about limitations might be used by reviewers as grounds for rejection, a worse outcome might be that reviewers discover limitations that aren't acknowledged in the paper. The authors should use their best judgment and recognize that individual actions in favor of transparency play an important role in developing norms that preserve the integrity of the community. Reviewers will be specifically instructed to not penalize honesty concerning limitations.

# 3. Theory Assumptions and Proofs

Question: For each theoretical result, does the paper provide the full set of assumptions and a complete (and correct) proof?

Answer: [NA]

Justification: No theoretical proofs or results.

Guidelines:

- The answer NA means that the paper does not include theoretical results.
- All the theorems, formulas, and proofs in the paper should be numbered and cross-referenced.
- All assumptions should be clearly stated or referenced in the statement of any theorems.

- The proofs can either appear in the main paper or the supplemental material, but if they appear in the supplemental material, the authors are encouraged to provide a short proof sketch to provide intuition.
- Inversely, any informal proof provided in the core of the paper should be complemented by formal proofs provided in appendix or supplemental material.
- Theorems and Lemmas that the proof relies upon should be properly referenced.

# 4. Experimental Result Reproducibility

Question: Does the paper fully disclose all the information needed to reproduce the main experimental results of the paper to the extent that it affects the main claims and/or conclusions of the paper (regardless of whether the code and data are provided or not)?

Answer: [Yes]

Justification: We provide relevant information for reproducing our results in Section 4 and the Appendix.

Guidelines:

- The answer NA means that the paper does not include experiments.
- If the paper includes experiments, a No answer to this question will not be perceived well by the reviewers: Making the paper reproducible is important, regardless of whether the code and data are provided or not.
- If the contribution is a dataset and/or model, the authors should describe the steps taken to make their results reproducible or verifiable.
- Depending on the contribution, reproducibility can be accomplished in various ways. For example, if the contribution is a novel architecture, describing the architecture fully might suffice, or if the contribution is a specific model and empirical evaluation, it may be necessary to either make it possible for others to replicate the model with the same dataset, or provide access to the model. In general, releasing code and data is often one good way to accomplish this, but reproducibility can also be provided via detailed instructions for how to replicate the results, access to a hosted model (e.g., in the case of a large language model), releasing of a model checkpoint, or other means that are appropriate to the research performed.
- While NeurIPS does not require releasing code, the conference does require all submissions to provide some reasonable avenue for reproducibility, which may depend on the nature of the contribution. For example
- (a) If the contribution is primarily a new algorithm, the paper should make it clear how to reproduce that algorithm.
- (b) If the contribution is primarily a new model architecture, the paper should describe the architecture clearly and fully.
- (c) If the contribution is a new model (e.g., a large language model), then there should either be a way to access this model for reproducing the results or a way to reproduce the model (e.g., with an open-source dataset or instructions for how to construct the dataset).
- (d) We recognize that reproducibility may be tricky in some cases, in which case authors are welcome to describe the particular way they provide for reproducibility. In the case of closed-source models, it may be that access to the model is limited in some way (e.g., to registered users), but it should be possible for other researchers to have some path to reproducing or verifying the results.

# 5. Open access to data and code

Question: Does the paper provide open access to the data and code, with sufficient instructions to faithfully reproduce the main experimental results, as described in supplemental material?

Answer: [No]

Justification: Model weights are public. We intend to release the code pending internal review.

Guidelines:

- The answer NA means that paper does not include experiments requiring code.
- Please see the NeurIPS code and data submission guidelines (https://nips.cc/public/guides/CodeSubmissionPolicy) for more details.
- While we encourage the release of code and data, we understand that this might not be possible, so "No" is an acceptable answer. Papers cannot be rejected simply for not

including code, unless this is central to the contribution (e.g., for a new open-source benchmark).

- The instructions should contain the exact command and environment needed to run to reproduce the results. See the NeurIPS code and data submission guidelines (https://nips.cc/public/guides/CodeSubmissionPolicy) for more details.
- The authors should provide instructions on data access and preparation, including how
  to access the raw data, preprocessed data, intermediate data, and generated data, etc.
- The authors should provide scripts to reproduce all experimental results for the new proposed method and baselines. If only a subset of experiments are reproducible, they should state which ones are omitted from the script and why.
- At submission time, to preserve anonymity, the authors should release anonymized versions (if applicable).
- Providing as much information as possible in supplemental material (appended to the paper) is recommended, but including URLs to data and code is permitted.

#### 6. Experimental Setting/Details

Question: Does the paper specify all the training and test details (e.g., data splits, hyperparameters, how they were chosen, type of optimizer, etc.) necessary to understand the results?

Answer: [Yes]

Justification: Provided in Section 4.

Guidelines:

- The answer NA means that the paper does not include experiments.
- The experimental setting should be presented in the core of the paper to a level of detail that is necessary to appreciate the results and make sense of them.
- The full details can be provided either with the code, in appendix, or as supplemental material.

# 7. Experiment Statistical Significance

Question: Does the paper report error bars suitably and correctly defined or other appropriate information about the statistical significance of the experiments?

Answer: [No]

Justification: Training LLMs is extremely expensive, we are therefore unable to perform multiple runs.

Guidelines:

- The answer NA means that the paper does not include experiments.
- The authors should answer "Yes" if the results are accompanied by error bars, confidence intervals, or statistical significance tests, at least for the experiments that support the main claims of the paper.
- The factors of variability that the error bars are capturing should be clearly stated (for example, train/test split, initialization, random drawing of some parameter, or overall run with given experimental conditions).
- The method for calculating the error bars should be explained (closed form formula, call to a library function, bootstrap, etc.)
- The assumptions made should be given (e.g., Normally distributed errors).
- It should be clear whether the error bar is the standard deviation or the standard error
  of the mean.
- It is OK to report 1-sigma error bars, but one should state it. The authors should preferably report a 2-sigma error bar than state that they have a 96% CI, if the hypothesis of Normality of errors is not verified.
- For asymmetric distributions, the authors should be careful not to show in tables or figures symmetric error bars that would yield results that are out of range (e.g. negative error rates).
- If error bars are reported in tables or plots, The authors should explain in the text how they were calculated and reference the corresponding figures or tables in the text.

#### 8. Experiments Compute Resources

Question: For each experiment, does the paper provide sufficient information on the computer resources (type of compute workers, memory, time of execution) needed to reproduce the experiments?

Answer: [Yes]

Justification: Detailed in Section A.10.

#### Guidelines:

- The answer NA means that the paper does not include experiments.
- The paper should indicate the type of compute workers CPU or GPU, internal cluster, or cloud provider, including relevant memory and storage.
- The paper should provide the amount of compute required for each of the individual experimental runs as well as estimate the total compute.
- The paper should disclose whether the full research project required more compute than the experiments reported in the paper (e.g., preliminary or failed experiments that didn't make it into the paper).

#### 9. Code Of Ethics

Question: Does the research conducted in the paper conform, in every respect, with the NeurIPS Code of Ethics https://neurips.cc/public/EthicsGuidelines?

Answer: [Yes] Justification: Guidelines:

- The answer NA means that the authors have not reviewed the NeurIPS Code of Ethics.
- If the authors answer No, they should explain the special circumstances that require a
  deviation from the Code of Ethics.
- The authors should make sure to preserve anonymity (e.g., if there is a special consideration due to laws or regulations in their jurisdiction).

#### 10. Broader Impacts

Question: Does the paper discuss both potential positive societal impacts and negative societal impacts of the work performed?

Answer: [NA]

Justification: Generic algorithm for optimizing LLM training.

Guidelines:

- The answer NA means that there is no societal impact of the work performed.
- If the authors answer NA or No, they should explain why their work has no societal impact or why the paper does not address societal impact.
- Examples of negative societal impacts include potential malicious or unintended uses (e.g., disinformation, generating fake profiles, surveillance), fairness considerations (e.g., deployment of technologies that could make decisions that unfairly impact specific groups), privacy considerations, and security considerations.
- The conference expects that many papers will be foundational research and not tied to particular applications, let alone deployments. However, if there is a direct path to any negative applications, the authors should point it out. For example, it is legitimate to point out that an improvement in the quality of generative models could be used to generate deepfakes for disinformation. On the other hand, it is not needed to point out that a generic algorithm for optimizing neural networks could enable people to train models that generate Deepfakes faster.
- The authors should consider possible harms that could arise when the technology is being used as intended and functioning correctly, harms that could arise when the technology is being used as intended but gives incorrect results, and harms following from (intentional or unintentional) misuse of the technology.
- If there are negative societal impacts, the authors could also discuss possible mitigation strategies (e.g., gated release of models, providing defenses in addition to attacks, mechanisms for monitoring misuse, mechanisms to monitor how a system learns from feedback over time, improving the efficiency and accessibility of ML).

# 11. Safeguards

Question: Does the paper describe safeguards that have been put in place for responsible release of data or models that have a high risk for misuse (e.g., pretrained language models, image generators, or scraped datasets)?

Answer: [NA]

Justification: No such release artifacts.

Guidelines:

- The answer NA means that the paper poses no such risks.
- Released models that have a high risk for misuse or dual-use should be released with necessary safeguards to allow for controlled use of the model, for example by requiring

that users adhere to usage guidelines or restrictions to access the model or implementing safety filters.

- Datasets that have been scraped from the Internet could pose safety risks. The authors should describe how they avoided releasing unsafe images.
- We recognize that providing effective safeguards is challenging, and many papers do
  not require this, but we encourage authors to take this into account and make a best
  faith effort.

#### 12. Licenses for existing assets

Question: Are the creators or original owners of assets (e.g., code, data, models), used in the paper, properly credited and are the license and terms of use explicitly mentioned and properly respected?

Answer: [Yes]

Justification: Assets are properly credited.

Guidelines:

- The answer NA means that the paper does not use existing assets.
- The authors should cite the original paper that produced the code package or dataset.
- The authors should state which version of the asset is used and, if possible, include a URL.
- The name of the license (e.g., CC-BY 4.0) should be included for each asset.
- For scraped data from a particular source (e.g., website), the copyright and terms of service of that source should be provided.
- If assets are released, the license, copyright information, and terms of use in the package should be provided. For popular datasets, paperswithcode.com/datasets has curated licenses for some datasets. Their licensing guide can help determine the license of a dataset.
- For existing datasets that are re-packaged, both the original license and the license of the derived asset (if it has changed) should be provided.
- If this information is not available online, the authors are encouraged to reach out to the asset's creators.

## 13. New Assets

Question: Are new assets introduced in the paper well documented and is the documentation provided alongside the assets?

Answer: [NA]

Justification: No new assets released.

Guidelines:

- The answer NA means that the paper does not release new assets.
- Researchers should communicate the details of the dataset/code/model as part of their submissions via structured templates. This includes details about training, license, limitations, etc.
- The paper should discuss whether and how consent was obtained from people whose asset is used.
- At submission time, remember to anonymize your assets (if applicable). You can either create an anonymized URL or include an anonymized zip file.

# 14. Crowdsourcing and Research with Human Subjects

Question: For crowdsourcing experiments and research with human subjects, does the paper include the full text of instructions given to participants and screenshots, if applicable, as well as details about compensation (if any)?

Answer: [NA]

Justification: Does not involve crowdsourcing or research with human subjects.

Guidelines:

- The answer NA means that the paper does not involve crowdsourcing nor research with human subjects.
- Including this information in the supplemental material is fine, but if the main contribution of the paper involves human subjects, then as much detail as possible should be included in the main paper.
- According to the NeurIPS Code of Ethics, workers involved in data collection, curation, or other labor should be paid at least the minimum wage in the country of the data collector.

# 15. Institutional Review Board (IRB) Approvals or Equivalent for Research with Human Subjects

Question: Does the paper describe potential risks incurred by study participants, whether such risks were disclosed to the subjects, and whether Institutional Review Board (IRB) approvals (or an equivalent approval/review based on the requirements of your country or institution) were obtained?

Answer: [NA]

Justification: Does not involve crowdsourcing or research with human subjects. Guidelines:

- The answer NA means that the paper does not involve crowdsourcing nor research with human subjects.
- Depending on the country in which research is conducted, IRB approval (or equivalent) may be required for any human subjects research. If you obtained IRB approval, you should clearly state this in the paper.
- We recognize that the procedures for this may vary significantly between institutions and locations, and we expect authors to adhere to the NeurIPS Code of Ethics and the guidelines for their institution.
- For initial submissions, do not include any information that would break anonymity (if applicable), such as the institution conducting the review.