ReST-MCTS*: LLM Self-Training via Process Reward Guided Tree Search

Dan Zhang^{1*†}, Sining Zhoubian^{1*}, Ziniu Hu^{2*}, Yisong Yue², Yuxiao Dong¹, Jie Tang¹ ¹The Knowledge Engineering Group (KEG), Tsinghua University; ²California Institute of Technology {zd21,zbsn21}@mails.tsinghua.edu.cn

https://rest-mcts.github.io/

Abstract

Recent methodologies in LLM self-training mostly rely on LLM generating responses and filtering those with correct output answers as training data. This approach often yields a low-quality fine-tuning training set (e.g., incorrect plans or intermediate reasoning). In this paper, we develop a reinforced self-training approach, called **ReST-MCTS***, based on integrating process reward guidance with tree search MCTS^{*} for collecting higher-quality reasoning traces as well as per-step value to train policy and reward models. ReST-MCTS* circumvents the per-step manual annotation typically used to train process rewards by tree-search-based reinforcement learning: Given oracle final correct answers, ReST-MCTS* is able to infer the correct process rewards by estimating the probability this step can help lead to the correct answer. These inferred rewards serve dual purposes: they act as value targets for further refining the process reward model and also facilitate the selection of high-quality traces for policy model self-training. We first show that the treesearch policy in ReST-MCTS* achieves higher accuracy compared with prior LLM reasoning baselines such as Best-of-N and Tree-of-Thought, within the same search budget. We then show that by using traces searched by this tree-search policy as training data, we can continuously enhance the three language models for multiple iterations, and outperform other self-training algorithms such as ReSTEM and Self-Rewarding LM. We release all code at https://github.com/THUDM/ReST-MCTS.

1 Introduction

Large Language Models (LLMs) are mostly trained on human-generated data. But as we approach the point where most available high-quality human-produced text on the web has been crawled and used for LLM training [1], the research focus has shifted towards using LLM-generated content to conduct self-training [2; 3; 4; 5; 6; 7]. Similar to most Reinforcement Learning (RL) problems, LLM self-training requires a reward signal. Most existing reinforced self-improvement approaches (e.g., STaR [4], RFT [5], ReST^{EM} [6], V-STaR [7]) assume to have access to a ground-truth reward model (labels from supervised dataset, or a pre-trained reward model). These approaches use an LLM to generate multiple samples for each question, and assume the one that leads to high reward (correct solution) is the high-quality sample, and later train on these samples (hence self-training). Such procedures can be effective in improving LLM performance, in some cases solving reasoning tasks that the base LLM cannot otherwise solve [8; 9; 10].

However, a key limitation of the above procedure is that even if a reasoning trace results in a correct solution, it does not necessarily imply that the entire trace is accurate. LLMs often generate

38th Conference on Neural Information Processing Systems (NeurIPS 2024).

^{*}Equal contribution.

[†]Work done while DZ visited at Caltech.

Method	Reasoning Policy	Reward Guidance					
Mellou	Method	Value Label					
STaR [4] ReST ^{EM} [6] / RFT [5] / RPO [11]	CoT+Reflexion CoT	Final outcome reward annotated by ground-truth answer	X X				
Verify Step-by-Step [1]	Best-of-N	Per-step process reward annotated by human	~				
MATH-SHEPHERD [12] / pDPO [13]	Best-of-N	Per-step process reward inferred from random rollout	\checkmark				
TS-LLM [14]	MCTS	Per-step process reward inferred from TD- λ [15]	\checkmark				
V-STaR [7]	CoT	Final outcome reward generated by multi-iteration LLMs	\checkmark				
Self-Rewarding [16]	CoT	Final outcome reward generated and judged by LLMs	×				
ReST-MCTS* (Ours)	MCTS*	Per-step process reward inferred from tree search (MCTS*)	Multi-It				

Table 1: Key differences between existing self-improvement methods and our approach. Train refers to whether to train a reward model.

wrong or useless intermediate reasoning steps, while still finding the correct solution by chance [17]. Consequently, a self-training dataset can often contain many false positives — intermediate reasoning traces or plans are incorrect, but the final output is correct — which limits the final performance of LLM fine-tuning for complex reasoning tasks [18; 19]. One way to tackle this issue is to use a value function or reward model to verify reasoning traces for correctness (which then serves as a learning signal for self-training) [1; 12]. However, training a reliable reward model to verify every step in a reasoning trace generally depends on dense human-generated annotations (per reasoning step) [1], which does not scale well. Our research aims to address this gap by developing a novel approach that automates the acquisition of reliable reasoning traces while effectively utilizing reward signals for verification purposes. Our key research question is: **How can we automatically acquire high-quality reasoning traces and effectively process reward signals for verification and LLM self-training**?

In this paper, we propose ReST-MCTS^{*}, a framework for training LLMs using model-based RL training. Our proposed approach utilizes a modified Monte Carlo Tree Search (MCTS) algorithm as the reasoning policy, denoted MCTS^{*}, guided by a trained per-step process reward (value) model. A key aspect of our method is being able to automatically generate per-step labels for training per-step reward models, by performing a sufficient number of rollouts. This labeling process effectively filters out the subset of samples with the highest quality, without requiring additional human intervention. Table 1 summarizes the key distinctions between our approach and previous approaches. We validate experimentally that ReST-MCTS^{*} outperforms prior work in discovering good reasoning traces, such as Self-Consistency (SC) and Best-of-N (BoN) under the same search budget on the SciBench [20] and MATH [21] benchmarks, which consequently leads to improved self-training.

To summarize, our contributions are:

- We propose ReST-MCTS*, a self-training approach that generates process rewards searched by MCTS*. A key step is to automatically annotate the process reward of each intermediate node via sufficient times of rollouts, using MCTS*. We validate multiple reasoning benchmarks and find that ReST-MCTS* outperforms existing self-training approaches (e.g., ReST^{EM} and Self-Rewarding) as shown in Table 2 and reasoning policies (e.g., CoT and ToT) as shown in Table 4.
- The reward generator in ReST-MCTS* leads to a higher-quality process reward model compared to previous process reward generation techniques, e.g., MATH-SHEPHERD, as shown in Table 3.
- Given the same search budget, the search algorithm (MCTS*) in ReST-MCTS* achieves higher accuracy than Self-Consistency and Best-of-N, as shown in Figure 2.

2 Background on Reasoning & Self-Training

We follow the standard setup in LLM-based reasoning. We start with a policy, denoted by π , that is instantiated using a base LLM. Given an input problem Q, in the simplest case, π can generate an output sequence, or trace, of reasoning steps $(s_1, s_2, \dots, s_K) \sim \pi(\cdot|Q)$ by autoregressively predicting the next token. For simplicity, we assume a reasoning step comprises a single sentence (which itself comprises multiple tokens). We also assume the last output s_K is the final step. LLMs can also be prompted or conditioned to bias the generation along certain traces. For a prompt c, we can write the policy as $\pi(\cdot|Q, c)$. This idea was most famously used in chain-of-thought (CoT) [22]. **Self-Consistency (SC).** Self-Consistency [23] samples multiple reasoning traces from π and chooses the final answer that appears most frequently.

Tree-Search & Value Function. Another idea is to use tree-structured reasoning traces [24; 14], that branch from intermediate reasoning steps. One key issue in using a so-called tree-search reasoning algorithm is the need to have a value function to guide the otherwise combinatorially large search process [14]. Two common value functions include Outcome Reward Models (ORMs) [25], which are trained only on the correctness of the final answer, and Process Reward Models (PRMs) [1], which are trained on the correctness of each reasoning step. We assume r_{s_k} is the PRM's output sigmoid score at *k*-th step. Our ReST-MCTS* approach uses tree-search to automatically learn a good PRM.

Best-of-N. As an alternative to Self-Consistency, one can also use a learned value function (PRM or ORM) to select the reasoning trace with the highest value [1].

Self-Training. At a high level, there are two steps to self-training [6; 12]. The first step is generation, where we sample multiple reasoning traces using π (in our case, tree-structured traces). The second step is improvement, where a learning signal is constructed on the reasoning traces, which is then used to fine-tune π . The process can repeat for multiple iterations.

Limitation of Prior Works. The main challenge in doing reliable self-training is the construction of a useful learning signal. Ideally, one would want a dense learning signal on the correctness of every intermediate reasoning step, which is given by a PRM. Otherwise, with sparse learning signals, one suffers from a credit assignment similar to that in reinforcement learning. Historically, the main challenge with learning a PRM is the lack of supervised annotations per reasoning step. This is the principal challenge that our ReST-MCTS* approach seeks to overcome. We describe detailed preliminaries in Appendix A.

3 The ReST-MCTS* Method

Our approach, ReST-MCTS*, is outlined in Figure 1 and developed using four main components.

- MCTS* which performs a tree search with sufficient rollout time under the guidance of the PRM.
- Process Reward Model (PRM) which evaluates any partial solution's quality and guides MCTS*.
- **Policy Model** which generates multiple intermediate reasoning steps for each question.
- LLM Self-Training, which uses MCTS* to collect reasoning traces, trains policy model on positive samples, and trains process reward model on all generated traces.

3.1 Search-based Reasoning Policy for LLM

Value v_k for a Partial Solution. The value (process) reward v_k of the partial solution $p_k = [s_1, s_2, \dots, s_k]$ should satisfy the following basic qualities:

- Limited range: v_k is constrained within a specific range. This restriction ensures that the values of v_k are bounded and do not exceed a certain limit.
- Reflecting probability of correctness: v_k reflects the probability that a partial solution is a complete and correct answer. Higher values of v_k indicate better quality or a higher likelihood of being closer to a correct answer.
- Reflecting correctness and contribution of solution steps: v_k incorporates both the correctness and contribution of each solution step. When starting from a partial solution, a correct next step should result in a higher v_k compared to false ones. Additionally, a step that makes more correct deductions toward the final answer should lead to a higher v_k value. This property ensures that v_k captures the incremental progress made towards the correct solution and rewards steps that contribute to the overall correctness of the solution.

Reasoning Distance m_k for a Partial Solution. To estimate the progress of a solution step, we define the reasoning distance m_k of p_k as the minimum reasoning steps a policy model requires to reach the correct answer, starting from p_k . Reasoning distance reflects the progress made as well as the difficulty for a policy to figure out a correct answer based on current steps, thus it can be further

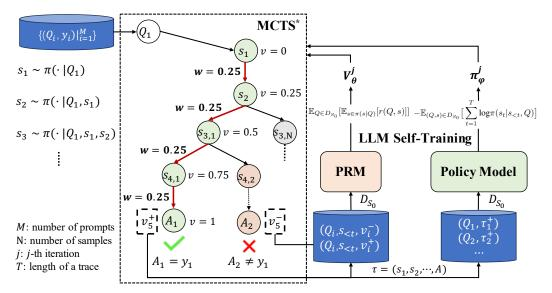


Figure 1: The left part presents the process of inferring process rewards and how we conduct process reward guide tree-search. The right part denotes the self-training of both the process reward model and the policy model.

used to evaluate the quality of p_k . However, we point out that m_k can not be directly calculated. It is more like a hidden variable that can be estimated by performing simulations or trace sampling starting from p_k and finding the actual minimum steps used to discover the correct answer.

Weighted Reward w_{s_k} for a Single Step. Based on the desired qualities for evaluating partial solutions, we introduce the concept of a weighted reward to reflect the quality of the current step s_k , denoted as w_{s_k} . Based on the common PRM reward r_{s_k} , w_{s_k} further incorporates the reasoning distance m_k as a weight factor, reflecting the incremental progress s_k makes.

Representations for Quality Value and Weighted Reward. To determine the quality value v_k of a partial solution at step k, we incorporate the previous quality value and the weighted reward of the current step. By considering the previous quality value, we account for the cumulative progress and correctness achieved up to the preceding step. Therefore, the v_k can be iteratively updated as:

$$v_{k} = \begin{cases} 0, & k = 0\\ max(v_{k-1} + w_{s_{k}}, 0), & else \end{cases}$$
(1)

The weighted reward w_{s_k} of the current step provides a measure of the quality and contribution of that specific step towards the overall solution. Based on m_k (where $m_k = K - k$ and K is the total number of reasoning steps of a solution s), previous quality value v_{k-1} , and r_{s_k} in MATH-SHEPHERD [12], we can update the definition of the weighted reward w_{s_k} iteratively as follows:

$$w_{s_k} = \frac{1 - v_{k-1}}{m_k + 1} (1 - 2r_{s_k}), \quad k = 1, 2, \cdots$$
(2)

As k increases, m_k decreases, indicating that fewer reasoning steps are needed to reach the correct answer. This leads to a higher weight placed on the weighted reward of the current step. We can also derive that w_{s_k} and v_k satisfy the expected boundedness shown in the theorem below.

Theorem 1 (Boundedness of w_{s_k} and v_k). If r_{s_k} is a sigmoid score ranged between [0, 1], then w_{s_k} and v_k defined as above satisfy following boundedness: $w_{s_k} \leq 1 - v_{k-1}$, $v_k \in [0, 1]$.

Derivation. Please refer to the detailed derivation in Appendix B.1.

Therefore, we can conclude that w_{s_k} and v_k has following properties that match our expectations:

Observation 1. If a reasoning route starting from p_k requires more steps to get to the correct answer, then the single-step weighted reward w_{s_k} is lower.

Observation 2. w_{s_k} decreases as the PRM's predicted sigmoid score r_{s_k} rises. Thus, w_{s_k} has a positive correlation with the PRM's prediction of a step's correctness.

Observation 3. $v_k \to 1 \iff r_{s_k} \to 0$, $m_k = 0$, *i.e.* v_k converges to upper bound 1 only when s_k reaches the correct answer.

Based on the features of v_k and w_{s_k} , we can directly predict the quality value of partial solutions and guide search once we have a precise PRM and accurate prediction of m_k . In our approach, instead of separately training models to predict r_{s_k} and m_k , we simply train a process reward model V_{θ} to predict v_k , serving as a variant of common PRM. With reward incorporated in the calculation of v_k , there is no need to separately train a reward model, saving considerable effort for answer selection.

Process Reward Model Guided Tree Search MCTS*. Tree search methods like [24] and [26] require a value function and outcome reward model r_{ϕ} to prune branches, evaluate final solutions and backup value. However, using ORM to evaluate final solutions and backpropagate means every search trace must be completely generated, which is costly and inefficient. Recent work [14] suggests using a learned LLM value function in MCTS so the backup process can happen in the intermediate step, without the need for complete generations. Their work greatly improves search efficiency but still relies on an ORM to select the final answer. Drawing inspiration from these works, we further propose a new variant of MCTS, namely MCTS*, which uses quality value v_k as a value target for a trained LLM-based process reward model and guidance for MCTS as well.

Given the above properties, we can directly use the process reward model V_{θ} to evaluate the quality of any partial solution, select, and backpropagate in intermediate nodes. Aside from the use of quality value, we also incorporate a special Monte Carlo rollout method and self-critic mechanism to enhance efficiency and precision, which are explained detailedly in Appendix C.1. We express MCTS* as an algorithm that comprises four main stages in each iteration, namely node selection, thought expansion, greedy MC rollout, and value backpropagation. Similar to common MCTS settings, the algorithm runs on a search tree T_q for each single science reasoning question q. Every tree node C represents a series of thoughts or steps, where a partial solution p_C , number of visits n_C , and corresponding quality value v_C are recorded. For simplicity, we denote each node as a tuple $C = (p_C, n_C, v_C)$. An overall pseudo-code for MCTS* is presented in Algorithm 2.

3.2 Self-Training Pipeline

As shown in Figure 1, based on the proposed tree search algorithm MCTS^{*}, we perform selfimprovement on the reasoning policy and process reward model. After initialization of the policy π and process reward model V_{θ} , we iteratively employ them and utilize the search tree T_q generated in the process to generate high-quality solutions for specific science or math questions and conduct a self-improvement process, called ReST-MCTS^{*}. Our work draws inspiration from the MuZero [20] framework and applies it to the training of LLMs which we term "MuZero-style learning of LLMs".

Instruction Generation. In this stage, initialization starts from an original dataset D_0 for the training process reward model V_{θ} .

• Collect process reward for process reward model. The extraction of new value data is relatively more complex, we derive the target quality value of partial solutions of every tree node near a correct reasoning path on the pruned search tree T'_q . We first calculate m_k for every tree node C that is on at least one correct reasoning trace (including the root) according to its minimum reasoning steps required to get to a correct answer in T'_q . Then, we use the hard estimation in Eq. (11) in [12] to calculate r_{s_k} , i.e. $r_{s_k} = 1 - r_{s_k}^{\text{HE}}$, which means a reasoning step is considered correct if it can reach a correct answer in T'_q . Using m_k and r_{s_k} , we are able to derive the value of the partial solution of every node on or near one correct trace and a relevant forward step s_k , we can derive the value v_k using Eq. (1) and weighted reward w_k using Eq. (2), with m_k set to the same as m_{k-1} if $r^{\text{HE}}_{s_k} = 0$ in Eq. (11). A concrete and detailed example of this inferring process is shown in Figure 3. We update all these rewards and values starting from the root and collect all (Q, p, v) pairs to form D_{V_i} in *i*-th iteration, which is used for training a process reward model in the next iteration. • Collect reasoning traces for policy model. As shown in Figure 4, the search process produces a search tree T_q , consisting of multiple reasoning traces. We first prune all the unfinished branches (branches that do not reach a final answer). Then we verify other traces' final answers acquired in the tree search according to their correctness through simple string matching or LLM judging and select the correct solutions. These verified reasoning traces, as $D_{G_i(A_j=a^*)|_{j=1}^N}$ (where N is the number of sampling solutions, A_j is the *j*-th solution, and a^* is the final correct answer) in *i*-th iteration, are then used for extracting new training data for policy self-improvement. This process is followed by Eq. (13) ($i \ge 1$) to execute the policy self-training.

Mutual Self-training for Process Reward Model and Policy Model. Compared to previous work like ReST^{EM} [6], which only concerns self-training for the policy and demonstrates that the policy can improve by iteratively generating new traces and learning from the high-reward ones generated by itself, our work simultaneously improves the process reward model and policy model self-training. With the process reward model's training set D_{V_0} initialized and new problem set D_G given, we can start the iterative self-training process upon V_{θ} and π . We use π to perform MCTS* and generate solutions for D_G , with implement details illustrated in Section 3.1. In the *i*-th ($i = 1, 2, \cdots$) iteration, we train V_{θ} with $D_{V_{i-1}}$ to obtain V_i and train policy model $\pi_{S_{i-1}}$ on D_{G_i} to generate new generator π_{S_i} . At the same time, D_{G_i} drives the update of V_i to V_{i+1} . We present iterative self-training that the process reward model and policy model complement each other in Algorithm 1.

Algorithm 1: Mutual self-training ReST-MCTS* for value model and policy model.

Input: base LLM π , original dataset for policy model D_{S_0} , original dataset for value model D_0 , new problem set D_G , number of solutions N, j-th solution A_j , correct solution a^* , value model V_{θ} , weighted value function w, quality value function v, number of iterations T.

1: $\pi_{S_0} \leftarrow \text{SFT}(\pi, D_{S_0}) // \text{fine-tune generator}$

2: $D_{V_0} \leftarrow \text{generate_value_data}(D_0, w, v) // \text{ initialize train set for value model}$

3: $V_0 \leftarrow \text{train_value_model}(V_{\theta}, D_{V_0}) // \text{ initialize value model}$

4: **for**
$$i = 1$$
 to *T* **do**

- 5: $D_{G_i} \leftarrow \text{generate_policy_data}(\pi_{S_{i-1}}, V_{i-1} \text{ guided MCTS}^*, D_G, N) // \text{generate synthetic data for policy model}$
- 6: **for** j = 1 to *N* **do**
- 7: $D_{G_i(A_j=a^*)} \leftarrow label_correctness(D_{G_i}) // match and select correct solutions$ 8: end for
- 9: $\pi_{S_i} \leftarrow \operatorname{SFT}(\pi_{S_{i-1}}, D_{G_i(A_j = a^*)|_{j=1}^N}) / / \text{ self-training policy model}$
- 10: $D_{V_i} \leftarrow \text{extract_value_data}(D_{G_i})$ // collect process reward and extract value data
- 11: $V_i \leftarrow \text{train_value_model}(V_{i-1}, D_{V_i}) // \text{ self-training value model}$

12: end for

Output: π_{S_T}, V_T

4 Experiments

We validate ReST-MCTS* from three perspectives:

• Self-Training approaches which use generated samples and evaluated for multiple iterations, such as ReST^{EM} and Self-Rewarding, on in-distribution and out-of-distribution benchmarks under three LLM backbones, as shown in Table 2. ReST-MCTS^{*} outperforms existing approaches in each iteration and continuously self-improves with the data it generates.

• **Process reward models** which are compared with the state-of-the-art techniques, such as MATH-SHEPHERD (MS) and SC + MS on GSM8K and MATH500, as shown in Table 3. Results indicate that the ReST-MCTS* learns a good PRM and our reward model implements higher accuracy.

• **Tree-Search policy** which are compared on college-level scientific reasoning benchmark under three LLMs, such as CoT and ToT, as shown in Table 4. We also evaluated under the same search budget on MATH and SciBench, such as SC and Best-of-N, as shown in Figure 2. Results show the ReST-MCTS* significantly outperforms other baselines despite insufficient budget.

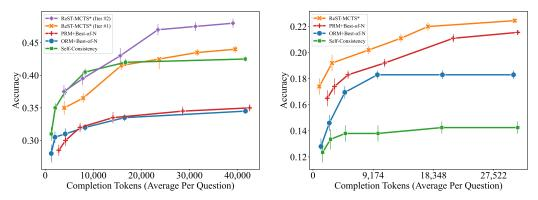
Table 2: Primary results by training both policy and value model for multiple iterations. For each backbone, different self-training approaches are conducted separately. This means each approach has its own generated train data and corresponding reward (value) model. Our evaluation is zero-shot only, the few-shot baseline only serves as a comparison.

Model	Self-Training Methods	MATH	$GPQA_{\texttt{Diamond}}$	CEval-Hard	Ave.				
	0th iteration (zero-shot)	20.76	27.27	26.32	24.78				
	0th iteration (few-shot)	30.00	31.31	25.66	28.99				
	(Below are fine-tuned from model of previous iteration with self-generated traces)								
LL MA 2 OD Loss of	w/ ReST ^{EM} (1st iteration)	30.84	26.77	21.05	26.22				
LLaMA-3-8B-Instruct	w/ Self-Rewarding (1st iteration)	30.34	26.26	25.66	27.42				
	w/ ReST-MCTS* (1st iteration)	31.42	24.24	26.97	27.55				
	w/ ReST ^{EM} (2nd iteration)	33.52	25.25	21.71	26.83				
	w/ Self-Rewarding (2nd iteration)	33.89	26.26	23.03	27.73				
	w/ ReST-MCTS* (2nd iteration)	34.28	27.78	25.00	29.02				
	0th iteration (zero-shot)	29.34	27.78	9.87	22.33				
	0th iteration (few-shot)	28.28	29.29	9.21	22.26				
	(Below are fine-tuned from model of previous iteration with self-generated traces)								
Mistral-7B: MetaMATH	w/ ReST ^{EM} (1st iteration)	23.84	26.26	20.39	23.50				
Misuai-/D. MetaMAIn	w/ Self-Rewarding (1st iteration)	25.70	27.78	19.74	24.40				
	w/ ReST-MCTS* (1st iteration)	31.06	26.26	17.11	24.81				
	w/ ReST ^{EM} (2nd iteration)	23.86	26.26	22.37	24.16				
	w/ Self-Rewarding (2nd iteration)	23.90	26.77	25.00	25.22				
	w/ ReST-MCTS* (2nd iteration)	24.40	28.79	26.32	26.50				
	0th iteration	25.18	23.74	51.97	33.63				
	(Below are fine-tuned from model of previous iteration with self-generated traces)								
	w/ ReST ^{EM} (1st iteration)	22.72	24.75	51.32	32.93				
SciGLM-6B	w/ Self-Rewarding (1st iteration)	22.50	26.26	47.37	32.04				
	w/ ReST-MCTS* (1st iteration)	24.86	25.25	51.32	33.81				
	w/ ReST ^{EM} (2nd iteration)	25.86	25.25	48.68	33.27				
	w/ Self-Rewarding (2nd iteration)	23.86	28.79	48.03	33.56				
	w/ ReST-MCTS* (2nd iteration)	23.90	31.82	51.97	35.90				

4.1 Initialization of Value Model

To obtain accurate feedback from the environment, we build the value model's initial train set D_{V_0} from a set of selected science or math questions D_0 using process reward (value) inference, with no human labeling process required. Then, we finetune the ChatGLM3-6B [27; 28] and Mistral-7B [29] model on this dataset, respectively, obtaining initial value models that, as variants of PRM, guide the LLM tree search for higher-quality solutions upon both math and science questions.

Fine-grained dataset for science and math. Aiming to gather value train data for science, we integrate questions of a lean science dataset D_{sci} within SciInstruct [10] into D_0 . This dataset consists of 11,554 questions, where each question is paired with a correct step-by-step solution. For each question $q^{(i)}(i = 1, 2, \dots, N)$ and corresponding solution $s^{(i)} = s_{1,2,\dots,K_i}^{(i)}$ in D_{sci} , we extract all partial solutions to form samples $d_k^{(i)} = [q^{(i)}, s_{1,2,\dots,k}^{(i)}(p_k^{(i)})](k = 1, 2, \dots, K_i)$. To make the value model distinguish false steps, we also employ a LLM policy (ChatGLM2) that is basically incompetent for reasoning tasks of this difficulty to generate single steps $s_{k+1}^{(i)'}$ given $q^{(i)}$ and $p_k^{(i)}$, obtaining new partial solutions $p_{k+1}^{(i)'} = [s_{1,2,\dots,k}^{(i)}, s_{k+1}^{(i)'}]$ and new samples $d_{k,j}^{(i)} = [q^{(i)}, s_{1,2,\dots,k}^{(i)'}, s_{k+1,j}^{(i)'}](j = 1, 2, 3)$. For simplicity, the generated steps are regarded as incorrect. In total, we collect 473.4k samples for training the initial value model. Afterward, we derive target quality values for all samples $d_{k,j}^{(i)}$ and $d_k^{(i)}$ and use them to construct D_{V_0} , which is illustrated in Appendix B.1. We adopt an alternative method to generate value train data for math, as shown in Appendix B.1.



(a) Self-training of value model on MATH.(b) Comparison of value model on SciBench.Figure 2: Accuracy of different searches on MATH and SciBench with varied sampling budget.

Table 3: Accuracy of different verifiers on GSM8K test set and MATH500. SC: Self-Consistency, MS: MATH-SHEPHERD. Verification is based on 256 outputs.

Models	Dataset	SC ORM	SC+ORM	MS	SC + MS	SC + ReST-MCTS* (Value)
Mistral-7B: MetaMATH	GSM8K	83.9 86.2	86.6	87.1	86.3	87.5
	MATH500	35.1 36.4	38.0	37.3	38.3	39.0

4.2 Evaluating Self-Improvement of ReST-MCTS*

In order to thoroughly examine the influence of ReST-MCTS^{*} self-training on varied backbones, we execute 2 iterations of self-training and compare two representative self-training approaches, ReST^{EM}, which compares outcome reward with ground-truth answer, and Self-Rewarding, which judges outcome reward by LLMs, upon 3 different base models, namely LLaMA-3-8B-Instruct [30], Mistral-7B: MetaMATH [29; 31] and SciGLM-6B [10]. Primary results are shown in Table 2. Concerning the dataset for sample generation, since we are primarily interested in the continuous improvement ability of ReST-MCTS^{*} in a specific domain, we mainly include math questions in the dataset. For simplicity, we use the same dataset D_G in each iteration. It involves questions selected from a train set of well-known benchmarks including MATH, GSM8K, and TheoremQA [32]. With the policy and value model trained simultaneously on samples generated from D_G , we observe that our self-training paradigm enables continuous enhancement of the capabilities of both models on in-distribution and out-of-distribution benchmarks, regardless of which backbone is used.

• Iterative performance improvement on policy model. Previous LLM self-training approaches mostly rely on the generating responses of LLM and assume each question with the correct solution is a high-quality sample while the intermediate reasoning steps are wrong or useless in many cases. Therefore, we compare the ReST-MCTS* with recent self-training paradigms by generating new samples under different reward (value) supervision strategies. For ReST^{EM} and Self-Rewarding, the default sampling strategy is generating CoT data, with generated data refined according to ground truth or reward provided by the policy, respectively. In comparison, ReST-MCTS* generates data samples via MCTS*, with data refined referring to quality value and ground truth. The results in Table 2 show that all three backbones can be continuously self-improved by data generated by itself, using ReST-MCTS* as a paradigm. ReST-MCTS* significantly outperforms previous self-training methods ReST^{EM} and Self-Rewarding basically in each iteration. This means the ReST-MCTS* can screen out self-generated data of higher quality for better self-improvement.

• Iterative performance improvement on reward model. We also compare how our iterative trained policy and value model can improve the overall search results under the same token usage on the test set of MATH [33]. See implementation details in Appendix E.3. We show results in Figure 2 (a), where ReST-MCTS* (Iter #1) greatly outperforms most baselines but does not completely surpass Self-Consistency. In comparison, after more iterations of self-training, verification based on the enhanced value model basically outperforms Self-Consistency on every point, achieving the highest accuracy of 48.5% that significantly exceeds the 42.5% of Self-Consistency. This indicates the effectiveness of our self-training pipeline.

Models	Subject	Chemistry			Physics			Math		All		
litodello	Method	atkins	chemmc	quan	matter	fund	class	thermo	diff	stat	calc	Ave.
GLM4	CoT	11.21	23.07	8.82	4.08	19.44	2.12	7.46	10.00	12.00	28.57	12.68
	ToT	11.21	23.07	8.82	12.24	22.22	6.38	5.97	12.00	25.33	30.95	15.82
	ReST-MCTS*	13.08	28.20	14.70	8.16	22.22	4.25	7.46	12.00	26.66	30.95	16.77
GPT-3.5-turbo	CoT	5.60	7.69	5.88	6.12	6.94	2.12	2.98	4.00	16.00	11.90	6.92
	ToT	8.41	12.82	11.76	6.12	11.11	0.00	0.00	10.00	18.66	9.52	8.44
	ReST-MCTS*	5.60	12.82	11.76	6.12	6.94	8.51	2.98	10.00	24.00	11.90	10.06
LLaMA2-13B-Chat	CoT	2.80	2.56	2.94	2.04	2.77	2.12	0.00	2.00	2.66	2.38	2.23
	ToT	0.93	5.12	2.94	4.08	2.77	0.00	1.49	0.00	4.00	2.38	2.37
	ReST-MCTS*	0.93	5.12	2.94	2.04	4.16	2.12	0.00	4.00	5.53	2.38	2.90

Table 4: Overall performance comparison with representative models on SciBench.

4.3 Evaluating Reward Guidance and Reasoning Policy of ReST-MCTS*

Our main hypothesis in this paper is that a better search policy getting higher-quality traces can improve self-training. In this section, we mainly focus on whether our process reward guided MCTS* can gain improvement to get better samples over different reasoning tasks. We first evaluate the effectiveness of the value model itself standalone in Table 3 and then evaluate the performance of different reasoning policies in Table 4.

Performance Comparison of Various Verification Models. As [1] suggested, different value models or reward models vary in accuracy and fineness. We perform tests on the questions of the GSM8K and MATH500 using multiple reward models and verification methods. It is worth noting that we include the same experiment settings of MATH-SHEPHERD (MS) [12] as a comparison since it also adopts an automatic train data generation method for reward models. For SC+ReST-MCTS*, we utilize the same CoT-based sampling strategy as MS, except that SC is performed according to our own value model's output rather than the reward model of MS, which makes this a direct comparison of different reward model training approaches. We record the model accuracy of Mistral-7B: MetaMATH on the selected test set, which is as shown in Table 3. Results indicate that compared to MS and SC+MS, SC+ReST-MCTS* (Value) exhibits higher improvement in solution accuracy on both GSM8K and MATH. This confirms the effectiveness of our value model, further indicating that our definitions of quality value and weighted reward are valid or possibly even better.

Performance Comparison under the Same Search Budget. Though the MCTS-based search methods demonstrate significant improvement in model performance, they often require a considerable amount of token input and completion, which makes it quite costly in some circumstances. Therefore, we conduct more experiments to investigate the relationship between search token budget and model performance on science questions selected from SciBench comparing ReST-MCTS* and the same baselines employed for MATH, which are elaborated in Appendix E.3. Since our self-training procedure is primarily conducted on math data, so we do not consider the effects of self-training in this case. However, we point out that this can still be further investigated as a study of transfer learning for self-training paradigms. Figure 2 (b) shows the accuracy of different approaches on SciBench when the completion budget changes. Results indicate that the ReST-MCTS* greatly outperforms other baselines despite insufficient budget. We notice that although CoT-based methods can improve greatly by increasing the sample budget, they tend to quickly converge to a limited accuracy, which is not as satisfying as the ReST-MCTS*.

Performance Comparison of Different Reasoning Policies on Benchmarks. To evaluate the effectiveness of ReST-MCTS*, we perform benchmark experiments on SciBench [34] in Tabel 4 and SciEval [35] in Table 8. All benchmark setups are illustrated in Appendix E.2. For the backbone of models, large-scale models GLM4 and GPT-3.5-turbo (both API), as well as a small-scale model LLaMA2-13B-Chat are included. As shown in Table 4, with the experiment repeated for 2 times, we report the average accuracy scores (%) of 3 methods on 10 subjects. Concerning overall accuracy, the ReST-MCTS* outperforms other baselines for all 3 models, with GLM4 improved over 4.0% and GPT-3.5-turbo over 3.1%. On specific subjects such as chemmc, quan, and stat, the ReST-MCTS* achieves significant improvement over 5.0%, indicating its great potential in discovering accurate solutions. Besides, we notice that our ToT baseline also performs well on many subjects, sometimes even surpassing ReST-MCTS*. This reflects that our value model can provide appropriate guidance for tree-search-based methods. We also discovered that for LLaMA2-13B-Chat, the improvement is not very prominent. This reveals that small-scale policies may face difficulties when adopting complex tree search approaches since their capability for step-wise inference is relatively low.

5 Related Work

5.1 Large Language Model Training

Large Language Models (LLMs) [36; 37; 38] have emerged as a notable success in various natural language tasks. Recent studies focus on improving the reasoning capabilities of LLMs, including collecting high-quality or larger domain-specific data [39; 40; 41; 42; 10; 43], designing elaborate prompting [22; 44; 45; 46], or training supervised learning [10; 31; 32; 47] or reinforcement learning (RL) [48; 49; 50; 16]. When LLMs are trained with the RL algorithm, the generation of LLMs can be naturally expressed as the Markov Decision Process (MDP) and optimized for specific objectives. According to this formula, InstructGPT [51] has achieved remarkable success in optimizing LLMs to align human preferences by utilizing RL from Human Feedback (RLHF) [52]. RLAIF then uses AI feedback to extend RL from human feedback [53]. Our work aims to propose an LLM self-training method via process rewards guided tree search.

5.2 Large Language Model Reasoning

LLM reasoning algorithms include prompt-based chain-of-thought (CoT) [22], planning-based represented by tree-of-thought (ToT) [24]. Scientific reasoning has several categories to mine the potential of existing large language models, resulting from different performances for problemsolving. Previous studies have attempted to outperform the direct generation. For example, in this paper [54], an approach for generating solutions in a step-by-step manner is proposed, another model or function is used to select the top-ranked answers, and hallucination is avoided by limiting the output to a narrower set. [55] presents a maieutic prompting inference method, which can generate abductive explanations of various hypotheses explained by recursion, eliminate contradicting candidates, and achieve logically consistent reasoning. Chain-of-thoughts (CoT) [22] imitates the thought process like humans to provide step-by-step solutions given a question. Self-Consistency CoT [23] improves the reliability and Self-Consistency of answers by sampling multiple interpretations from LM and then selecting the final answer that appears most frequently. Tree-of-Thoughts (ToT) [24] further generalizes the CoT methodology by considering multiple different reasoning paths in the tree and exploring coherent units of thought to execute thoughtful decision-making. In our work, we benchmark hard science reasoning tasks against [22; 24; 34; 35].

6 Conclusion

In this paper, we propose ReST-MCTS^{*}, self-training both policy and process reward model by high-quality samples generated by reward guided tree search. Inferred rewards from the previous iteration are able to refine the process reward model and self-train the policy model with high-quality traces. Experimental results show that the ReST-MCTS^{*} outperforms other self-training paradigms and achieves higher accuracy than previous reasoning baselines under the same search budget.

Limitation: We discussed limitation in detail at Section H in Appendix. In summary, we need to show the ReST-MCTS* can generalize to other reasoning tasks outside of math (like coding, agent, etc); and tasks without ground-truth (dialogue, SWE-Bench [56], etc). We also need to scale up the proposed value model and further improve the data filtering techniques. One potential idea is to incorporate online RL algorithms that can help perform better self-training for value models and policy models.

Acknowledgments

Dan and Sining would like to thank Zhipu AI for sponsoring the computation resources used in this work. Yisong is supported in part by NSF #1918655. Yuxiao and Jie are supported in part by the NSFC 62276148, NSFC for Distinguished Young Scholar 62425601, a research fund from Zhipu, New Cornerstone Science Foundation through the XPLORER PRIZE and Tsinghua University (Department of Computer Science and Technology) - Siemens Ltd., China Joint Research Center for Industrial Intelligence and Internet of Things (JCIIOT). Corresponding authors: Yisong Yue, Yuxiao Dong, and Jie Tang.

References

- [1] Hunter Lightman, Vineet Kosaraju, Yura Burda, Harri Edwards, Bowen Baker, Teddy Lee, Jan Leike, John Schulman, Ilya Sutskever, and Karl Cobbe. Let's verify step by step. *arXiv preprint arXiv:2305.20050*, 2023.
- [2] Yuntao Bai, Saurav Kadavath, Sandipan Kundu, Amanda Askell, Jackson Kernion, Andy Jones, Anna Chen, Anna Goldie, Azalia Mirhoseini, Cameron McKinnon, Carol Chen, Catherine Olsson, Christopher Olah, Danny Hernandez, Dawn Drain, Deep Ganguli, Dustin Li, Eli Tran-Johnson, Ethan Perez, Jamie Kerr, Jared Mueller, Jeffrey Ladish, Joshua Landau, Kamal Ndousse, Kamile Lukosiute, Liane Lovitt, Michael Sellitto, Nelson Elhage, Nicholas Schiefer, Noemí Mercado, Nova DasSarma, Robert Lasenby, Robin Larson, Sam Ringer, Scott Johnston, Shauna Kravec, Sheer El Showk, Stanislav Fort, Tamera Lanham, Timothy Telleen-Lawton, Tom Conerly, Tom Henighan, Tristan Hume, Samuel R. Bowman, Zac Hatfield-Dodds, Ben Mann, Dario Amodei, Nicholas Joseph, Sam McCandlish, Tom Brown, and Jared Kaplan. Constitutional AI: harmlessness from AI feedback. *CoRR*, abs/2212.08073, 2022.
- [3] Zixiang Chen, Yihe Deng, Huizhuo Yuan, Kaixuan Ji, and Quanquan Gu. Self-play fine-tuning converts weak language models to strong language models. *CoRR*, abs/2401.01335, 2024.
- [4] Eric Zelikman, Yuhuai Wu, Jesse Mu, and Noah Goodman. Star: Bootstrapping reasoning with reasoning. *Advances in Neural Information Processing Systems*, 35:15476–15488, 2022.
- [5] Zheng Yuan, Hongyi Yuan, Chengpeng Li, Guanting Dong, Chuanqi Tan, and Chang Zhou. Scaling relationship on learning mathematical reasoning with large language models. *arXiv* preprint arXiv:2308.01825, 2023.
- [6] Avi Singh, John D Co-Reyes, Rishabh Agarwal, Ankesh Anand, Piyush Patil, Peter J Liu, James Harrison, Jaehoon Lee, Kelvin Xu, Aaron Parisi, et al. Beyond human data: Scaling self-training for problem-solving with language models. *arXiv preprint arXiv:2312.06585*, 2023.
- [7] Arian Hosseini, Xingdi Yuan, Nikolay Malkin, Aaron Courville, Alessandro Sordoni, and Rishabh Agarwal. V-star: Training verifiers for self-taught reasoners. *arXiv preprint arXiv:2402.06457*, 2024.
- [8] Mark Chen, Jerry Tworek, Heewoo Jun, Qiming Yuan, Henrique Ponde de Oliveira Pinto, Jared Kaplan, Harri Edwards, Yuri Burda, Nicholas Joseph, Greg Brockman, et al. Evaluating large language models trained on code. *arXiv preprint arXiv:2107.03374*, 2021.
- [9] Yujia Li, David Choi, Junyoung Chung, Nate Kushman, Julian Schrittwieser, Rémi Leblond, Tom Eccles, James Keeling, Felix Gimeno, Agustin Dal Lago, et al. Competition-level code generation with alphacode. *Science*, 378(6624):1092–1097, 2022.
- [10] Dan Zhang, Ziniu Hu, Sining Zhoubian, Zhengxiao Du, Kaiyu Yang, Zihan Wang, Yisong Yue, Yuxiao Dong, and Jie Tang. Sciglm: Training scientific language models with self-reflective instruction annotation and tuning. arXiv preprint arXiv:2401.07950, 2024.
- [11] Richard Yuanzhe Pang, Weizhe Yuan, Kyunghyun Cho, He He, Sainbayar Sukhbaatar, and Jason Weston. Iterative reasoning preference optimization. *arXiv preprint arXiv:2404.19733*, 2024.
- [12] Peiyi Wang, Lei Li, Zhihong Shao, RX Xu, Damai Dai, Yifei Li, Deli Chen, Y Wu, and Zhifang Sui. Math-shepherd: A label-free step-by-step verifier for llms in mathematical reasoning. arXiv preprint arXiv:2312.08935, 2023.
- [13] Fangkai Jiao, Chengwei Qin, Zhengyuan Liu, Nancy F Chen, and Shafiq Joty. Learning planning-based reasoning by trajectories collection and process reward synthesizing. *arXiv* preprint arXiv:2402.00658, 2024.
- [14] Xidong Feng, Ziyu Wan, Muning Wen, Ying Wen, Weinan Zhang, and Jun Wang. Alphazerolike tree-search can guide large language model decoding and training. *arXiv preprint arXiv:2309.17179*, 2023.

- [15] Richard S Sutton. Learning to predict by the methods of temporal differences. *Machine learning*, 3:9–44, 1988.
- [16] Weizhe Yuan, Richard Yuanzhe Pang, Kyunghyun Cho, Sainbayar Sukhbaatar, Jing Xu, and Jason Weston. Self-rewarding language models. arXiv preprint arXiv:2401.10020, 2024.
- [17] Tamera Lanham, Anna Chen, Ansh Radhakrishnan, Benoit Steiner, Carson Denison, Danny Hernandez, Dustin Li, Esin Durmus, Evan Hubinger, Jackson Kernion, et al. Measuring faithfulness in chain-of-thought reasoning. *arXiv preprint arXiv:2307.13702*, 2023.
- [18] Mengzhou Xia, Sadhika Malladi, Suchin Gururangan, Sanjeev Arora, and Danqi Chen. Less: Selecting influential data for targeted instruction tuning. arXiv preprint arXiv:2402.04333, 2024.
- [19] Chunting Zhou, Pengfei Liu, Puxin Xu, Srinivasan Iyer, Jiao Sun, Yuning Mao, Xuezhe Ma, Avia Efrat, Ping Yu, Lili Yu, et al. Lima: Less is more for alignment. Advances in Neural Information Processing Systems, 36, 2024.
- [20] Julian Schrittwieser, Ioannis Antonoglou, Thomas Hubert, Karen Simonyan, Laurent Sifre, Simon Schmitt, Arthur Guez, Edward Lockhart, Demis Hassabis, Thore Graepel, et al. Mastering atari, go, chess and shogi by planning with a learned model. *Nature*, 588(7839):604–609, 2020.
- [21] Dan Hendrycks, Collin Burns, Saurav Kadavath, Akul Arora, Steven Basart, Eric Tang, Dawn Song, and Jacob Steinhardt. Measuring mathematical problem solving with the math dataset. *NeurIPS*, 2021.
- [22] Jason Wei, Xuezhi Wang, Dale Schuurmans, Maarten Bosma, Fei Xia, Ed Chi, Quoc V Le, Denny Zhou, et al. Chain-of-thought prompting elicits reasoning in large language models. *Advances in neural information processing systems*, 35:24824–24837, 2022.
- [23] Xuezhi Wang, Jason Wei, Dale Schuurmans, Quoc Le, Ed Chi, Sharan Narang, Aakanksha Chowdhery, and Denny Zhou. Self-consistency improves chain of thought reasoning in language models. arXiv preprint arXiv:2203.11171, 2022.
- [24] Shunyu Yao, Dian Yu, Jeffrey Zhao, Izhak Shafran, Tom Griffiths, Yuan Cao, and Karthik Narasimhan. Tree of thoughts: Deliberate problem solving with large language models. Advances in Neural Information Processing Systems, 36, 2024.
- [25] Karl Cobbe, Vineet Kosaraju, Mohammad Bavarian, Mark Chen, Heewoo Jun, Lukasz Kaiser, Matthias Plappert, Jerry Tworek, Jacob Hilton, Reiichiro Nakano, et al. Training verifiers to solve math word problems. arXiv preprint arXiv:2110.14168, 2021.
- [26] Levente Kocsis, Csaba Szepesvári, and Jan Willemson. Improved monte-carlo search. *Univ. Tartu, Estonia, Tech. Rep*, 1:1–22, 2006.
- [27] Zhengxiao Du, Yujie Qian, Xiao Liu, Ming Ding, Jiezhong Qiu, Zhilin Yang, and Jie Tang. Glm: General language model pretraining with autoregressive blank infilling. In Proceedings of the 60th Annual Meeting of the Association for Computational Linguistics (Volume 1: Long Papers), pages 320–335, 2022.
- [28] Aohan Zeng, Xiao Liu, Zhengxiao Du, Zihan Wang, Hanyu Lai, Ming Ding, Zhuoyi Yang, Yifan Xu, Wendi Zheng, Xiao Xia, et al. Glm-130b: An open bilingual pre-trained model. arXiv preprint arXiv:2210.02414, 2022.
- [29] Albert Q Jiang, Alexandre Sablayrolles, Arthur Mensch, Chris Bamford, Devendra Singh Chaplot, Diego de las Casas, Florian Bressand, Gianna Lengyel, Guillaume Lample, Lucile Saulnier, et al. Mistral 7b. arXiv preprint arXiv:2310.06825, 2023.
- [30] Meta AI. Meta llama 3. https://ai.meta.com/blog/meta-llama-3/, 2024. Accessed: 2024-05-22.
- [31] Longhui Yu, Weisen Jiang, Han Shi, Jincheng Yu, Zhengying Liu, Yu Zhang, James T Kwok, Zhenguo Li, Adrian Weller, and Weiyang Liu. Metamath: Bootstrap your own mathematical questions for large language models. *arXiv preprint arXiv:2309.12284*, 2023.

- [32] Xiang Yue, Xingwei Qu, Ge Zhang, Yao Fu, Wenhao Huang, Huan Sun, Yu Su, and Wenhu Chen. Mammoth: Building math generalist models through hybrid instruction tuning. *arXiv* preprint arXiv:2309.05653, 2023.
- [33] Dan Hendrycks, Collin Burns, Saurav Kadavath, Akul Arora, Steven Basart, Eric Tang, Dawn Song, and Jacob Steinhardt. Measuring mathematical problem solving with the math dataset. *arXiv preprint arXiv:2103.03874*, 2021.
- [34] Xiaoxuan Wang, Ziniu Hu, Pan Lu, Yanqiao Zhu, Jieyu Zhang, Satyen Subramaniam, Arjun R Loomba, Shichang Zhang, Yizhou Sun, and Wei Wang. Scibench: Evaluating college-level scientific problem-solving abilities of large language models. arXiv preprint arXiv:2307.10635, 2023.
- [35] Liangtai Sun, Yang Han, Zihan Zhao, Da Ma, Zhennan Shen, Baocai Chen, Lu Chen, and Kai Yu. Scieval: A multi-level large language model evaluation benchmark for scientific research. arXiv preprint arXiv:2308.13149, 2023.
- [36] Josh Achiam, Steven Adler, Sandhini Agarwal, Lama Ahmad, Ilge Akkaya, Florencia Leoni Aleman, Diogo Almeida, Janko Altenschmidt, Sam Altman, Shyamal Anadkat, et al. Gpt-4 technical report. arXiv preprint arXiv:2303.08774, 2023.
- [37] Gemini Team, Rohan Anil, Sebastian Borgeaud, Yonghui Wu, Jean-Baptiste Alayrac, Jiahui Yu, Radu Soricut, Johan Schalkwyk, Andrew M Dai, Anja Hauth, et al. Gemini: a family of highly capable multimodal models. *arXiv preprint arXiv:2312.11805*, 2023.
- [38] Team GLM, Aohan Zeng, Bin Xu, Bowen Wang, Chenhui Zhang, Da Yin, Diego Rojas, Guanyu Feng, Hanlin Zhao, Hanyu Lai, et al. Chatglm: A family of large language models from glm-130b to glm-4 all tools. arXiv preprint arXiv:2406.12793, 2024.
- [39] Hugo Touvron, Thibaut Lavril, Gautier Izacard, Xavier Martinet, Marie-Anne Lachaux, Timothée Lacroix, Baptiste Rozière, Naman Goyal, Eric Hambro, Faisal Azhar, et al. Llama: Open and efficient foundation language models. arXiv preprint arXiv:2302.13971, 2023.
- [40] Hugo Touvron, Louis Martin, Kevin Stone, Peter Albert, Amjad Almahairi, Yasmine Babaei, Nikolay Bashlykov, Soumya Batra, Prajjwal Bhargava, Shruti Bhosale, et al. Llama 2: Open foundation and fine-tuned chat models. arXiv preprint arXiv:2307.09288, 2023.
- [41] Ross Taylor, Marcin Kardas, Guillem Cucurull, Thomas Scialom, Anthony Hartshorn, Elvis Saravia, Andrew Poulton, Viktor Kerkez, and Robert Stojnic. Galactica: A large language model for science. arXiv preprint arXiv:2211.09085, 2022.
- [42] Suriya Gunasekar, Yi Zhang, Jyoti Aneja, Caio César Teodoro Mendes, Allie Del Giorno, Sivakanth Gopi, Mojan Javaheripi, Piero Kauffmann, Gustavo de Rosa, Olli Saarikivi, et al. Textbooks are all you need. arXiv preprint arXiv:2306.11644, 2023.
- [43] Xue Lilong, Zhang Dan, Dong Yuxiao, and Tang Jie. Autore: Document-level relation extraction with large language models. *arXiv preprint arXiv:2403.14888*, 2024.
- [44] Denny Zhou, Nathanael Schärli, Le Hou, Jason Wei, Nathan Scales, Xuezhi Wang, Dale Schuurmans, Claire Cui, Olivier Bousquet, Quoc Le, et al. Least-to-most prompting enables complex reasoning in large language models. arXiv preprint arXiv:2205.10625, 2022.
- [45] Jiale Cheng, Xiao Liu, Kehan Zheng, Pei Ke, Hongning Wang, Yuxiao Dong, Jie Tang, and Minlie Huang. Black-box prompt optimization: Aligning large language models without model training. arXiv preprint arXiv:2311.04155, 2023.
- [46] Antonia Creswell, Murray Shanahan, and Irina Higgins. Selection-inference: Exploiting large language models for interpretable logical reasoning. arXiv preprint arXiv:2205.09712, 2022.
- [47] Aohan Zeng, Mingdao Liu, Rui Lu, Bowen Wang, Xiao Liu, Yuxiao Dong, and Jie Tang. Agenttuning: Enabling generalized agent abilities for llms. arXiv preprint arXiv:2310.12823, 2023.

- [48] Hanze Dong, Wei Xiong, Deepanshu Goyal, Rui Pan, Shizhe Diao, Jipeng Zhang, Kashun Shum, and Tong Zhang. Raft: Reward ranked finetuning for generative foundation model alignment. arXiv preprint arXiv:2304.06767, 2023.
- [49] Caglar Gulcehre, Tom Le Paine, Srivatsan Srinivasan, Ksenia Konyushkova, Lotte Weerts, Abhishek Sharma, Aditya Siddhant, Alex Ahern, Miaosen Wang, Chenjie Gu, et al. Reinforced self-training (rest) for language modeling. *arXiv preprint arXiv:2308.08998*, 2023.
- [50] Rafael Rafailov, Archit Sharma, Eric Mitchell, Christopher D Manning, Stefano Ermon, and Chelsea Finn. Direct preference optimization: Your language model is secretly a reward model. *Advances in Neural Information Processing Systems*, 36, 2024.
- [51] Long Ouyang, Jeffrey Wu, Xu Jiang, Diogo Almeida, Carroll Wainwright, Pamela Mishkin, Chong Zhang, Sandhini Agarwal, Katarina Slama, Alex Ray, et al. Training language models to follow instructions with human feedback. *Advances in neural information processing systems*, 35:27730–27744, 2022.
- [52] Paul F Christiano, Jan Leike, Tom Brown, Miljan Martic, Shane Legg, and Dario Amodei. Deep reinforcement learning from human preferences. *Advances in neural information processing systems*, 30, 2017.
- [53] Harrison Lee, Samrat Phatale, Hassan Mansoor, Kellie Lu, Thomas Mesnard, Colton Bishop, Victor Carbune, and Abhinav Rastogi. Rlaif: Scaling reinforcement learning from human feedback with ai feedback. arXiv preprint arXiv:2309.00267, 2023.
- [54] Antonia Creswell and Murray Shanahan. Faithful reasoning using large language models. *arXiv* preprint arXiv:2208.14271, 2022.
- [55] Jaehun Jung, Lianhui Qin, Sean Welleck, Faeze Brahman, Chandra Bhagavatula, Ronan Le Bras, and Yejin Choi. Maieutic prompting: Logically consistent reasoning with recursive explanations. *arXiv preprint arXiv:2205.11822*, 2022.
- [56] Carlos E Jimenez, John Yang, Alexander Wettig, Shunyu Yao, Kexin Pei, Ofir Press, and Karthik Narasimhan. Swe-bench: Can language models resolve real-world github issues? *arXiv preprint arXiv:2310.06770*, 2023.
- [57] Tom Brown, Benjamin Mann, Nick Ryder, Melanie Subbiah, Jared D Kaplan, Prafulla Dhariwal, Arvind Neelakantan, Pranav Shyam, Girish Sastry, Amanda Askell, et al. Language models are few-shot learners. Advances in neural information processing systems, 33:1877–1901, 2020.
- [58] Maciej Besta, Nils Blach, Ales Kubicek, Robert Gerstenberger, Michal Podstawski, Lukas Gianinazzi, Joanna Gajda, Tomasz Lehmann, Hubert Niewiadomski, Piotr Nyczyk, et al. Graph of thoughts: Solving elaborate problems with large language models. In *Proceedings of the* AAAI Conference on Artificial Intelligence, volume 38, pages 17682–17690, 2024.
- [59] Shibo Hao, Yi Gu, Haodi Ma, Joshua Jiahua Hong, Zhen Wang, Daisy Zhe Wang, and Zhiting Hu. Reasoning with language model is planning with world model. *arXiv preprint arXiv:2305.14992*, 2023.
- [60] David Silver, Julian Schrittwieser, Karen Simonyan, Ioannis Antonoglou, Aja Huang, Arthur Guez, Thomas Hubert, Lucas Baker, Matthew Lai, Adrian Bolton, et al. Mastering the game of go without human knowledge. *nature*, 550(7676):354–359, 2017.
- [61] Ye Tian, Baolin Peng, Linfeng Song, Lifeng Jin, Dian Yu, Haitao Mi, and Dong Yu. Toward self-improvement of llms via imagination, searching, and criticizing. *arXiv preprint arXiv:2404.12253*, 2024.
- [62] Ilya Loshchilov and Frank Hutter. Decoupled weight decay regularization. *arXiv preprint arXiv:1711.05101*, 2017.
- [63] Cameron B Browne, Edward Powley, Daniel Whitehouse, Simon M Lucas, Peter I Cowling, Philipp Rohlfshagen, Stephen Tavener, Diego Perez, Spyridon Samothrakis, and Simon Colton. A survey of monte carlo tree search methods. *IEEE Transactions on Computational Intelligence* and AI in games, 4(1):1–43, 2012.

- [64] Hongming Zhang and Tianyang Yu. Alphazero. *Deep Reinforcement Learning: Fundamentals, Research and Applications*, pages 391–415, 2020.
- [65] Henry W Sprueill, Carl Edwards, Mariefel V Olarte, Udishnu Sanyal, Heng Ji, and Sutanay Choudhury. Monte carlo thought search: Large language model querying for complex scientific reasoning in catalyst design. *arXiv preprint arXiv:2310.14420*, 2023.
- [66] Jiacheng Liu, Andrew Cohen, Ramakanth Pasunuru, Yejin Choi, Hannaneh Hajishirzi, and Asli Celikyilmaz. Don't throw away your value model! making ppo even better via value-guided monte-carlo tree search decoding. *arXiv e-prints*, pages arXiv–2309, 2023.

Appendix

Table of Contents

A	Preliminaries	16						
	A.1 LLM Reasoning	16						
	A.2 Reward Verification	17						
	A.3 LLM Self-Training	18						
B	Deduction Demonstration	19						
	B.1 Definition of Weighted Value and Quality Value	19						
	B.2 Detailed Deduction for Weighted Value and Quality Value	20						
С	Algorithm Detail and Process Example	21						
	C.1 Algorithm Details of MCTS*	21						
	C.2 Data Generation Process and Specific Example for Reward Inference	24						
D	Model Comparison	24						
Е	Experimental Details	24						
	E.1 Training and Evaluation of Initial Value Model	24						
	E.2 Benchmark Setup	25						
	E.3 Baselines of Search Verification	25						
	E.4 Value Model of ReST-MCTS* on SciBench	26						
	E.5 ReST-MCTS* on SciEval	26						
F	Prompt and Instruction Examples	27						
G	Further Preliminaries of MCTS and LLM Reasoning with MCTS	29						
	G.1 Monte Carlo Tree Search (MCTS)	29						
	G.2 LLM Reasoning with Monte Carlo Tree Search	30						
Н	Limitations	30						
Ι	Broader Impact	31						
J	Broader Impact 31							

A Preliminaries

In this section, we briefly describe LLM reasoning, reward verification, and LLM self-training. The definitions for notations are in Table 5 and model comparison in Figure 6.

A.1 LLM Reasoning

The use of reasoning approaches can significantly improve LLM problem-solving abilities [10]. Given a policy model, π (an autoregressive pre-trained language model) and an input problem Q, π can autoregressive generate an output sequence $s = (s_1, s_2, \dots, s_K)$ by predicting the next token. The conditional probability distribution of generating the complete output sequence is:

$$\pi(s|Q) = \prod_{k=1}^{K} \pi(s_t|s_{< t}, Q).$$
(3)

	Table 5: Notation Table.							
Character	Meaning							
Q	given question/problem							
A	decoded answer							
a^*	final correct answer							
s	solution							
p	partial solution							
s_k	k-th step of solution s							
K	number of reasoning steps of a solution							
$A_j \\ N$	<i>j</i> -th solution							
Ň	number of solutions							
d	number of preference pairs							
r_{s_k}	common PRM reward of a single step s_k , used to define weighted reward							
w_{s_k}	weighted reward of a single step s_k , inferred in self-training process after trace generation							
v_k	quality value of partial steps p_k , used to guide search; inferred in self-training process							
m_k	reasoning distance of partial steps p_k							
π_B	base language model							
D_{S_0}	original training dataset							
$V_{ heta}$	process reward model							
r_{ϕ}	outcome reward model							

Any problem can be reasoned by zero-shot prompting, few-shot prompting [57], chain-of-thought (CoT) [22], self-consistency CoT [23] or best-of-N (BoN) selection [1], tree-of-thought (ToT) [24], Monte Carlo tree search (MCTS) [14], graph-of-thought (GoT) [58], amongst other approaches. Generally, recent studies represented by CoT [22] aim to improve the overall performance as follows:

$$P_{\pi}(A = a^* \mid Q) = \mathbb{E}_{(s_0, s_1, \cdots, s_K) \sim P_{\pi}(s \mid Q)} \Big[P(A = a^* \mid s_0, s_1, \cdots, s_K, Q) \Big].$$
(4)

We often call each trajectory (s_1, s_2, \dots, s_K) a reasoning trace. $P(A = a^* | s_0, s_1, \dots, s_K, Q)$ is the probability to get correct answer a^* given a problem Q and a reasoning trace s. Given a original training dataset $D = \{Q_1, Q_2, \dots, Q_M\}$, a new dataset can be produced by sampling πN times per problem Q using the above-mentioned reasoning strategies:

$$D_{S_0} = \{ (Q_1^j, s_1^j) |_{j=1}^N, \cdots, (Q_M^j, s_M^j) |_{j=1}^N \}.$$
(5)

As shown in Table 1, STaR [4], RFT [5], ReST^{EM} [6], V-STaR [7], and Self-Rewarding [16] adopt CoT prompting. Step-by-step [1] and MATH-SHEPHERD [12] leverage the best-of-N selection as a reasoning evaluation strategy. TS-LLM [14] utilizes MCTS as a reasoning policy to fully generate traces. Our work similarly seeks a correct reasoning path to maximize the expected cumulative *P*.

A.2 Reward Verification

In the context of LLMs, we assume that the reasoning trajectory is derived from the policy model π sampling. The common first step of self-training methods is fine-tuning the base model π on the original dataset D_{S_0} and obtaining a new generator π_{S_0} . Besides, a reward r is considered to evaluate the value of the history trace. The objective of reinforcement learning (RL) with reward r(Q, s) is:

$$\mathcal{L}_{\mathrm{RL}} = \mathbb{E}_{Q \in D_{S_0}}[\mathbb{E}_{s \in \pi(s|Q)}[r(Q,s)]].$$
(6)

Recent works [1; 12], through PRMs and ORMs, model the objective of reasoning as a search to find the highest cumulative reward trajectory s to a problem Q and infer the final answer A.

• **ORM** $(D \times S \to \mathbb{R})$ is trained with a cross-entropy loss:

$$\mathcal{L}_{\text{ORM}} = A_s \log r_s + (1 - A_s) \log(1 - r_s), \tag{7}$$

where A_s is the golden answer ($A_s = 1$ if s is correct else $A_s = 0$) and r_s is the ORM's output sigmoid score. STaR [4], RFT [5], and ReST^{EM} [6] consider the outcome reward as value label A_s compared with ground truth answer. In **V-STaR** [7], its outcome reward is generated by multi-iteration LLMs, and reward r is defined via verifier π_V and LLM generator π_{S_0} as follows:

$$r(Q,s) = \beta \log \frac{\pi_V(s|Q)}{\pi_{S_0}(s|Q)}.$$
(8)

 β is the hyper-parameter that controls the proximity of the reference policy π_{S_0} . Different from V-STaR, the outcome rewards r in self-rewarding [16] is generated through LLM-as-a-Judge prompting using dataset D_{S_0} and policy model π_{S_0} . In both V-STaR and self-rewarding, collected D_{VER} is built for training verifiers as follows:

$$D_{\text{VER}} = \{ (Q_j, s_{j,1}^+, \bar{s_{j,1}}), \cdots, (Q_j, s_{j,d}^+, \bar{s_{j,d}}) \}_{j=1}^N,$$
(9)

d is the number of preference pairs. However, previous works [1; 12] suggested PRMs demonstrate better supervision than ORMs among false positive solutions and provide more reliable feedback.

• **PRM** $(D \times S \to \mathbb{R}^+)$ is trained with:

$$\mathcal{L}_{\text{PRM}} = \sum_{i=1}^{K} A_{s_k} \log r_{s_k} + (1 - A_{s_k}) \log(1 - r_{s_k}), \tag{10}$$

where A_{s_k} is the golden answer ($A_{s_k} = 1$ if s_k is correct else $A_{s_k} = 0$) of s_k and r_{s_k} is the PRM's output sigmoid score. Specifically, [1] regards PRM training as a three-class classification with **costly human annotations**. Similarly, MATH-SHEPHERD [12] collects random rollout trajectories via BoN reasoning policy and synthesizes process rewards to construct the PRM training dataset autonomously. MATH-SHEPHERD defines the **automated quality** r_{s_k} , the potential to deduce the correct answer, for each reasoning step s_k through hard estimation (HE) and soft estimation (SE), which are,

$$A_{s_k}^{\text{HE}} = \begin{cases} 1, \quad \exists A_j \in A^*, A_j = a^* \\ 0, \qquad \text{Otherwise} \end{cases}, \tag{11}$$

and
$$A_{s_k}^{\text{SE}} = \frac{\sum_{j=1}^{N} \mathbb{I}(A_j = a^*)}{N}.$$
 (12)

 $A^* = \{A_j\}_{j=1}^N$ and N is the number of solutions. To more precisely find a reasoning trajectory with the highest expected reward, RAP [59] utilizes MCTS to estimate the **expected future reward** via state-action function ($Q : S \times A \mapsto \mathbb{R}$) in traditional RL for each node. However, the decoding process of incorporating MCTS into LLMs is costly, because estimating and updating a state-action function requires a recursive visit, and reward values need to be calculated by LLMs. The concurrent work pDPO [13], though effective, does not take internal accuracy generated by LLMs into account and ignores the number of steps to be generated. In this paper, we integrate process reward guidance with tree search to explore efficient solution space and synthesize high-quality trajectories.

A.3 LLM Self-Training

Generation. Given a new training dataset D_G , self-training methods use generator π_{S_0} to generate reasoning steps s and final answer A per problem Q. In each iteration i ($i \ge 1$), STaR, RFT, and ReST^{EM} check the generated solutions D_{G_i} with the binary correctness label z and keeps the correct solutions $(A_j = a^*)|_{j=1}^N$ as $D_{G_i(A_j = a^*)|_{j=1}^N}$. Based on the continuous iteration on positive samples, V-STaR and Self-Rewarding keep the correct and incorrect generated solutions per problem Q and train preference data pairs on constructed verifier data D_{VER} with all data D_{G_i} , so the π_V can learn the error patterns produced by a generator in each iteration i. Then, the generator $\pi_{S_{i-1}}$, here is π_{S_0} , is fine-tuned on new generated dataset $D_{G_i(A_j = a^*)|_{j=1}^N}$ and again is updated as generator π_{S_i} . This process is continuously running in subsequent iterations. Their iterative process and reward value are as follows:

$$D_{S_0} \xrightarrow{\pi} \pi_{S_0} \xrightarrow{D_G} D_{G_i(A_j=a^*)} \xrightarrow{\pi_{S_{i-1}}} \pi_{S_i}, \tag{13}$$

where i = 1 for RFT and $i \ge 1$ for STaR, ReST^{EM}, V-STaR, and Self-Rewarding.

Improvement. The practical way to accomplish reasoning tasks on D_{S_0} is supervised fine-tuning (SFT) that trains a policy model by minimizing the negative log-likelihood loss on the training dataset:

$$\mathcal{L}_{\text{SFT}}(\pi) = -\mathbb{E}_{(Q,s)\in D_{S_0}} \Big[\sum_{t=1}^{T} \log \pi(s_t | s_{< t}, Q) \Big].$$
(14)

Recent offline preference learning methods replace LLM verifiers (before being trained on LLM generator and binary classification) with DPO [50]. The training DPO objective for a verifier π_V is described as follows:

$$\mathcal{L}_{\text{DPO}}(\pi_V; \pi_{S_0}) = -\mathbb{E}_{(Q, s^+, s^-) \sim D_{\text{VER}}}[\log \sigma(r(Q, s^+) - r(Q, s^-))],$$
(15)

where σ is the logistic function.

B Deduction Demonstration

B.1 Definition of Weighted Value and Quality Value

Weighted Value. Recall the definition of the weighted reward:

$$w_{s_k} = \frac{1 - v_{k-1}}{m_k + 1} (1 - 2r_{s_k}), \quad k = 1, 2, \cdots$$
(16)

And we know that $r_{s_k} \in [0, 1]$. Now, let's examine the maximum possible value of the term $(1 - 2r_{s_k})$. Since $r_{s_k} \in [0, 1]$, the maximum value of $(1 - 2r_{s_k})$ occurs when $r_{s_k} = 0$. In this case, $(1 - 2r_{s_k}) = 1$. Therefore, we can conclude that $-1 \leq (1 - 2r_{s_k}) \leq 1$.

Next, let's consider the denominator, $(m_k + 1)$. Since $m_k = K - k$, and $K \ge k$, we have $m_k \ge 0$ and $m_k + 1 \ge 1$. Therefore, we can conclude that $(m_k + 1) \ge 1$.

Combining these results, we can rewrite the weighted reward as follows:

$$w_{s_k} = \frac{1 - v_{k-1}}{m_k + 1} (1 - 2r_{s_k}) \le |1 - v_{k-1}| \cdot |1 - 2r_{s_k}| \le |1 - v_{k-1}|$$
(17)

Hence, we deduce that $w_{s_k} \leq |1 - v_{k-1}|$, which indicates that the weighted reward is bounded by the absolute value of the difference between 1 and the previous quality value.

Quality Value. Recall that the quality value v_k is determined by incorporating the previous quality value v_{k-1} and the weighted reward w_{s_k} of the current step.

$$v_k = max(v_{k-1} + w_{s_k}, 0) \tag{18}$$

Now, we can inductively reach the conclusion that $v_k \in [0, 1]$, starting from the fact that $v_0 = 0$. Assuming that $v_{k-1} \in [0, 1]$, then we can derive $v_k \in [0, 1]$ using the bound of w_{s_k} .

$$v_k = \max(v_{k-1} + w_{s_k}, 0) \le v_{k-1} + |1 - v_{k-1}| = 1$$
(19)

Therefore, based on the properties of the weighted reward and the definition of the quality value, we can deduce that v_k is indeed confined within the range $[0, 1], k = 0, 1, 2, \cdots$.

Fine-grained Dataset for Math. We adopt an alternative method to generate value train data for math. For this method, we only demand a correct final answer a_* for each question q, which is simpler to satisfy. Specifically, we integrate the MATH [33] train set into D_0 . For each question $q^{(i)}$ and answer $a_*^{(i)}$, we use Mistral-7B: MetaMATH [31] as a policy to generate solution traces in a simple breadth-first-search (BFS) manner, obtaining a search tree $T_q^{(i)}$ similar to the one of the self-training process. Subsequently, we verify the obtained answers of all leaf nodes of $T_q^{(i)}$ according to $a_*^{(i)}$. The verified search trees are then used to derive data samples with target values for D_{V_0} .

• **Construction of value model training set.** Previous approaches like [1] that employ PRMs usually require human annotation to initialize a train set, which is quite costly. In comparison, our value model's initial training set can be constructed at a lower expense.

For math data, we deploy the same approach mentioned in section 3.2 to infer process rewards and quality values of partial solutions within the verified search tree $T_q^{(i)}$. While for science data, this value-inferring process is slightly different. We still derive the target value of $p_k^{(i)}$ based on the definition in Eq. (1) and Eq. (2). Under the assumption that original solutions are reliable and concise, we can simply regard $s^{(i)}$ as the globally optimal reasoning path for $q^{(i)}$. Therefore, we derive that:

$$r_{s_k}^{(i)} = 0, m_k^{(i)} = K_i - k, w_k^{(i)} = \frac{1}{K_i} \text{ and } v_k^{(i)} = \frac{k}{K_i}.$$
(20)

Derivation. Please refer to the detailed derivation for Eq. (20) in Appendix B.2.

In contrast, for generated false samples, we set $r_{s_{k+1}}^{(i)'} = 1$, $m_{k+1}^{(i)'} = K_i - k$ (since still $K_i - k$ correct reasoning steps required to reach final answer). Considering that $v_k^{(i)} = \frac{k}{K_i}$, we have:

$$w_{k+1}^{(i)'} = -\frac{K_i - k}{K_i - k + 1} \frac{1}{K_i},$$
(21)

$$v_{k+1}^{(i)'} = \max(0, \frac{k-1}{K_i} + \frac{1}{K_i \cdot (K_i - k + 1)}).$$
(22)

Derivation. Please refer to the detailed derivation for Eq. (21) and Eq. (22) in Appendix B.2. Collecting all samples and their corresponding derived quality values, we acquire the initial training set D_{V_0} for value model V_{θ} , as described in Appendix E.1.

B.2 Detailed Deduction for Weighted Value and Quality Value

Here, we deduce the weighted reward using Eq. (2) and quality value using Eq. (1): when k = 0:

$$v_0 = 0 \tag{23}$$

when k = 1:

$$w_1 = \frac{1-0}{K-1+1}(1-2\times 0) = \frac{1}{K}$$
(24)

$$v_1 = \max(0 + \frac{1}{K}, 0) = \frac{1}{K}$$
 (25)

when k = 2:

$$w_2 = \frac{1 - \frac{1}{K}}{K - 2 + 1} (1 - 2 \times 0) = \frac{K - 1}{K(K - 1)} = \frac{1}{K}$$
(26)

$$v_2 = \max(\frac{1}{K} + \frac{1}{K}, 0) = \frac{2}{K}$$
 (27)

therefore,

$$w_k = \frac{1}{K}, w_{k-1} = \frac{1}{K}, w_{k+1} = \frac{1}{K}$$
(28)

$$v_k = \frac{k}{K}, v_{k-1} = \frac{k-1}{K}, v_{k+1} = \frac{k+1}{K}$$
(29)

$$m_k = K - k, m_{k-1} = K - k + 1, m_{k+1} = K - k - 1.$$
(30)

Then, we deduce the Eq. (21) and Eq. (22):

$$w_{k+1} = \frac{1 - v_k}{m_{k+1} + 1} (1 - 2r_{s_{k+1}})$$

= $\frac{1 - \frac{k}{K}}{(K - k) + 1} (1 - 2 \times 1)$
= $-\frac{K - k}{K(K - k + 1)}$
= $-\frac{1}{K} \frac{K - k}{K - k + 1}$ (31)

$$v_{k+1} = \max(v_k + w_{k+1}, 0)$$

$$= \max(\frac{k}{K} - \frac{1}{K} \frac{K - k}{K - k + 1}, 0)$$

$$= \max(\frac{k(K - k + 1) - (K - k)}{K(K - k + 1)}, 0)$$

$$= \max(\frac{k(K - k + 1) - (K - k + 1) + 1}{K(K - k + 1)}, 0)$$

$$= \max(\frac{(K - k + 1)(k - 1) + 1}{K(K - k + 1)} + \frac{1}{K(K - k + 1)}, 0)$$

$$= \max(\frac{k - 1}{K} + \frac{1}{K(K - k + 1)}, 0)$$
(32)

C Algorithm Detail and Process Example

C.1 Algorithm Details of MCTS*

Node Selection. Similar to [14], we propose to start each selection process from the initial root, since this allows backtracking. Within each iteration, the node selection stage is first executed, where a leaf node C_{select} is hierarchically selected starting from the initial root. To incorporate the quality value of nodes, we use UCB as the criterion to select a child rather than the UCT [26], which is as follows:

$$UCB(C) = v_C + \epsilon \sqrt{\frac{\ln n_{parent}}{n_C}},$$
(33)

where n_{parent} is the number of visits of the parent node of C, ϵ is a exploration constant. For each intermediate node, we select its child with maximum UCB. This criterion considers both quality value and visit count, thus it encourages the exploration of high-quality nodes while leaving some opportunity for underexplored nodes.

Thought Expansion. Secondly, the value of the selected node C_{select} is compared with a threshold l (in our experiments, l it is set to 0.9). If the $v_{C_{select}} >= l$, the node's recorded partial solution $p_{C_{select}} = [s_1, s_2, \cdots, s_k]$ is deemed acceptable as a final solution (since v_C get close to 1 only when C is close to correct final answer), which is then directly returned as output, terminating the algorithm. This is different from the method adopted by [60] since no reward model estimation is required. Otherwise, the expansion stage is initiated, where new solution steps $s_{k+1,i}(i = 1, 2, \cdots, b)$ are sampled by prompting the policy π_{S_0} , i.e. $s_{k+1,i} \sim \pi_{S_0}(s_{1,2,\cdots,k}|q)$, b is the number of samples or branches. Subsequently, new nodes $C_i = ([s_1, s_2, \cdots, s_k, s_{k+1,i}], 0, v_{C_i})$ are added to T_q with v_{C_i} assigned by the value model, $v_{C_i} \leftarrow V_{\theta}(p_{C_i}|q)$. Note that we also incorporate a self-critic mechanism into this expansion process, which will be illustrated later.

Greedy MC Rollout. [60] and [14] use a simplified three-stage iteration that doesn't include a simulation process on leaf nodes. In contrast, we believe that a simulation process still brings about useful information for value estimation, despite the rise in generation and time cost. In this stage, we propose to simulate a few steps upon the new node C_i with maximum predicted value. Reasoning steps starting from this node will be sampled step-by-step and evaluated, while only the most valuable path is further explored, until a step limit m is reached. The highest quality value acquired in the sampling process v_{max} is recorded and used to update v_{C_i} with a weight parameter α following:

$$v_{C_i} \leftarrow \alpha v_{C_i} + (1 - \alpha) v_{max}.$$
(34)

Besides, the visit count n_{C_i} is also updated by $n_{C_i} \leftarrow n_{C_i} + 1$.

Value Backpropagation. Finally, we conduct value backup starting from C_{select} . The value of every parent node of C_{select} is updated using a weighted average method. For every node C on the trace from root to C_{select} , we update its n_C and v_C as follows:

$$n_C \leftarrow n_C + 1 \tag{35}$$

Algorithm 2: The proposed value guided search algorithm MCTS*. **Input:** question q, inference_model π_{S_0} , value_model V_{θ} , max_iterations T, threshold \overline{l} , branch \overline{b} , rollout_steps m, roll_branch d, weight_parameter α . 1: $T_q \leftarrow \text{Initialize_tree}(q)$ 2: $\pi_{S_0}, V_{\theta} \leftarrow \text{Initialize_models}(\pi_{S_0}, V_{\theta})$ 3: for i in range(T) do $C \leftarrow \operatorname{root}(T_q)$ 4: 5: -Node Selectionwhile C is not leaf node do 6: $C \leftarrow argmax_{C' \in \text{children}(C)}(v_{C'} + \epsilon \sqrt{\frac{\ln n_C}{n_{C'}}})$ // Select child node based on UCB 7: 8: end while 9: if $v_C \geq l$ then 10: **Return** p_C // Output solution 11: end if 12: -Self-Critic— $o \leftarrow \text{Do_self_critic}(p_C|q, \pi_{S_0}) // \text{Get } \pi_{S_0}$ response for further exploitation or 13: stop reasoning if o is not EoI then 14: 15: —Thought Expansion— for j in range(b) do 16: $C_j \leftarrow \text{Get_new_child}(o, p_C | q, \pi_{S_0}) / / \text{Expand based on previous steps and}$ 17: self-critic 18: $v_{C_i} \leftarrow V_{\theta}(p_{C_i}|q) / /$ Evaluate with value model 19: end for -Greedy MC Rollout 20: $C' \leftarrow argmax_{C' \in \mathsf{children}(C)}(v_{C'})$ 21: 22: $p = p_{C'}$ 23: $v_{max} = 0$ 24: for k in range(m) do 25: $p, v_{max} \leftarrow \text{Get_next_step_with_best_value}(p|\pi_{S_0}, V_{\theta}, d, q) // \text{Sample new children}$ and record the best-observed value 26: end for 27: $v_{C'} \leftarrow \alpha v_{C'} + (1 - \alpha) v_{max}$ $\tilde{n_{C'}} \leftarrow \tilde{n_{C'}} + 1$ // Update value and visit count of the rollout node 28: end if 29: 30: -Value Backpropagation— $Back_propagate(C) // Update value of parent nodes using weighted average$ 31: 32: **end for** 33: $C = \text{Get_best_node}(T_q) //$ Fetch the node with the highest value in the search tree 34: **Return** p_C **Output:** p_C and

$$v_C \leftarrow \frac{\sum_i n_{C_i} \cdot v_{C_i}}{\sum_i n_{C_i}} \tag{36}$$

where $C_i (i = 1, 2, \dots, b)$ are the children of C. This actually updates the value of C according to its children's value expectation.

Determine Termination via Self-Critic. Although the value model provides accurate evaluation for partial solutions, it cannot consistently signal logical termination, especially when the inference model reaches a false conclusion. Consequently, even when a false final answer is generated, further exploration beneath this node may still be conducted, leading to reduced search efficiency. Therefore, we propose to use self-critic to provide extra timely signals of logical termination that avoid unwise exploration as well as insight into deeper search. Specifically, we prompt the inference model to generate an **End of Inference** (EoI) signal or offer advice o on following exploration steps based on existing partial solutions p before each expansion stage. The expansion and MC rollout stage will be

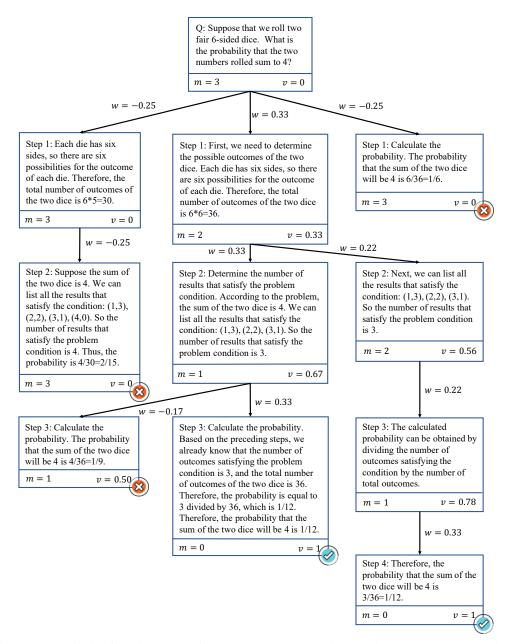


Figure 3: Detailed inferred process of a concrete example. The search tree T_q has already been pruned during this stage, with traces verified. Starting with the inference of m, we gradually update all weighted rewards w for actions (steps) and quality value v for states (partial solutions). Taking the false Step 3 as an example, since it makes a mistake in calculation, it still requires the same number of steps as its parent to reach the correct answer (one step to correct the calculation mistake), i.e. m = 1. As no trace starting from this node reaches the correct answer, we have $r_s = 1$. Thus, we derive $w = \frac{1-0.67}{1+1}(1-2\cdot 1) = -0.17$, and therefore $v = \max(0.67 + (-0.17), 0) = 0.50$.

skipped if an **EoI** signal is received. Otherwise, the advice will be utilized in the following expansion stage as part of the inference prompt, so π_{S_0} generates new steps based on both *o* and *p*. An overall pseudo-code for ReST-MCTS^{*} is presented in Algorithm 2.

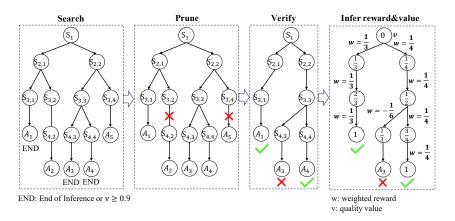


Figure 4: Detailed process of new sample data generation for the self-training framework.

C.2 Data Generation Process and Specific Example for Reward Inference

The data generation process of our self-training approach consists of mainly four stages, namely search, prune, verify, and reward inference, which is demonstrated in Figure 4. For reward inference, a detailed example is shown in Figure 3.

D Model Comparison

ReST-MCTS* vs. AlphaLLM. As an approach that aims to enhance LLM inference, AlphaLLM [61] utilizes a tailored MCTS algorithm and critic models to provide precise feedback. Even though AlphaLLM also adopts MCTS and critic models for self-improvement, their approach is different from ours in various crucial aspects, as elaborated below.

(1) **Design of MCTS algorithm.** For the level of search, AlphaLLM's η MCTS considers options as action, with termination signals delivered by a termination function β . In contrast, we use reasoning steps as action, which is achieved through tailored prompt design. Concerning critic models, we use a single value model to provide evaluation for intermediate nodes. The model is trained to predict specially designed quality values that reflect completeness and correctness of partial solutions, rather than estimating the conventional definition of value function in RL. In addition, we also incorporate self-critic mechanisms into the tree search algorithm to provide insights for the policy (Appendix C.1), which AlphaLLM does not adopt.

(2) **Definition of reward/value.** Our definition of weighted reward and quality value is novel, leading to significant differences between our method and AlphaLLM across various processes such as critic model training, data synthesizing, and data filtration. Since our design of quality value involves information on process reward and reasoning distance, our value model trained on this target can naturally provide sufficient feedback during the search, with no need for implementing other critic models mentioned by AlphaLLM.

(3) Self-Training algorithm. Although AlphaLLM also includes iterative self-training, the implementation method varies greatly. Most importantly, their critical model is static throughout the iterations, which means they focus more on the improvement of policy. In comparison, we also consider the impacts of self-training on the critic value model. As demonstrated in Algorithm 1, we calculate process rewards and quality values according to the final search tree of questions within each iteration, which are then used as new training data for the value model.

E Experimental Details

E.1 Training and Evaluation of Initial Value Model

Initialization of Value Model. We split D_{V_0} and use the train set to finetune ChatGLM3-6B and Mistral-7B to predict the value of partial solutions. We simply add a linear layer to the model to

directly transform probabilities to a scalar value. Moreover, we use the AdamW optimizer [62] and MSE loss in Eq. (37) to optimize, eventually obtaining an initial value model V_{θ} that can evaluate the correctness and completeness of step-by-step solutions. Note that the learning rate is set to 1e-6 in this process. The MSE training loss is shown below:

$$L_{\text{MSE}} = E_{(q,p,v)\sim D_{V_0}} |V_{\theta}(p|q) - v|^2.$$
(37)

Evaluation of Value Model. We use the test set containing 14k data samples to evaluate the value model with an absolute tolerance of 0.1:

Accuracy =
$$\frac{1}{t} \sum_{i=1}^{t} I(|clip(V_{\theta}(p_i|q_i), 0, 1) - v_i^*| < 0.1)$$
 (38)

where t is the number of test data samples, q_i is the question of sample i, p_i is the partial solution of sample i and v_i^* is the target value of sample i. Our initial value model achieves an accuracy of **69.3%**, which means it is reliable in most situations. We also conducted a study to measure the value model's performance on science benchmark SciBench [34] compared to outcome-supervised reward models and self-critic methods in Table 7.

E.2 Benchmark Setup

To compare the performance of different search methods, we construct a standardized benchmark test that can be generally used on labeled science or math datasets like MATH, SciBench, and SciEval. Aside from the ReST-MCTS^{*}, we incorporate two other baselines: chain-of-thought (CoT) and tree-of-thought (ToT). For each method, specialized prompts P are designed to execute the search process. Besides, an inference model π and value model V are deployed to provide deduction and feedback. Concerning the CoT baseline, we use Self-Consistency to calculate accuracy. For the ToT baseline, we use a simple greedy depth-first-search (DFS) algorithm with node values assigned by the value model. The algorithm stops exploitation when a max depth of 10 is reached and ends when a node value exceeds the threshold 0.9. For ReST-MCTS^{*}, self-critic is used and the ending threshold is also set to 0.9. The rollout step limit m is set to 2, α is set to 0.5, and the number of iterations T is set to 50 by default. Moreover, both tree search algorithms use b = 3 by default, where b is the number of samples generated in the expansion process as mentioned in the former sections. After the search process, the policy is prompted to extract the final answer based on the obtained solution, which is then compared with the ground truth to determine correctness. The results of these methods on benchmarks are illustrated in Section 4.3.

E.3 Baselines of Search Verification

The basic settings of relevant verification baselines are illustrated as follows:

- **ORM + Best-of-N (BoN)** For simplicity, we employ the ORM used by [10], which is trained on SciInstruct. For each question, we sample N solutions and select the solution with the highest ORM score as output. N is used to control token usage.
- **ReST-MCTS**^{*} Implementation of ReST-MCTS^{*}, using the value model V_{θ} as PRM to guide MCTS^{*}. The variable controlling token usage is the iteration number T and branch parameter b.
- Self-Consistency N solutions are generated for each question using a simple CoT prompt. Their final answers are then extracted and classified, with the most frequently occurring answer selected as the final output. N is used to control token usage.
- **PRM + Best-of-N (BoN)** With value model V_{θ} used as PRM, we perform DFS-based tree search. Every selected solution s is evaluated by a PRM score $r_{\text{PRM}} = \prod_{i=1}^{K} v_i$. The one with the highest PRM score among all N solutions is regarded as the final output. Under this setting, b is set to 3, while N is used to control token usage.

As shown in Figure 2, we have compared the number of tokens consumed by each algorithm to achieve certain accuracy on MATH and SciBench. Results reveal that to reach a certain expected accuracy, MCTS* basically requires fewer tokens than other algorithms like SC and ORM + BoN. This means that based on the same expected standards, MCTS* outperforms other algorithms while maintaining a reasonable computation cost. As for the actual running time, we have recorded

Method	CoT + SC	ORM + BoN	PRM + BoN	MCTS*
Running time (s)	41	43	73	108
MATH	37.0	33.5	34.5	41.5

Table 6: The average running time of different algorithms (under our basic experiment settings) on a single question.

Table 7: Accuracy of different reward/value models on the questions selected from SciBench, they all use MCTS* as search policy.

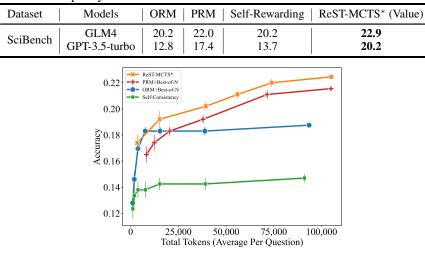


Figure 5: Accuracy of different methods on SciBench with varied total token usage per question. Both the completion token and prompt token are included.

the average running time of different algorithms (under our basic experiment settings) on a single question, as shown in Table 6. We see that MCTS* spends more time on exploration and simulation than other simple algorithms. However, since our method adopts a different design of value, it does not require massive Monte Carlo estimations. This reduces the running time of our algorithm and limits the time consumption to a reasonable range. Notice that MCTS* can achieve high accuracy that other algorithms can never attain even at unlimited cost, we believe this extra time is fairly acceptable.

E.4 Value Model of ReST-MCTS* on SciBench

We employ the reward model obtained by [10] (which is used as a classifier for SciGLM) as the ORM and our fine-grained value model as PRM to provide the outcome reward and step-wise value respectively. We also include the Self-Rewarding method, where the policy model itself is instructed to provide step-wise value. For all methods, the number of samples for each step is set to 3. Using this setting, we record the model accuracy of GLM4 and GPT-3.5-turbo on the selected questions, which are as shown in Table 7. Results indicate that compared to ORM and Self-Rewarding, PRM-based methods exhibit higher accuracy. This confirms the effectiveness of our value model. In addition, Figure 5 concerns the total consumption of the token budget, including all prompt tokens and completion tokens. However, we still have to note that the total token usage (especially prompt tokens) of the ReST-MCTS* increases rapidly as hyper-parameters *b* and *T* rise.

E.5 ReST-MCTS* on SciEval

SciEval. Similar to SciBench, we perform benchmark tests on SciEval. Results are shown in Table 8. For both GLM4 and GPT-3.5-turbo, ReST-MCTS* again outperforms other baselines in overall accuracy, with an accuracy of 79.87% and 62.31% respectively. However, we notice that though tree-search-based methods demonstrate an advantage on average, they fail to improve the performance of the CoT baseline on some parts of SciEval. We examine the data distribution and discover that

Models	Method	Part I	Part II	Part III	Part IV	Ave.
GLM4	CoT	52.50	85.83	80.83	78.11	74.32
	ToT	60.83	87.77	84.16	79.77	78.13
	ReST-MCTS*	69.16	88.05	83.33	78.94	79.87
GPT-3.5-Turbo	CoT	28.88	78.61	70.00	71.46	62.24
	ToT	32.50	76.11	68.05	67.59	61.06
	ReST-MCTS*	29.72	78.88	69.72	70.91	62.31

Table 8: Overall performance comparison with representative models on SciEval.

these parts are basically all single-choice questions. As they are less difficult compared to other types of questions, the Self-Consistency CoT approach may already be competent. Besides, these questions often require few reasoning steps, which may be the main reason why tree search methods do not perform as well as expected.

F Prompt and Instruction Examples

We present some instruction examples used in ReST-MCTS* and self-training process in this section, including:

- **Inference instruction** This instruction is used in tree search for the policy to generate new steps based on previous self-critic information.
- Self-critic instruction Used for generating the EoI signal or advice for further search.
- LLM verify instruction This instruction is employed in the data generation process of self-training when an answer needs verification by LLM (GPT-4 for our case).

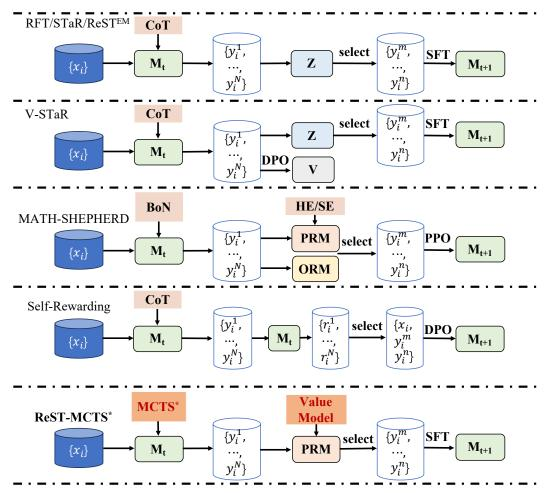


Figure 6: Comparison between existing self-training methods with our proposed ReST-MCTS*.

This is an example of inference instruction.

Instruction: Given a science or math problem, a corresponding solution that may be incomplete as well as some advice on solving this problem, your task is to generate a new solution step based on the advice and existing steps.

Problem: Let a and b satisfy ab = 7 and a + b = 5. What is the value of $a^2 + b^2$?. Solution:

Step 1: From a + b = 5, we can know that $(a + b)^2 = 25$.

Step 2: Thus, $a^2 + 2ab + b^2 = 25$.

Advice: From step 2 we know the value of $a^2 + 2ab + b^2$. Since we also know the value of ab, we can derive $a^2 + b^2$.

Policy Output: Since $a^2+2ab+b^2=25$ and ab=7, we derive $a^2+b^2=(a^2+2ab+b^2)-2ab=25-14=11$.

This is an example of self-critic instruction.

Instruction: Given a science or math problem and a corresponding solution that may be incomplete, your task is to judge whether the solution has already reached a final answer or conclusion for the problem. If the solution has already reached a final answer or conclusion, you should directly output "Final answer reached". Otherwise, you should give some advice on how to solve the problem based on current steps or what to consider next.

Problem: Let a and b satisfy ab = 7 and a + b = 5. What is the value of $a^2 + b^2$?. **Solution:** Step 1: From a + b = 5, we can know that $(a + b)^2 = 25$.

Step 2: Thus, $a^2 + 2ab + b^2 = 25$.

Policy Output: The solution has not reached a final answer. Advice: From step 2 we know the value of $a^2 + 2ab + b^2$. Since we also know the value of ab, we can derive $a^2 + b^2$.

This is an example of LLM verify instruction.

Instruction: Given a science or math problem, a corresponding step-by-step solution, and the true answer of the problem, your task is to verify the answer obtained in the solution with the real answer. If the answer obtained in the solution is equivalent to the real one, output '1', otherwise output '0'. **Problem:** Let *a* and *b* satisfy ab = 7 and a + b = 5. What is the value of $a^2 + b^2$?. **Solution:** Step 1: From a + b = 5, we can know that $(a + b)^2 = 25$. Step 2: Thus, $a^2 + 2ab + b^2 = 25$. Step 3: Since ab = 7, we can derive that $a^2 + b^2 = (a^2 + 2ab + b^2) - 2ab = 25 - 14 = 11$. So the answer is 11. **Real Answer:** The value of $a^2 + b^2$ is 11.

LLM Output: 1

G Further Preliminaries of MCTS and LLM Reasoning with MCTS

G.1 Monte Carlo Tree Search (MCTS)

MCTS [63] is a search algorithm for optimal decision-making in large and complex combinatorial spaces. This algorithm represents search spaces as search trees and works on the principle of the best-first search based on the evaluations of stochastic simulations. This technique has been widely employed in multiple gaming scenarios and achieved tremendous success, such as AlphaGo and AlphaZero [64] for computer Go Game. The basic MCTS algorithm involves iteratively search process with four steps for building a search tree:

(1) Selection. The agent, starting from an empty tree's root node, traverses the search tree's visited nodes and selects the next node according to the given selection strategy until the scalable node or leaf node is reached.

(2) Expansion. If this algorithm arrives at an expandable node, it expands the search tree by selecting an unvisited child node.

(3) Simulation. After finishing the expansion, if the current node is in a non-terminal state, the algorithm will conduct one or multiple independent simulations from the current node until it reaches the terminal state. In this process, the actions are chosen at random.

(4) Backpropagation. The node statistics on the path from the current node to the root are updated based on the search results. Note that the scores assessed are based on the termination state achieved.

To trade off the less tested paths with the best strategy identified so far, MCTS maintains a proper balance between exploration and exploitation by maximizing the Upper Confidence Bounds for Trees

(UCT) when a child node k is selected as follows, UCT = $\overline{X}_k + 2C_p \sqrt{\frac{2 \ln n}{n_k}}$: where the first term,

 \overline{X}_k , is the average reward form arm k and this term encourages the exploitation of higher-reward choices. It is generally understood that \overline{X}_k to be within [0, 1]. In the second exploration term, $C_p > 0$ is a constant to satisfy the Hoeffding inequality with rewards in the range of [0, 1] [26]. n is the number of times the current node has been visited and n_k is the number of times child k has been

visited. Generally, $n_k = 0$ produces a UCT value of ∞ , so that all children of a node have a non-zero probability and are considered.

G.2 LLM Reasoning with Monte Carlo Tree Search

LLMs have been invented, used in the past for autoregressive text generation, and are now very great at reasoning. Reasoning algorithms include prompt-based chain-of-thought (CoT) [22], planning-based represented by tree-of-thought (ToT) [24], which successfully achieved the LLMs' reasoning performance improvement. ToT combines the power of tree search (e.g., depth/breadth-first search) as an algorithm and LLMs' power as a heuristic to tradeoff evaluation and generation. Reasoning via Planning (RAP) [59] with Monto Carlo Tree Search (MCTS) performs reasoning exploration and obtains reward reasoning paths.

Recent studies [60] present that Monte Carlo Tree Search (MCTS) agents benefit from task-specific extension and expansion of the research tree. Specifically, the MCTS agents provide appropriate selection strategies for the state of the visit to guide the upcoming search based on the evaluation results (e.g., rewards and number of times the node has been visited) produced by the rollout and backpropagation process. Its mechanism coordinates exploration and thought exploitation within search space, which is superior to traditional depth-first search (DFS) or breadth-first search (BFS) algorithms based on the Tree of Thought (ToT). Building on MCTS, some studies have also explored the ability of the reasoning agent to provide search guidance. In catalyst design, [65] proposed Monte Carlo Thought Search, using LLM for complex scientific reasoning queries. [59] presents Reasoning via Planning (RAP), which adopts MCTS as a planning algorithm and repurposes the LLM as both a world model and a reasoning agent. Others like [66] experiment using the value function, a byproduct of the Proximal Policy Optimization (PPO) process, to guide the token-level decoding based on MCTS. In general, these approaches improve LLM's reasoning ability, whereas their performance on some challenging science tasks remains unsatisfying. In addition, this series of methods differs from our contribution, where we propose a value model approach as reward functions for optimizing the reasoning path and improving model output.

H Limitations

In this section, we discuss some limitations of the ReST-MCTS*.

Generalization to other tasks, especially those without labels. Similar to many existing self-training works, ReST-MCTS* also relies on ground-truth oracle labels in a supervised dataset to filter the responses in the first place; in the future, we need to show ReST-MCTS* can generalize to other reasoning tasks outside of math (like coding, agent, conversation, etc); in addition, for those very complicated tasks that require multistep planning and reasoning (like implementing the whole software like SWE-Agent), which does not have ground-truth answers, we need to propose a better way to collect reward feedback (from few human labeling and symbolic execution or solver), and train a generalizable reward model that can work and help for a wider range of tasks.

Scale and diversity of proposed value model. Although we trained a value model based on Mistral-7B: MetaMATH that performs better than the most advanced value model MATH-SHEPHERD, a larger scale value model backbone is still needed for better PRM training. In addition, the initial training set of the training proposal PRM was generated by SciGLM, a model that focuses on mathematical and scientific reasoning tasks but still lacks generality. While the current PRM achieves the best results on multiple mathematical and scientific reasoning tasks, such as MATH and SciBench, it's worth exploring more diverse training sets to expand into various fields in the future, such as code generation and agent planning.

Self-training data filtering techniques. As we mentioned in Section 1, the quality of reasoning trajectory affects the effectiveness of self-training, and generating a high-quality training set plays an important role. Therefore, we train the iterative process reward model to guide the tree search direction to obtain high-quality trajectories. On the other hand, since well-trained value models can help filter out the top-k generated trajectories with the highest process values, we also expect that a stronger and larger LLM model as the backbone of the value model might help to gain more.

I Broader Impact

ReST-MCTS* aims to introduce a general self-training approach that uses MCTS* to automatically label and generate process rewards, which will help generate high-quality datasets and improve the reasoning capabilities of LLMs. Fine-tuning a variety of LLMs on synthesized high-quality datasets can directly improve the performance of value models and generators and help to avoid the cost of manually generating process rewards during the training process reward model. The disadvantage is that a single reward model cannot be scaled to multiple domains, and we can solve this problem by training various reward models together on various reasoning domains. We believe that on the whole, the advantages outweigh the disadvantages.

J Reproducibility

We have made significant efforts to ensure the reproducibility of our all experimental results. The training code, tree search algorithm, and the evaluation details for the ReST-MCTS* are public in our repository.

Training. Detailed training information about the value model, self-training backbones, and experimental settings can be found in Section 4.1.

Tree Search Algorithm. Regarding the enhanced tree search algorithm MCTS^{*}, please refer to the Algorithm 1 and public code.

Evaluation. We organized all evaluations, including the iterative self-training and value model, a variety of value models, performance comparison under the same search budget, and different reasoning policies. All details can be found in Section 4.2 for self-improvement evaluation and Section 4.3 for value models and reasoning policies comparison.

NeurIPS Paper Checklist

1. Claims

Question: Do the main claims made in the abstract and introduction accurately reflect the paper's contributions and scope?

Answer: [Yes]

Justification: We have provided the main claims of our research in the abstract and introduction.

Guidelines:

- The answer NA means that the abstract and introduction do not include the claims made in the paper.
- The abstract and/or introduction should clearly state the claims made, including the contributions made in the paper and important assumptions and limitations. A No or NA answer to this question will not be perceived well by the reviewers.
- The claims made should match theoretical and experimental results, and reflect how much the results can be expected to generalize to other settings.
- It is fine to include aspirational goals as motivation as long as it is clear that these goals are not attained by the paper.

2. Limitations

Question: Does the paper discuss the limitations of the work performed by the authors?

Answer: [Yes]

Justification: We have provided the limitations of our research in Section H.

Guidelines:

- The answer NA means that the paper has no limitation while the answer No means that the paper has limitations, but those are not discussed in the paper.
- The authors are encouraged to create a separate "Limitations" section in their paper.
- The paper should point out any strong assumptions and how robust the results are to violations of these assumptions (e.g., independence assumptions, noiseless settings, model well-specification, asymptotic approximations only holding locally). The authors should reflect on how these assumptions might be violated in practice and what the implications would be.
- The authors should reflect on the scope of the claims made, e.g., if the approach was only tested on a few datasets or with a few runs. In general, empirical results often depend on implicit assumptions, which should be articulated.
- The authors should reflect on the factors that influence the performance of the approach. For example, a facial recognition algorithm may perform poorly when image resolution is low or images are taken in low lighting. Or a speech-to-text system might not be used reliably to provide closed captions for online lectures because it fails to handle technical jargon.
- The authors should discuss the computational efficiency of the proposed algorithms and how they scale with dataset size.
- If applicable, the authors should discuss possible limitations of their approach to address problems of privacy and fairness.
- While the authors might fear that complete honesty about limitations might be used by reviewers as grounds for rejection, a worse outcome might be that reviewers discover limitations that aren't acknowledged in the paper. The authors should use their best judgment and recognize that individual actions in favor of transparency play an important role in developing norms that preserve the integrity of the community. Reviewers will be specifically instructed to not penalize honesty concerning limitations.

3. Theory Assumptions and Proofs

Question: For each theoretical result, does the paper provide the full set of assumptions and a complete (and correct) proof?

Answer: [Yes]

Justification: We have provided the theory assumptions and proofs of our research in Section B.1 and Section B.2.

Guidelines:

- The answer NA means that the paper does not include theoretical results.
- All the theorems, formulas, and proofs in the paper should be numbered and cross-referenced.
- All assumptions should be clearly stated or referenced in the statement of any theorems.
- The proofs can either appear in the main paper or the supplemental material, but if they appear in the supplemental material, the authors are encouraged to provide a short proof sketch to provide intuition.
- Inversely, any informal proof provided in the core of the paper should be complemented by formal proofs provided in appendix or supplemental material.
- Theorems and Lemmas that the proof relies upon should be properly referenced.

4. Experimental Result Reproducibility

Question: Does the paper fully disclose all the information needed to reproduce the main experimental results of the paper to the extent that it affects the main claims and/or conclusions of the paper (regardless of whether the code and data are provided or not)?

Answer: [Yes]

Justification: We have provided the experimental result reproducibility of our research in Section J.

Guidelines:

- The answer NA means that the paper does not include experiments.
- If the paper includes experiments, a No answer to this question will not be perceived well by the reviewers: Making the paper reproducible is important, regardless of whether the code and data are provided or not.
- If the contribution is a dataset and/or model, the authors should describe the steps taken to make their results reproducible or verifiable.
- Depending on the contribution, reproducibility can be accomplished in various ways. For example, if the contribution is a novel architecture, describing the architecture fully might suffice, or if the contribution is a specific model and empirical evaluation, it may be necessary to either make it possible for others to replicate the model with the same dataset, or provide access to the model. In general. releasing code and data is often one good way to accomplish this, but reproducibility can also be provided via detailed instructions for how to replicate the results, access to a hosted model (e.g., in the case of a large language model), releasing of a model checkpoint, or other means that are appropriate to the research performed.
- While NeurIPS does not require releasing code, the conference does require all submissions to provide some reasonable avenue for reproducibility, which may depend on the nature of the contribution. For example
 - (a) If the contribution is primarily a new algorithm, the paper should make it clear how to reproduce that algorithm.
- (b) If the contribution is primarily a new model architecture, the paper should describe the architecture clearly and fully.
- (c) If the contribution is a new model (e.g., a large language model), then there should either be a way to access this model for reproducing the results or a way to reproduce the model (e.g., with an open-source dataset or instructions for how to construct the dataset).
- (d) We recognize that reproducibility may be tricky in some cases, in which case authors are welcome to describe the particular way they provide for reproducibility. In the case of closed-source models, it may be that access to the model is limited in some way (e.g., to registered users), but it should be possible for other researchers to have some path to reproducing or verifying the results.
- 5. Open access to data and code

Question: Does the paper provide open access to the data and code, with sufficient instructions to faithfully reproduce the main experimental results, as described in supplemental material?

Answer: [Yes]

Justification: We have uploaded all codes of our research at https://github.com/THUDM/ ReST-MCTS.

Guidelines:

- The answer NA means that paper does not include experiments requiring code.
- Please see the NeurIPS code and data submission guidelines (https://nips.cc/ public/guides/CodeSubmissionPolicy) for more details.
- While we encourage the release of code and data, we understand that this might not be possible, so "No" is an acceptable answer. Papers cannot be rejected simply for not including code, unless this is central to the contribution (e.g., for a new open-source benchmark).
- The instructions should contain the exact command and environment needed to run to reproduce the results. See the NeurIPS code and data submission guidelines (https://nips.cc/public/guides/CodeSubmissionPolicy) for more details.
- The authors should provide instructions on data access and preparation, including how to access the raw data, preprocessed data, intermediate data, and generated data, etc.
- The authors should provide scripts to reproduce all experimental results for the new proposed method and baselines. If only a subset of experiments are reproducible, they should state which ones are omitted from the script and why.
- At submission time, to preserve anonymity, the authors should release anonymized versions (if applicable).
- Providing as much information as possible in supplemental material (appended to the paper) is recommended, but including URLs to data and code is permitted.

6. Experimental Setting/Details

Question: Does the paper specify all the training and test details (e.g., data splits, hyperparameters, how they were chosen, type of optimizer, etc.) necessary to understand the results?

Answer: [Yes]

Justification: We have provided the experimental setting and details of our research in Section E.1 and Section E.2.

Guidelines:

- The answer NA means that the paper does not include experiments.
- The experimental setting should be presented in the core of the paper to a level of detail that is necessary to appreciate the results and make sense of them.
- The full details can be provided either with the code, in appendix, or as supplemental material.

7. Experiment Statistical Significance

Question: Does the paper report error bars suitably and correctly defined or other appropriate information about the statistical significance of the experiments?

Answer: [Yes]

Justification: We have provided the experimental statistical significance of our research in Figure 2 in Section 4.3.

Guidelines:

- The answer NA means that the paper does not include experiments.
- The authors should answer "Yes" if the results are accompanied by error bars, confidence intervals, or statistical significance tests, at least for the experiments that support the main claims of the paper.

- The factors of variability that the error bars are capturing should be clearly stated (for example, train/test split, initialization, random drawing of some parameter, or overall run with given experimental conditions).
- The method for calculating the error bars should be explained (closed form formula, call to a library function, bootstrap, etc.)
- The assumptions made should be given (e.g., Normally distributed errors).
- It should be clear whether the error bar is the standard deviation or the standard error of the mean.
- It is OK to report 1-sigma error bars, but one should state it. The authors should preferably report a 2-sigma error bar than state that they have a 96% CI, if the hypothesis of Normality of errors is not verified.
- For asymmetric distributions, the authors should be careful not to show in tables or figures symmetric error bars that would yield results that are out of range (e.g. negative error rates).
- If error bars are reported in tables or plots, The authors should explain in the text how they were calculated and reference the corresponding figures or tables in the text.

8. Experiments Compute Resources

Question: For each experiment, does the paper provide sufficient information on the computer resources (type of compute workers, memory, time of execution) needed to reproduce the experiments?

Answer: [Yes]

Justification: We have provided the experiments compute resources of our research in Table 2 in Section 4.

Guidelines:

- The answer NA means that the paper does not include experiments.
- The paper should indicate the type of compute workers CPU or GPU, internal cluster, or cloud provider, including relevant memory and storage.
- The paper should provide the amount of compute required for each of the individual experimental runs as well as estimate the total compute.
- The paper should disclose whether the full research project required more compute than the experiments reported in the paper (e.g., preliminary or failed experiments that didn't make it into the paper).

9. Code Of Ethics

Question: Does the research conducted in the paper conform, in every respect, with the NeurIPS Code of Ethics https://neurips.cc/public/EthicsGuidelines?

Answer: [Yes]

Justification: We have reviewed the NeurIPS Code of Ethics and make sure to preserve anonymity. Our research is based on open-source models and datasets and we cite all original papers that produced the code package or dataset. There is nothing that violates the NeurIPS Code of Ethics in our work.

Guidelines:

- The answer NA means that the authors have not reviewed the NeurIPS Code of Ethics.
- If the authors answer No, they should explain the special circumstances that require a deviation from the Code of Ethics.
- The authors should make sure to preserve anonymity (e.g., if there is a special consideration due to laws or regulations in their jurisdiction).

10. Broader Impacts

Question: Does the paper discuss both potential positive societal impacts and negative societal impacts of the work performed?

Answer: [Yes]

Justification: We have provided the broader impacts of our research in Section I.

Guidelines:

- The answer NA means that there is no societal impact of the work performed.
- If the authors answer NA or No, they should explain why their work has no societal impact or why the paper does not address societal impact.
- Examples of negative societal impacts include potential malicious or unintended uses (e.g., disinformation, generating fake profiles, surveillance), fairness considerations (e.g., deployment of technologies that could make decisions that unfairly impact specific groups), privacy considerations, and security considerations.
- The conference expects that many papers will be foundational research and not tied to particular applications, let alone deployments. However, if there is a direct path to any negative applications, the authors should point it out. For example, it is legitimate to point out that an improvement in the quality of generative models could be used to generate deepfakes for disinformation. On the other hand, it is not needed to point out that a generic algorithm for optimizing neural networks could enable people to train models that generate Deepfakes faster.
- The authors should consider possible harms that could arise when the technology is being used as intended and functioning correctly, harms that could arise when the technology is being used as intended but gives incorrect results, and harms following from (intentional or unintentional) misuse of the technology.
- If there are negative societal impacts, the authors could also discuss possible mitigation strategies (e.g., gated release of models, providing defenses in addition to attacks, mechanisms for monitoring misuse, mechanisms to monitor how a system learns from feedback over time, improving the efficiency and accessibility of ML).

11. Safeguards

Question: Does the paper describe safeguards that have been put in place for responsible release of data or models that have a high risk for misuse (e.g., pretrained language models, image generators, or scraped datasets)?

Answer: [Yes]

Justification: Our research is based on open-source models and datasets and we cite all original papers that produced the code package or dataset. There is no risk of misuse in our work.

Guidelines:

- The answer NA means that the paper poses no such risks.
- Released models that have a high risk for misuse or dual-use should be released with necessary safeguards to allow for controlled use of the model, for example by requiring that users adhere to usage guidelines or restrictions to access the model or implementing safety filters.
- Datasets that have been scraped from the Internet could pose safety risks. The authors should describe how they avoided releasing unsafe images.
- We recognize that providing effective safeguards is challenging, and many papers do not require this, but we encourage authors to take this into account and make a best faith effort.

12. Licenses for existing assets

Question: Are the creators or original owners of assets (e.g., code, data, models), used in the paper, properly credited and are the license and terms of use explicitly mentioned and properly respected?

Answer: [Yes]

Justification: Our research is based on open-source models and datasets and we cite all original papers that produced the code package or dataset. And we select the proper license when we submit this work.

Guidelines:

- The answer NA means that the paper does not use existing assets.
- The authors should cite the original paper that produced the code package or dataset.

- The authors should state which version of the asset is used and, if possible, include a URL.
- The name of the license (e.g., CC-BY 4.0) should be included for each asset.
- For scraped data from a particular source (e.g., website), the copyright and terms of service of that source should be provided.
- If assets are released, the license, copyright information, and terms of use in the package should be provided. For popular datasets, paperswithcode.com/datasets has curated licenses for some datasets. Their licensing guide can help determine the license of a dataset.
- For existing datasets that are re-packaged, both the original license and the license of the derived asset (if it has changed) should be provided.
- If this information is not available online, the authors are encouraged to reach out to the asset's creators.

13. New Assets

Question: Are new assets introduced in the paper well documented and is the documentation provided alongside the assets?

Answer: [Yes]

Justification: Our research is based on open-source models and datasets and we cite all original papers that produced the code package or dataset. In addition, we submit all code in the anonymized zip file.

Guidelines:

- The answer NA means that the paper does not release new assets.
- Researchers should communicate the details of the dataset/code/model as part of their submissions via structured templates. This includes details about training, license, limitations, etc.
- The paper should discuss whether and how consent was obtained from people whose asset is used.
- At submission time, remember to anonymize your assets (if applicable). You can either create an anonymized URL or include an anonymized zip file.

14. Crowdsourcing and Research with Human Subjects

Question: For crowdsourcing experiments and research with human subjects, does the paper include the full text of instructions given to participants and screenshots, if applicable, as well as details about compensation (if any)?

Answer: [NA]

Justification: Our research does not involve crowdsourcing nor research with human subjects.

Guidelines:

- The answer NA means that the paper does not involve crowdsourcing nor research with human subjects.
- Including this information in the supplemental material is fine, but if the main contribution of the paper involves human subjects, then as much detail as possible should be included in the main paper.
- According to the NeurIPS Code of Ethics, workers involved in data collection, curation, or other labor should be paid at least the minimum wage in the country of the data collector.

15. Institutional Review Board (IRB) Approvals or Equivalent for Research with Human Subjects

Question: Does the paper describe potential risks incurred by study participants, whether such risks were disclosed to the subjects, and whether Institutional Review Board (IRB) approvals (or an equivalent approval/review based on the requirements of your country or institution) were obtained?

Answer: [NA]

Justification: Our research does not involve crowdsourcing nor research with human subjects.

Guidelines:

- The answer NA means that the paper does not involve crowdsourcing nor research with human subjects.
- Depending on the country in which research is conducted, IRB approval (or equivalent) may be required for any human subjects research. If you obtained IRB approval, you should clearly state this in the paper.
- We recognize that the procedures for this may vary significantly between institutions and locations, and we expect authors to adhere to the NeurIPS Code of Ethics and the guidelines for their institution.
- For initial submissions, do not include any information that would break anonymity (if applicable), such as the institution conducting the review.