Croissant: A Metadata Format for ML-Ready Datasets

Mubashara Akhtar^{1*}, Omar Benjelloun^{2*}, Costanza Conforti^{2*}, Luca Foschini^{3*}, Pieter Gijsbers⁴, Joan Giner-Miguelez^{5,22*}, Sujata Goswami⁶, Nitisha Jain^{1*}, Michalis Karamousadakis⁷, Satyapriya Krishna⁸, Michael Kuchnik^{9*}, Sylvain Lesage^{10*}, Quentin Lhoest^{10*}, Pierre Marcenac^{2*}, Manil Maskey¹¹, Peter Mattson², Luis Oala^{12*}, Hamidah Oderinwale¹³, Pierre Ruyssen^{2*}, Tim Santos¹⁴, Rajat Shinde^{15*}, Elena Simperl^{1,16*}, Arjun Suresh¹⁷, Goeffry Thomas^{2,18*}, Slava Tykhonov^{19*}, Joaquin Vanschoren^{4*}, Susheel Varma³, Jos van der Velde^{4*}, Steffen Vogler²⁰, Carole-Jean Wu⁹, Luyao Zhang²¹ Authors in alphabetical order

*Core contributors ¹King's College London, ²Google, ³Sage Bionetworks, ⁴Eindhoven University of Technology, ⁵Universitat Oberta de Catalunya, ⁶Oak Ridge National Laboratory, ⁷Plaixus Ltd, ⁸Harvard University, ⁹Meta, ¹⁰Hugging Face, ¹¹NASA, ¹²Dotphoton, ¹³McGill University, ¹⁴Graphcore, ¹⁵NASA IMPACT & UAH, ¹⁶Open Data Institute, ¹⁷GATE Overflow, India, ¹⁸Kaggle, ¹⁹DANS-KNAW, ²⁰Bayer, ²¹Duke Kunshan University, ²²Barcelona Supercomputing Center (BSC)

Abstract

Data is a critical resource for machine learning (ML), yet working with data remains a key friction point. This paper introduces Croissant, a metadata format for datasets that creates a shared representation across ML tools, frameworks, and platforms. Croissant makes datasets more discoverable, portable, and interoperable, thereby addressing significant challenges in ML data management. Croissant is already supported by several popular dataset repositories, spanning hundreds of thousands of datasets, enabling easy loading into the most commonly-used ML frameworks, regardless of where the data is stored. Our initial evaluation by human raters shows that Croissant metadata is readable, understandable, complete, yet concise.

1 Introduction

Recent machine learning (ML) advances highlight the critical role of data management in achieving technological breakthroughs. Yet, working with data remains time-consuming and painful due to a wide variety of data formats, the lack of interoperability between tools, and the difficulty of discovering and combining datasets [1]. [2]. Data's prominent role in ML also leads to questions about its responsible use for training and evaluating ML models in areas such as licensing, privacy, or fairness, among others [3]. New approaches are needed to make datasets easier to work with, while also addressing concerns around their responsible use.

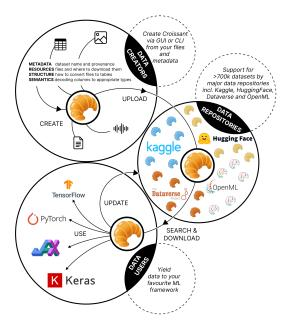
This paper presents *Croissant*, a metadata format designed to improve ML datasets' discoverability, portability, reproducibility, and interoperability. Croissant makes datasets "ML-ready" by recording ML-specific metadata that enables them to be loaded directly into ML frameworks and tools (see Figure 2 for sample code). Croissant describes datasets' attributes, the resources they contain, and their structure and semantics. This uniform description streamlines their usage and sharing within the ML community and between ML platforms and tools while fostering responsible ML practices. Figure 1 gives an overview of the Croissant lifecycle and ecosystem.

Croissant can describe most types of data commonly used in ML workflows, such as images, text, audio, or tabular. While datasets come in a variety of data formats and layouts, Croissant exposes a unified "view" over these resources. It lets users add semantic descriptions and ML-specific information. The Croissant vocabulary [5] does not require changing the underlying data representation, and can thus be easily added to existing datasets, and adopted by dataset repositories.

¹A shorter preliminary introduction to Croissant was presented at the DEEM 2024 workshop [4].

To assess Croissant's usability, we conducted a preliminary usability evaluation on metadata creation for language, vision, audio, and multimodal datasets. Several practitioners annotated ten widely used ML datasets. We analyzed the consistency of their responses and collected their feedback on Croissant.

The remainder of the paper is structured as follows: in Section 2 we contextualize related work. In Section 3 we describe the Croissant format, its integrations, and the tools that support it. Section 4 comprises the user study and discusses its results and limitations.



Related Work

Figure 1: The Croissant lifecycle and ecosystem.

While there have been many prior efforts in standardizing dataset meta-

data, they typically lack ML-specific support, do not work with existing ML tools, or lag behind the demands of dynamically evolving requirements, such as responsible ML. We outline the state of the field below.

Vocabularies for Dataset Documentation. Dataset documentation is indispensable for effective data management and serves as a foundational element for training and evaluating ML models [6]. Metadata descriptions of datasets enhance their discoverability, interoperability, and usability, which is critical for advancing research and data-driven applications. Ontologies and vocabularies are semantic web tools used to standardize dataset documentation. While vocabularies comprise sets of terms and their meanings to describe data consistently, ontologies provide a structured framework to define and relate these concepts within a domain. Ontologies and vocabularies are evaluated for their coverage (i.e., do they represent all relevant concepts), accuracy (correctness of definitions and relationships), consistency (no logical contradictions), and usability (ease of use and integration). This is done through methods like competency questions, expert validation, and use-case testing [7]].

Standards for Catalogs and Metadata. With the increase of data availability online, various efforts have focused on making data both discoverable and user-friendly by supplementing datasets with comprehensive metadata. This metadata may include details about the dataset, such as authorship, format, and intended use, all structured consistently to support automated processing and retrieval. Key efforts towards documentation have led to the creation of standards like the Data Catalog Vocabulary (DCAT) 🔞 and the Dataset vocabulary in schema.org 📵 DCAT facilitates interoperability among web-based data catalogs, enabling users to aggregate, classify, and filter datasets efficiently. Schema org [10] acts as a de facto standard for metadata, helping search engines discover and index published web content, including datasets, thus enhancing dataset accessibility and understandability. This versatility allows schema.org to describe a wide array of content types effectively. Other frameworks, such as Data Packages [III] and CSV on the Web [I2] support methods for describing and exchanging tabular data. The Global Alliance for Genomics and Health's Data Use Ontology (DUO) [13] refines data usage terms with optional modifiers, improving clarity in genomic data sharing agreements. Efforts towards integration of FAIR principles (Findability, Accessibility, Interoperability, and Reusability) [14] in metadata vocabularies are also noteworthy. Despite their utility for specific domains and formats, these standards do not entirely meet the specialized needs of data management within the ML domain. In this context, the compliance of ML-ready datasets with the FAIR principles is a primary need for improving discoverability, portability and reproducibility in the ML ecosystem. The adoption of standard metadata description practices across the broader community further enhances the interoperability of ML datasets from diverse domains.

```
# 1. Point to a local or remote Croissant JSON file
import mlcroissant as mlc
url = "https://huggingface.co/api/datasets/fashion_mnist/croissant"
# 2. Inspect metadata
print(mlc.Dataset(url).metadata.to_json())
# 3. Use Croissant dataset in your ML workload
import tensorflow_datasets as tfds
builder = tfds.core.dataset_builders.CroissantBuilder(
    jsonld=url, file_format="array_record")
builder.download_and_prepare()
# 4. Split for training/testing
train, test = builder.as_data_source(
    split=["default[:80%]", "default[80%:]"])
```

Figure 2: Users can easily inspect datasets (e.g., Fashion MNIST [24]) and use them in data loaders with Croissant. See Supplementary material or visit https://github.com/mlcommons/croissant for more examples.

Operationalizing Responsible ML through Data Work. Data-centric ML [2] [15] is increasingly seen as critical to the development of trustworthy ML systems, including aspects such as fairness, accountability, transparency, data privacy and governance, safety, and robustness [16]. Seminal works, such as Datasheets for Datasets [6] and Data Statements [17], have emphasized the importance of dataset documentation to assess and increase the trustworthiness of ML systems. Several related documentation efforts such as Data Cards [18] and Data Nutrition Labels [19] have been inspired them. ML data repositories, such as Kaggle [20], OpenML [21] and Hugging Face [22], have initiated their own metadata documentation efforts. Hugging Face, for example, provides Dataset Cards [23] that include summaries, fields, splits, potential social impacts, and biases inherent in the datasets.

These approaches typically rely on data documentation written in natural language, without a standard machine-readable representation, which makes data documentation challenging for machines to read and process. Croissant fills this gap by providing a standardized framework for data documentation that ensures semantic consistency and machine readability, thereby facilitating seamless integration with existing tools and frameworks used by the ML community.

3 The Croissant Format

The Croissant format is a community-driven metadata vocabulary for describing datasets that builds on Schema.org [10]. Croissant is divided into four layers: (i) The Dataset Metadata Layer, containing relevant information such as name, description, and version. (ii) The Resource Layer describes the source data used in the dataset. (iii) The Structure Layer, describing and organizing the structure of the resources. (iv) The Semantic Layer, which provides ML-specific data interpretation and semantics. A more detailed description of the Croissant format can be found in the official specification [5]. Documentation and code is available online.

In the remainder of this section, we illustrate each layer with examples from popular ML datasets. Afterwards, we briefly describe the Croissant Responsible AI extension, and then provide an overview of ML frameworks, tools, and repositories that currently support Croissant.

3.1 The Dataset Metadata Layer

Croissant dataset descriptions, illustrated in Figure 3 are based on schema.org/Dataset, a widely adopted vocabulary for datasets on the Web [9], hence ensuring interoperability with existing standards and tools. Croissant specifies constraints on which schema.org properties are required, recommended and optional, and adds additional properties, e.g., to represent snapshots, live datasets, and citation information.

https://docs.mlcommons.org/croissant/

```
"@id": "images",
      "@type": "sc:Dataset",
"name": "PASS",
                                                                                "@type": "cr:RecordSet",
"key": "images/hash",
       "dct:conformsTo":
                                                                                 "field": [
                                                                                   { "@id": "images/image_content",
 "@type": "cr:Field",
 "dataType": "sc:ImageObject",
           "http://mlcommons.org/croissant/1.0",
       "description":
       . "PASS is a large-scale image
      dataset ... ",
"citeAs": "@Article{asano21pass, ... ",
                                                                                      "source": {
                                                                                         "file Set": { "@id": "image-files" },
       "license": "cc-by-4.0",
                                                                                         "extract": { "fileProperty ": "content" }
                                                                         11
           "https://www.robots.ox.ac.uk/.../pass/"
                                                                          12
10
                                                                          13
                                                                                      "@id": "images/hash",
"@type": "cr:Field"
11
       "distribution": [
                                                                          14
                                                                          15
12
         "@id": "metadata",
"@type": "cr:FileObject",
                                                                                      "dataType": "sc:Text",
13
                                                                         16
                                                                         17
                                                                                      "source": {
14
                                                                                         "fileSet": {"@id": "image-files"},
"extract": {"fileProperty":
15
          "contentUrl":
                                                                          18
          "https://zenodo.org/661...",
                                                                          19
           sha256": "0b033707ea49365a5ffdd1461..."
                                                                                     "filename"},
16
          "encodingFormat": "text/csv'
                                                                                          "transform": { "regex ":
17
                                                                         20
                                                                                     "([^\\/]*)\\.jpg"}
18
19
                                                                         21
         "@id": "pass0",
"@type": "cr:FileObject",
20
                                                                         22
                                                                                        references": {
                                                                                         "fileObject": {"@id": "metadata"},
21
                                                                         23
          "contentUrl":
                                                                                         "column": "hash"
22
                                                                         24
          " https://zenodo.org/661..."
                                                                         25
          "sha256": "0be3a104d6257d83296460b...",
"encodingFormat": "application/x-tar"
                                                                                   },
{ "@id": "images/coordinates",
23
                                                                         26
24
                                                                         27
                                                                                      "@type": "cr:Field",
"dataType": "sc:GeoCoordinates",
25
                                                                         28
26
                                                                         29
         "@id": "image-files",
"@type": "cr:FileSet",
"containedIn": { "@id":"pass0" }
                                                                                      "subField": [
{ "@id": "images/coordinates/latitude",
27
                                                                         30
28
                                                                         31
                                                                                            "@type": "cr:Field",
"source": {
29
                                                                         32
         "includes": "*.jpg",
"encodingFormat": "image/jpeg"
30
                                                                         33
                                                                                               "fileObject": {"@id": "metadata"},
"column": "latitude"}
31
                                                                         34
32
                                                                         35
                                                                                        },
{ "@id": "images/coordinates/longitude",
33
                                                                         36
                                                                                       { "@id": "magescoor"
"@type": "cr:Field",
"source": {
"fileObject": { "
34
                                                                         37
35
                                                                         38
36
                                                                         39
                                                                                               "fileObject": {"@id": "metadata"},
"column": "longitude"}
37
                                                                         40
38
                                                                         41
39
                                                                         42
                                                                                        }]
40
                                                                         43
                                                                                   }]
```

Figure 3: Dataset metadata and resources for the PASS dataset.

Figure 4: A RecordSet that joins images and structured metadata from the PASS dataset.

3.2 The Resources Layer

This layer represents the data resources (e.g., files) of the dataset. Schema.org properties are insufficient to adequately describe dataset contents with complex layouts, which are common for ML datasets. This layer provides two primitive classes to address this limitation and describe dataset resources: FileObject to describe individual files and FileSet to describe sets of files.

Figure 3 shows an excerpt of the Croissant definition of the PASS dataset [25], where declarations of object names are highlighted in yellow, with references in orange. This distribution includes two FileObjects: a CSV file containing metadata about the dataset (line 13) and an archive file containing images (line 20). Moreover, FileSet (in line 27) is used to refer to a collection of images, videos, or text files that contain the (unlabeled) data used for training and inference. Since there can be numerous files, FileSets are specified with inclusion/exclusion filters (e.g., a pattern matching all files that should be included) as shown on line 30.

3.3 The Structure Layer

While FileObject and FileSet describe a dataset's resources, they lack information on how the content of the resources is organized. This is addressed with RecordSet, which allows loading data of various formats into a standard representation, including structured (CSV and JSON) and

unstructured (text, audio, and video) data. Handling all data formatting information in one layer abstracts away format heterogeneity, addressing a key challenge in processing and loading ML data.

RecordSet provides a common structure description for records that may contain multiple fields, which can be used across different modalities. As an example, Figure 4 shows a RecordSet combining images from PASS with additional features from a metadata CSV file. Each Field in the RecordSet defines the source of its data, which may refer to the contents of elements in a FileSet. For instance, the Field images/image_content in line 9 refers to the image-files FileSet and also points to the specific property to extract in line 10.

Fields can be nested, as we can see in the images/coordinates field, which contains two subfields: images/coordinates/latitude and images/coordinates/longitude. Croissant supports nesting entire RecordSets, e.g., to add annotations (e.g. object bounding boxes) to images, where each image may correspond to multiple structured annotations. See Croissant's COCO definition for a representative example. RecordSet also supports joining heterogeneous data and data manipulation methods, like JSON Path and regular expressions, for flexible data extraction and transformation.

3.4 The Semantic Layer

The semantic layer introduces a number of useful features in the context of ML data. These are implemented using the primitives defined in the previous sections, generally as new classes or properties defined in the Croissant namespace. Semantic typing is used to describe important aspects of ML practice, such as the dataset splits (train, test, validation) as well as dataset labels. Additionally, semantic typing is used to describe commonly used data types, such as bounding boxes, categorical data, or segmentation masks. As an example, in Figure 4, the structured Field images/coordinates has the dataType GeoCoordinates/latitude and images/coordinates/latitude and images/coordinates/longitude are implicitly mapped to the latitude and longitude properties associated with that class, because their names match by suffix.

3.5 The Croissant-RAI Extension

Croissant-RAI [27] is an extension of the Croissant format that builds on existing responsible AI (RAI) dataset documentation approaches, such as Data Cards [18] and Datasheets for Datasets [6], making it easier to publish, discover, and reuse RAI metadata. The extension was developed around RAI use cases such as documenting the data life cycle, data labeling and participatory processes, information for AI safety, fairness assessments, and regulatory compliance. It was developed through a multi-step, iterative vocabulary engineering process. Based on the target use cases, a list of properties was defined through evaluation of related dataset documentation vocabularies and the Croissant vocabulary with an aim to detect overlaps and gaps. The resulting properties were evaluated by annotating example datasets to verify their usability and usefulness. For more details, see [28].

3.6 Croissant Tools and Integrations

In parallel with the definition of the Croissant format, we have pursued a number of integrations, with the goals of 1) making Croissant immediately useful to users, and 2) grounding Croissant in the requirements of real-world datasets and tools. Figure I gives an overview of the Croissant ecosystem.

Data Repositories. Croissant has been integrated into three major dataset repositories: Hugging Face Datasets, Kaggle Datasets, and OpenML, which together describe over 400,000 datasets in the Croissant format. This integration has succeeded with minimal effort because Croissant is an extension of the widely adopted Schema.org/Dataset vocabulary and does not require changing the existing data layout. Supporting Croissant involved adding additional fields to existing metadata. Furthermore, most repositories offer normalized data representations (Hugging Face and OpenML convert most datasets to Parquet) and their own data types (such as relational schemas for tabular data). Consequently, the conversion to Croissant primarily focuses on managing these data formats and specifying associated data types as RecordSet definitions.

https://github.com/mlcommons/croissant/blob/main/datasets/1.0/coco2014/metadata.jsonhttp://schema.org/GeoCoordinates

In addition to the support from individual data repositories, Croissant is also supported by Google Dataset Search [29]. When a user searches for a query that returns Croissant datasets, a special filter allows them to restrict the results to only Croissant datasets. This functionality allows users to effectively search for Croissant datasets across data repositories and the entire web.

ML Frameworks. Croissant's reference implementation is a standalone Python librarythat supports the validation of Croissant dataset descriptions, their programmatic creation and manipulation, and serialization into JSON-LD. To consume data, the library provides an iterator abstraction that interoperates with existing data loaders. The TensorFlow Datasets [30] library provides a dataset builder that prepares the dataset on disk in a format compatible with JAX, TensorFlow and PyTorch loaders. Alternatively, frameworks such as PyTorch DataPipes [31] interface with the Croissant library by wrapping the iterator directly. We anticipate that additional optimization opportunities will arise with more varied and larger datasets, perhaps requiring distributed execution as well as more advanced operator scheduling.

Croissant Editor. Croissant is primarily a machine readable format (in JSON-LD), so users may find it hard to create dataset descriptions by hand. We developed the Croissant Editor (also on GitHub), a tool that lets users visually create and modify Croissant datasets. The Croissant Editor provides form-based editing and validation of Croissant metadata, and bootstraps the definition of resources and RecordSets by inferring them from the data uploaded by the user. The editor integrates the Croissant Responsible AI extension, and guides users in describing RAI aspects of their datasets.

3.7 The Croissant Working Group

We designed the Croissant format in an open and participatory way. The MLCommons Croissant Working Group (WG) consists of diverse stakeholders and domain experts from academia, industry, research organizations, and collaborative networks such as the AI for Public Good network. Use cases were discussed and presented to WG members (including domain experts) as they were developed, ensuring that diverse views and priorities were covered. The schema is designed to be modular and extensible, allowing for domain-specific attributes and concerns to be integrated into the Core Croissant format. We continuously collect feedback from working group members and users and are committed to incorporating this feedback in future versions of Croissant. Additionally, Croissant is based on schema.org, a well-established vocabulary.

4 Croissant Evaluation: A User Study with ML Practitioners

This section describes the user study we conducted to evaluate the Croissant metadata format. We asked machine learning practitioners to annotate a variety of datasets commonly used in the ML community. Human annotators authored a subset of the Croissant and Croissant-RAI attributes and assessed them based on criteria commonly used in vocabulary evaluation [32].

4.1 The User Study Process

Recruitment of Annotators and Annotation Process. We recruited nine volunteers from the Croissant development community who were all proficient in English with backgrounds in vocabulary and ontology engineering, dataset documentation, ML benchmarking, and responsible AI. We collected demographic information from all annotators, which we published in the user study report [33]. For each one of the ten datasets, we collected metadata definitions from three annotators, resulting in thirty annotations. Each human annotator assessed approximately three datasets on average, with three annotating one dataset and one person annotating six datasets.

The instructions for the annotators were comprised of: (i) a short introduction to the Croissant metadata format; (ii) the purpose of the user study; (iii) the definitions of the requested Croissant and Croissant-RAI attributes; (iv) links to the format specifications, and (v) a link to each dataset

https://www.tensorflow.org/datasets/format_specific_dataset_builders#croissantbuilder

 $^{^6}$ https://huggingface.co/spaces/MLCommons/croissant-editor

https://github.com/mlcommons/croissant/tree/main/editor

⁸See the MLCommons website for further details: https://mlcommons.org/working-groups/data/croissant/

⁹We publish the user study specifications and collected data [33].

Criteria	Question	Answer Options				
Answer Confidence	How confident are you that your	1 (no confidence)				
Answer Confidence	provided annotations are correct?	5 (very confident that annotations are correct)				
	How well did you understand the	1 (I don't understand the dataset at all) -				
Dataset Understanding	dataset (e.g. the task, domain,	5 (the dataset incl. its purpose, creation, etc.				
	modality, etc.)?	is very clear and understandable for me)				
	Is there any (in your opinion	1 (yes, there is lots of critical information about				
Completeness	important) information about the	the dataset that Croissant does not capture) -				
	dataset which you can't define	5 (no, every important information about this				
	using Croissant?	dataset, which might be useful for ML users,				
	using Croissant:	is capture in Croissant attributes)				
Conciseness	Did you find any attributes redundant	1 (yes, there are lots of redundant attributes) -				
Concisciess	and not definable for this dataset?	5 (no, none of the attributes is redundant)				
	How intuitive are the attributes names	1 (not intuitive at all, for each single attribute				
Readability	for you? A name is not intuitive if	I checked the specification to understand it) - 5 (very intuitive, based on the name I could				
	you need to check the specification					
	to understand the attribute's name?	understand the attribute very well)				
Understandability	Rate the ease of understanding	1 (Understanding the spec. was very hard) -				
Understandaumty	the Croissant specification.	5 (the spec. is very easy to understand)				

Table 1: Post-annotation assessment: Criteria, corresponding questions, and answer scales.

in the Hugging Face repository. Prior to starting the user study, we obtained ethical clearance and informed annotators about the data being collected and its purpose. For each dataset, annotators filled out a provided JSON template with the sixteen attributes to complete. Afterwards, annotators answered questions about their level of understanding of the datasets (see Table 1), and indicated their confidence in the annotations they provided on a Likert scale 34 between 1 and 5. We followed previous research 35 suggesting that confidence ratings can serve as a tool to understand potential annotation inconsistencies. The user study began in April 2024 and lasted approximately five weeks.

Selection of Croissant Attributes. We selected ten attributes from Croissant's Dataset Layer (see Section $\boxed{3.1}$) and six Croissant-RAI attributes (Section $\boxed{3.5}$). We selected attributes that (i) require manual specification, (ii) can be defined by dataset users using the following resources: the dataset itself, a publication describing the dataset, and the Hugging Face dataset card if available, and (iii) support the discoverability and reproducibility of datasets, along the lines of previous literature on improving dataset usability via documentation. For example, missing or limited descriptions of datasets reduce their discoverability and hinder practitioners from using the dataset as intended $\boxed{36}$. Moreover, lack of information on data reproducibility, e.g., about the data collection and curation process, also impacts the dataset's adoption in the ML community $\boxed{36}$. Table $\boxed{2}$ and Table $\boxed{3}$ list the attributes selected for this study.

ML Datasets. We selected commonly used ML datasets from the language, vision, and audio modalities, based on their popularity on the Hugging Face (HF) Datasets repository. We further filtered datasets to require (a) a pre-existing Croissant description, (b) a dataset card in HF Datasets, and (c) a publication that describes the dataset creation process. Table $\boxed{4}$ lists all datasets.

Evaluation. To evaluate the collected attribute annotations, we studied the provided answers and assessed the agreement among annotators. To measure agreement for textual attributes (e.g., sc:description), we calculated BLEU scores between attribute annotations, which were in textual form and did not allow for inter-annotator agreement scores commonly used for measuring agreement based on categorical data. The BLEU metrics [37] measure text similarity based on overlapping 4-grams in text pairs. The score can be between [0,1] with 1 indicating perfect match between both compared texts. Hence, a score closer to one indicates higher agreement among all three annotations available for the respective attribute and dataset.

4.2 Mapping Evaluation Criteria to Croissant

Previous literature proposes different criteria for vocabulary evaluation [32] [48]. Following prior work [48], we evaluate Croissant on the five criteria we outline below. We further discuss how the criteria translate to Croissant and specify questions to evaluate each criterion in the context of our user study.

Property	Property	RAI Use Case	Dataset	Modality
sc:description	rai:dataCollection	Data life cycle	MMLU [38]	Language
sc:license	rai:dataCollectionTimeframe	Data life cycle	Dolly-15k [39]	Language
sc:name	rai:dataAnnotationPlatform	Data labelling	FLORES [40]	Language
sc:url	rai:annotatorDemographics	Data labelling	CIFAR10 [41]	Vision
sc:creator	rai:dataUseCases	AI safety and	MSCOCO [42]	Vision
sc:publisher		fairness evaluation	Visual Genome [43]	Vision
sc:datePublished	rai:personalSensitiveInformation	Compliance	MMMU [44]	VL
sc:inLanguage			MathVista [45]	VL
cr:citeAs			MLS_Eng [46]	Audio
cr:isLiveDataset			librispeech_asr [47]	Audio

Table 2: Annotated Table 3: Annotated Croissant-RAI attributes. Table 4: Annotated datasets. Croissant attributes.

- (1) **Consistency.** The criterion evaluates if a vocabulary is consistent and free of contradictions in its attribute definitions [32]. To measure Croissant's consistency, we studied how well annotations by different annotators for the same attribute and dataset aligned, i.e. based on the agreement among annotators.
- (2) **Completeness.** A vocabulary is complete if it covers the specified intent. While Croissant is an ongoing effort and not fully complete, we evaluated during the user study if Croissant currently misses any attributes necessary to capture important information about commonly used ML datasets. We asked annotators to flag any important information about the datasets they annotated that could not be defined using Croissant.
- (3) **Conciseness.** The conciseness criterion assesses whether a vocabulary avoids useless definitions and is free of redundancies. We measured this by asking annotators if they found any Croissant attributes redundant or not definable for the studied ML datasets.
- (4) **Readability.** The readability criteria assess how intuitive the attribute names are. After completing the annotations, we asked annotators to indicate on a Likert scale of 1 to 5 how intuitive they found Croissant attribute names to be.
- (5) **Understandability.** The understandability criteria evaluates how easily user can understand Croissant attributes from the provided documentation. During our user study, we instructed annotators to use the Croissant specifications [5] [27] and prompted them afterwards with questions.

4.3 Results and Discussion

This section analyses data collected during the user study. First, we evaluate the answers to the questions listed in Table [1]. Second, we study the annotation of Croissant and Croissant-RAI attributes.

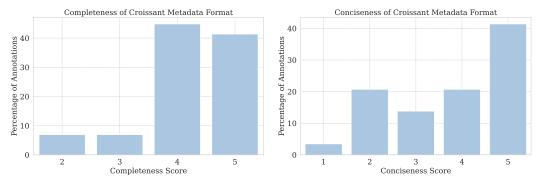


Figure 5: Answers to the *completeness* question. Figure 6: Answers to the *conciseness* question.

Criteria Evaluation. Assessing annotators' ratings for the criteria in Table $\boxed{1}$, we find that for over 80% of annotations (25 out of 30 annotations), Croissant attributes capture important information about the datasets (see Figure $\boxed{5}$). For the conciseness criteria, we found a higher variance in ratings. While most annotations state that none or few requested attributes are redundant for the dataset (approx. 60%), seven annotations (around 23%) state that some attributes are redundant

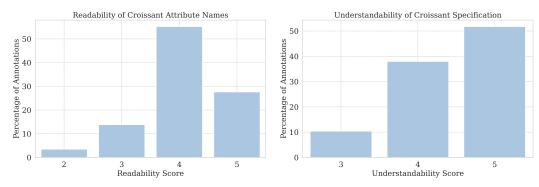


Figure 7: Answers to the *readability* question. Figure 8: Answers to *understandability* question.

or not definable. This was due to Croissant-RAI attributes, e.g., rai:annotatorDemographics and rai:personalSensitiveInformation, which was either missing from the dataset's documentation or difficult to extract it. The majority of annotations (around 83%) found Croissant and Croissant-RAI attribute names intuitive, resulting in high *readability* scores (Figure 7). However, one attribute pair commonly confused annotators: sc:creator and sc:publisher. These attributes come from the schema.org vocabulary, which Croissant builds upon, and are already widely used to describe datasets on the Web. On the bright side, around 90% of annotations stated that the specifications were understandable(Figure 8).

In addition to criteria-related questions, we asked annotators how confident they were regarding the correctness of their annotations and their understanding of the datasets. For the majority of annotations (more than 75%), their annotators selected that they were very confident. We found that the annotations with moderate confidence were indeed the ones with lower agreement on attribute values. Moreover, for the majority of annotations, the annotators selected that they had a clear understanding of the datasets, with around 80% selecting four or five on the five point scale (see Table 1), which gave us strong confidence in the data collected through this study.

Attributes Evaluation. Table provides BLEU scores 37 as a measure of agreement for annotated text attributes. Overall, the average BLEU scores for Croissant attributes (0.55) is higher than for Croissant-RAI attributes (0.41). This difference can be attributed to several factors. First, multiple RAI attributes require a free-form text answer, which is more likely to differ across annotations than categorical or short-answer attributes such as sc:name, sc:url, or sc:inLanguage. Second, Croissant attributes are more easily extractable from the dataset's page on Hugging Face or from the introduction of the corresponding publication, while Croissant-RAI attributes often require detailed studying of the publication to find relevant RAI information, such as demographic information.

Attributes' average BLEU scores also diverges based on their expected values. Attributes with Text as the expected value have an average BLEU score of 0.4 while Date/Datetime attributes have an average score of 0.47 [10] Attributes with predefined values such as Language or Url, have an average score of 0.59, indicating higher agreement. For example, comparing annotations across attributes, we observe the highest BLEU scores for sc:license. This is largely attributable to the fact that, while being free-form text, there is less variety in the attribute's annotations and therefore more matching 4-grams. The low BLEU score for the MathVista dataset is due to one annotator providing the text of the license instead of its name, as instructed in the specification [5].

5 Limitations and Future Work

Croissant Format. While the Croissant metadata format provides a shared representation across various ML tools, platforms, and frameworks, certain challenges remain that should be addressed in future work. First, its structure may pose difficulties for users unfamiliar with the format, potentially hindering broader adoption. In the future, we plan to extend Croissant tools (e.g., the Croissant editor) and provide comprehensive documentation, as these are the primary means of making Croissant

¹⁰See https://schema.org/Text and https://schema.org/Date for the exact definitions

¹¹For future Croissant versions, we plan to formalize some free text attributes.

Dataset	desc	lic	url	creator	publ	datePub	lang	citeAs	dataCol	time	plat	demogr	useCases	persInfo
flores	0.03	0.6	0.45	0.88	0.54	0.12	0.84	0.31	0.4	0.08	0.34	0.0	0.42	0.0
cifar-10	0.39	1.0	0.31	0.17	0.16	0.14	1.0	0.26	0.35	0.0	1.0	0.0	0.29	1.0
dolly-15k	0.56	1.0	1.0	0.82	0.5	0.28	0.34	0.75	0.57	0.0	1.0	0.0	0.39	0.01
mscoco	0.7	1.0	0.65	0.26	0.0	0.24	1.0	0.0	0.32	1.0	0.78	0.0	0.88	0.0
visual gen	0.41	1.0	0.18	0.49	0.0	0.51	1.0	1.0	0.29	0.19	0.0	0.84	0.27	1.0
mmmu	0.89	0.49	1.0	0.76	0.33	0.21	1.0	1.0	0.77	1.0	0.0	0.05	0.48	0.62
mmlu	0.13	0.0	0.56	0.97	0.37	0.32	1.0	0.79	0.6	1.0	0.07	0.65	0.45	0.0
mathvista	1.0	0.34	0.57	0.53	0.07	0.26	0.13	1.0	0.16	1.0	0.0	0.05	0.22	1.0
mls_eng	0.35	1.0	1.0	0.64	0.35	0.56	0.03	1.0	0.3	1.0	0.0	1.0	0.36	0.0
librispeech	0.73	1.0	0.17	0.82	0.33	0.44	1.0	0.04	0.34	1.0	0.0	0.29	0.25	0.21
Average	0.52	0.74	0.59	0.63	0.26	0.31	0.73	0.62	0.41	0.63	0.32	0.29	0.4	0.38
Median	0.52	1.0	0.57	0.64	0.33	0.28	1.0	0.75	0.35	1.0	0.07	0.05	0.39	0.21

Table 5: BLEU scores for annotated datasets and attributes (i.e. **desc**ription, **lic**ense, url, creator, **publ**isher, **datePubl**ished, in**Lang**uage, citeAs, **dataCollection**, dataCollection**Time**frame, dataAnnotation**Plat**form, annotator**Demogra**phics, data**UseCases**, **pers**onalSensitive**Info**rmation)

datasets easier for users to utilize. This includes adding additional annotated dataset examples in the Croissant repository and developing community guidelines that account for domain-specific needs. Second, the Croissant editor, as an interface for users to create Croissant metadata, is still in its early stages and will be further developed and enhanced in future work. For example, it will support additional functionalities such as archiving files, nested fields, and more. Finally, as part of an ongoing effort to enhance and demonstrate Croissant's handling of complex data structures, a GeoSpatial extension for Croissant (named Geo-Croissant) will be released in the near future, accompanied by examples that demonstrate the handling of file formats such as HDF5 and Zarr.

User Study. While the user study presented here provides some initial insights on the usability of the Croissant vocabulary, it has a number of limitations that warrant follow-on work: (i) Increase the number of participants and annotated datasets, either by recruiting participants with the right combination of skills in dataset documentation and machine learning, or by encouraging the authors of datasets to create annotations directly, as they are most knowledgeable. Moreover, as the annotators were drawn from the Croissant community, this may have introduced bias as they were are familiar with the Croissant framework to some extent. Hence, a required future direction is exploring Croissant usage by non-expert users. (ii) Extend the evaluation results, as participants only focused on a subset of the attributes in the Croissant and Croissant RAI vocabularies. (iii) Finally, BLEU scores are a noisy metric for the quality of attribute annotations. However, due to the nature of our collected data being textual rather than categorical, standard agreement metrics such as Fleiss' Kappa [49] were not applicable. A possible future direction is to compare annotations with golden data from existing Croissant descriptions for the datasets.

6 Conclusion

This paper introduces Croissant, a metadata format for ML datasets. Croissant improves the discoverability, portability, and interoperability of ML datasets across data repositories, ML tools, frameworks, and platforms. The Croissant format addresses key challenges in data management by providing a standardized data representation, making datasets more discoverable, portable, and interoperable.

Croissant has already seen rapid adoption by popular ML dataset repositories and frameworks, and is recommended as a data artifact in the NeurIPS Datasets and Benchmarks Track. Moreover, Croissant metadata is deemed readable, understandable, complete, and concise by human raters. Still, Croissant's success will ultimately depend on further adoption in ML research and industry, the widespread availability of Croissant datasets, and support from ML tools and frameworks, thus we warmly invite further ML platform and tool developers to join the Croissant community.

Finally, Croissant's extendable nature and the broad range of datasets it can represent enables other communities to extend Croissant for their specific needs, similar to the Croissant-RAI extension developed for Responsible AI, and streamline collaborations between ML and other fields.

Acknowledgments

This work was partly funded by the HE project MuseIT, which has been co-founded by the European Union under the Grant Agreement No 101061441. MuseIT has supported the work of Nitisha Jain. Views and opinions expressed are, however, those of the authors and do not necessarily reflect those of the European Union or European Research Executive Agency. Joan Giner-Miguelez is supported by the AIDOaRt project, which is funded by the ECSEL Joint Undertaking (JU) under grant agreement No 101007350. The JU receives support from the European Union's Horizon 2020 research and innovation programme and Sweden, Austria, Czech Republic, Finland, France, Italy, and Spain. Pieter Gijsbers, Joaquin Vanschoren, and Jos van der Velde would like to acknowledge funding by EU's Horizon Europe research and innovation program under grant agreement No. 952215 (TAILOR) and No. 101070000 (AI4EUROPE).

References

- [1] Michael Kuchnik, Ana Klimovic, Jiri Simsa, Virginia Smith, and George Amvrosiadis. Plumber: Diagnosing and removing performance bottlenecks in machine learning data pipelines. *Proceedings of Machine Learning and Systems*, 4:33–51, 2022.
- [2] Luis Oala, Manil Maskey, Lilith Bat-Leah, Alicia Parrish, Nezihe Merve Gürel, Tzu-Sheng Kuo, Yang Liu, Rotem Dror, Danilo Brajovic, Xiaozhe Yao, Max Bartolo, William A Gaviria Rojas, Ryan Hileman, Rainier Aliment, Michael W. Mahoney, Meg Risdal, Matthew Lease, Wojciech Samek, Debojyoti Dutta, Curtis G Northcutt, Cody Coleman, Braden Hancock, Bernard Koch, Girmaw Abebe Tadesse, Bojan Karlaš, Ahmed Alaa, Adji Bousso Dieng, Natasha Noy, Vijay Janapa Reddi, James Zou, Praveen Paritosh, Mihaela van der Schaar, Kurt Bollacker, Lora Aroyo, Ce Zhang, Joaquin Vanschoren, Isabelle Guyon, and Peter Mattson. DMLR: Data-centric machine learning research past, present and future. *Journal of Datacentric Machine Learning Research*, 2024. URL https://openreview.net/forum?id=2kpu78QdeE, Featured Certification, Survey Certification.
- [3] Nithya Sambasivan, Shivani Kapania, Hannah Highfill, Diana Akrong, Praveen Paritosh, and Lora M Aroyo. "Everyone wants to do the model work, not the data work": Data Cascades in High-Stakes AI. In *proceedings of the 2021 CHI Conference on Human Factors in Computing Systems*, pages 1–15, 2021.
- [4] Mubashara Akhtar, Omar Benjelloun, Costanza Conforti, Pieter Gijsbers, Joan Giner-Miguelez, Nitisha Jain, Michael Kuchnik, Quentin Lhoest, Pierre Marcenac, Manil Maskey, Peter Mattson, Luis Oala, Pierre Ruyssen, Rajat Shinde, Elena Simperl, Goeffry Thomas, Slava Tykhonov, Joaquin Vanschoren, Jos van der Velde, Steffen Vogler, and Carole-Jean Wu. Croissant: A metadata format for ml-ready datasets. In *Proceedings of the Eighth Workshop on Data Management for End-to-End Machine Learning*, DEEM '24, page 1–6, New York, NY, USA, 2024. Association for Computing Machinery. ISBN 9798400706110. doi: 10.1145/3650203. 3663326. URL https://doi.org/10.1145/3650203.3663326.
- [5] Omar Benjelloun, Elena Simperl, Pierre Marcenac, Pierre Ruyssen, Costanza Conforti, Michael Kuchnik, Jos van der Velde, Luis Oala, Steffen Vogler, Mubashara Akhtar, Nitisha Jain, and Slava Tykhonov. Croissant format specification. Technical report, 2024. URL https://mlcommons.org/croissant/1.0.
- [6] Timnit Gebru, Jamie Morgenstern, Briana Vecchione, Jennifer Wortman Vaughan, Hanna Wallach, Hal Daumé III, and Kate Crawford. Datasheets for datasets, 2021.
- [7] RSI Wilson, JS Goonetillake, WA Indika, and Athula Ginige. A conceptual model for ontology quality assessment. *Semantic Web*, (Preprint):1–47, 2022.
- [8] Riccardo Albertoni, David Browning, Simon J D Cox, Alejandra Gonzalez Beltran, Andrea Perego, and Peter Winstanley. Data catalog vocabulary (DCAT) version 3. https://www.w3 org/TR/vocab-dcat-3/, 01 2024. (Accessed on 03/18/2024).
- [9] schema.org. Schema.org v26.0. https://github.com/schemaorg/schemaorg/tree/main/data/releases/26.0/, 02 2024. (Accessed on 03/18/2024).
- [10] Ramanathan V Guha, Dan Brickley, and Steve Macbeth. Schema. org: evolution of structured data on the web. *Communications of the ACM*, 59(2):44–51, 2016.

- [11] Frictionless Working Group. Data packages. https://specs.frictionlessdata.io/, 2024. (Accessed on 03/21/2024).
- [12] W3C Working Group. CSV on the web: A primer. https://www.w3.org/TR/tabular-data-primer/, 2016. (Accessed on 03/21/2024).
- [13] Jonathan Lawson, Moran N Cabili, Giselle Kerry, Tiffany Boughtwood, Adrian Thorogood, Pinar Alper, Sarion R Bowers, Rebecca R Boyles, Anthony J Brookes, Matthew Brush, et al. The data use ontology to streamline responsible access to human biomedical datasets. *Cell Genomics*, 1(2), 2021.
- [14] Mark D Wilkinson, Michel Dumontier, IJsbrand Jan Aalbersberg, Gabrielle Appleton, Myles Axton, Arie Baak, Niklas Blomberg, Jan-Willem Boiten, Luiz Bonino da Silva Santos, Philip E Bourne, et al. The fair guiding principles for scientific data management and stewardship. *Scientific data*, 3(1):1–9, 2016.
- [15] Mohammad Hossein Jarrahi, Ali Memariani, and Shion Guha. The principles of data-centric ai. *Commun. ACM*, 66(8):84–92, jul 2023. ISSN 0001-0782. doi: 10.1145/3571724. URL https://doi.org/10.1145/3571724.
- [16] Nathalie A. Smuha. The EU Approach to Ethics Guidelines for Trustworthy Artificial Intelligence. *Computer Law Review International*, 20(4):97–106, 2019. doi: doi:10.9785/cri-2019-200402. URL https://doi.org/10.9785/cri-2019-200402.
- [17] Emily M. Bender and Batya Friedman. Data statements for natural language processing: Toward mitigating system bias and enabling better science. *Transactions of the Association for Computational Linguistics*, 6:587–604, 2018. doi: 10.1162/tacl_a_00041. URL https://aclanthology.org/Q18-1041.
- [18] Mahima Pushkarna, Andrew Zaldivar, and Oddur Kjartansson. Data cards: Purposeful and transparent dataset documentation for responsible ai, 2022.
- [19] Sarah Holland, Ahmed Hosny, Sarah Newman, Joshua Joseph, and Kasia Chmielinski. The dataset nutrition label: A framework to drive higher data quality standards, 2018.
- [20] Kaggle. Kaggle datasets: A platform for data science competitions and collaborative work, 2024. URL https://www.kaggle.com/datasets.
- [21] Joaquin Vanschoren, Jan N. van Rijn, Bernd Bischl, and Luis Torgo. OpenML: networked science in machine learning. *SIGKDD Explorations*, 15(2):49–60, 2013. doi: 10.1145/2641190. 2641198. URL http://doi.acm.org/10.1145/2641190.264119.
- [22] HuggingFace. Hugging Face Datasets: A community-driven hub for ready-to-use datasets, 2024. URL https://huggingface.co/datasets.
- [23] HuggingFace. Hugging Face dataset cards. https://huggingface.co/docs/hub/en/datasets-cards, 2024. (Accessed on 06/05/2024).
- [24] Han Xiao, Kashif Rasul, and Roland Vollgraf. Fashion-mnist: a novel image dataset for benchmarking machine learning algorithms. 2017.
- [25] Yuki M. Asano, Christian Rupprecht, Andrew Zisserman, and Andrea Vedaldi. Pass: An imagenet replacement for self-supervised pretraining without humans. *NeurIPS Track on Datasets and Benchmarks*, 2021.
- [26] Tsung-Yi Lin, Michael Maire, Serge Belongie, Lubomir Bourdev, Ross Girshick, James Hays, Pietro Perona, Deva Ramanan, C. Lawrence Zitnick, and Piotr Dollár. Microsoft coco: Common objects in context, 2015.
- [27] Mubashara Akhtar, Nitisha Jain, Joan Giner-Miguelez, Omar Benjelloun, Elena Simperl, Lora Aroyo, Rajat Shinde, Luis Oala, and Michael Kuchnik. Croissant RAI Specification. Technical report, 2024. URL https://mlcommons.org/croissant/RAI/1.0.
- [28] Nitisha Jain, Mubashara Akhtar, Joan Giner-Miguelez, Rajat Shinde, Joaquin Vanschoren, Steffen Vogler, Sujata Goswami, Yuhan Rao, Tim Santos, Luis Oala, Michalis Karamousadakis, Manil Maskey, Pierre Marcenac, Costanza Conforti, Michael Kuchnik, Lora Aroyo, Omar Benjelloun, and Elena Simperl. A Standardized Machine-readable Dataset Documentation Format for Responsible AI. *to appear in ArXiv*, abs/5643361, 2024.
- [29] Dan Brickley, Matthew Burgess, and Natasha Noy. Google dataset search: Building a search engine for datasets in an open web ecosystem. In *The world wide web conference*, pages 1365–1375, 2019.

- [30] TFDS. TensorFlow Datasets, a collection of ready-to-use datasets. https://www.tensorflow.org/datasets, 03 2024.
- [31] PyTorch. DataPipe Tutorial. https://pytorch.org/data/beta/dp_tutorial.html, 2024. (Accessed on 10/28/2024).
- [32] Asunción Gómez-Pérez. Evaluation of ontologies. Int. J. Intell. Syst., 16(3):391-409, 2001.
- [33] Croissant Working Group. Croissant user research report, August 2024. URL https://doi.org/10.5281/zenodo.13350974.
- [34] Rensis Likert. A technique for the measurement of attitudes. *Archives of Psychology*, 22(140): 1–55, 1932.
- [35] Enrica Troiano, Sebastian Padó, and Roman Klinger. Emotion ratings: How intensity, annotation confidence and agreements are entangled. In Orphee De Clercq, Alexandra Balahur, Joao Sedoc, Valentin Barriere, Shabnam Tafreshi, Sven Buechel, and Veronique Hoste, editors, *Proceedings of the Eleventh Workshop on Computational Approaches to Subjectivity, Sentiment and Social Media Analysis*, pages 40–49, Online, April 2021. Association for Computational Linguistics. URL https://aclanthology.org/2021.wassa-1.5
- [36] Xinyu Yang, Weixin Liang, and James Zou. Navigating dataset documentations in AI: A large-scale analysis of dataset cards on hugging face. *CoRR*, abs/2401.13822, 2024. doi: 10.48550/ARXIV.2401.13822. URL https://doi.org/10.48550/arXiv.2401.13822.
- [37] Kishore Papineni, Salim Roukos, Todd Ward, and Wei-Jing Zhu. Bleu: a method for automatic evaluation of machine translation. In Pierre Isabelle, Eugene Charniak, and Dekang Lin, editors, *Proceedings of the 40th Annual Meeting of the Association for Computational Linguistics*, pages 311–318, Philadelphia, Pennsylvania, USA, July 2002. Association for Computational Linguistics. doi: 10.3115/1073083.1073135. URL https://aclanthology.org/P02-1040.
- [38] Dan Hendrycks, Collin Burns, Steven Basart, Andy Zou, Mantas Mazeika, Dawn Song, and Jacob Steinhardt. Measuring massive multitask language understanding. In 9th International Conference on Learning Representations, ICLR 2021, Virtual Event, Austria, May 3-7, 2021. OpenReview.net, 2021. URL https://openreview.net/forum?id=d7KBjmI3GmQ.
- [39] Mike Conover, Matt Hayes, Ankit Mathur, Jianwei Xie, Jun Wan, Sam Shah, Ali Ghodsi, Patrick Wendell, Matei Zaharia, and Reynold Xin. Free dolly: Introducing the world's first truly open instruction-tuned llm, 2023. URL https://www.databricks.com/blog/2023/04/12/dolly-first-open-commercially-viable-instruction-tuned-llm.
- [40] Francisco Guzmán, Peng-Jen Chen, Myle Ott, Juan Pino, Guillaume Lample, Philipp Koehn, Vishrav Chaudhary, and Marc'Aurelio Ranzato. The FLORES evaluation datasets for low-resource machine translation: Nepali–English and Sinhala–English. In Kentaro Inui, Jing Jiang, Vincent Ng, and Xiaojun Wan, editors, *Proceedings of the 2019 Conference on Empirical Methods in Natural Language Processing and the 9th International Joint Conference on Natural Language Processing (EMNLP-IJCNLP)*, pages 6098–6111, Hong Kong, China, November 2019. Association for Computational Linguistics. doi: 10.18653/v1/D19-1632. URL https://aclanthology.org/D19-1632.
- [41] Alex Krizhevsky. Learning multiple layers of features from tiny images. Technical report, 2009.
- [42] Tsung-Yi Lin, Michael Maire, Serge Belongie, James Hays, Pietro Perona, Deva Ramanan, Piotr Dollár, and C Lawrence Zitnick. Microsoft coco: Common objects in context. In *Computer Vision–ECCV 2014: 13th European Conference, Zurich, Switzerland, September 6-12, 2014, Proceedings, Part V 13*, pages 740–755. Springer, 2014.
- [43] Ranjay Krishna, Yuke Zhu, Oliver Groth, Justin Johnson, Kenji Hata, Joshua Kravitz, Stephanie Chen, Yannis Kalantidis, Li-Jia Li, David A. Shamma, Michael S. Bernstein, and Li Fei-Fei. Visual genome: Connecting language and vision using crowdsourced dense image annotations. *International Journal of Computer Vision*, 123:32–73, 2017. doi: 10.1007/s11263-016-0981-7. URL https://doi.org/10.1007/s11263-016-0981-7.
- [44] Xiang Yue, Yuansheng Ni, Kai Zhang, Tianyu Zheng, Ruoqi Liu, Ge Zhang, Samuel Stevens, Dongfu Jiang, Weiming Ren, Yuxuan Sun, Cong Wei, Botao Yu, Ruibin Yuan, Renliang Sun, Ming Yin, Boyuan Zheng, Zhenzhu Yang, Yibo Liu, Wenhao Huang, Huan Sun, Yu Su, and Wenhu Chen. MMMU: A Massive Multi-discipline Multimodal Understanding and Reasoning Benchmark for Expert AGI. In *Proceedings of CVPR*, 2024.

- [45] Pan Lu, Hritik Bansal, Tony Xia, Jiacheng Liu, Chunyuan Li, Hannaneh Hajishirzi, Hao Cheng, Kai-Wei Chang, Michel Galley, and Jianfeng Gao. Mathvista: Evaluating mathematical reasoning of foundation models in visual contexts. In *International Conference on Learning Representations (ICLR)*, 2024.
- [46] Vineel Pratap, Qiantong Xu, Anuroop Sriram, Gabriel Synnaeve, and Ronan Collobert. Mls: A large-scale multilingual dataset for speech research. *ArXiv*, abs/2012.03411, 2020.
- [47] Vassil Panayotov, Guoguo Chen, Daniel Povey, and Sanjeev Khudanpur. Librispeech: an asr corpus based on public domain audio books. In *Acoustics, Speech and Signal Processing (ICASSP)*, 2015 IEEE International Conference on, pages 5206–5210. IEEE, 2015.
- [48] Jens Hartmann, Elena Paslaru Bontas, Raúl Palma, and Asunción Gómez-Pérez. DEMO design environment for metadata ontologies. In York Sure and John Domingue, editors, *The Semantic Web: Research and Applications, 3rd European Semantic Web Conference, ESWC 2006, Budva, Montenegro, June 11-14, 2006, Proceedings*, volume 4011 of *Lecture Notes in Computer Science*, pages 427–441. Springer, 2006. doi: 10.1007/11762256_32. URL https://doi.org/10.1007/11762256_32.
- [49] Joseph L Fleiss. Measuring nominal scale agreement among many raters. *Psychological Bulletin*, 76(5):378–382, 1971.

Checklist

- 1. For all authors...
 - (a) Do the main claims made in the abstract and introduction accurately reflect the paper's contributions and scope? [Yes]
 - (b) Did you describe the limitations of your work? [Yes] See Section 4.3
 - (c) Did you discuss any potential negative societal impacts of your work? [N/A]
 - (d) Have you read the ethics review guidelines and ensured that your paper conforms to them? [Yes]
- 2. If you are including theoretical results...
 - (a) Did you state the full set of assumptions of all theoretical results? [N/A]
 - (b) Did you include complete proofs of all theoretical results? [N/A]
- 3. If you ran experiments (e.g. for benchmarks)...
 - (a) Did you include the code, data, and instructions needed to reproduce the main experimental results (either in the supplemental material or as a URL)? [N/A]
 - (b) Did you specify all the training details (e.g., data splits, hyperparameters, how they were chosen)? [N/A]
 - (c) Did you report error bars (e.g., with respect to the random seed after running experiments multiple times)? [N/A]
 - (d) Did you include the total amount of compute and the type of resources used (e.g., type of GPUs, internal cluster, or cloud provider)? [N/A]
- 4. If you are using existing assets (e.g., code, data, models) or curating/releasing new assets...
 - (a) If your work uses existing assets, did you cite the creators? [N/A]
 - (b) Did you mention the license of the assets? [N/A]
 - (c) Did you include any new assets either in the supplemental material or as a URL? [Yes] The Croissant format is accompanied by a technical specification, an editor, and an open-source library, referenced in Section [1] and Section [3.6]
 - (d) Did you discuss whether and how consent was obtained from people whose data you're using/curating? [Yes] See Section [4.1]
 - (e) Did you discuss whether the data you are using/curating contains personally identifiable information or offensive content? [N/A]
- 5. If you used crowdsourcing or conducted research with human subjects...
 - (a) Did you include the full text of instructions given to participants and screenshots, if applicable? [Yes] See Section Section [7.3] in supplemental materials.
 - (b) Did you describe any potential participant risks, with links to Institutional Review Board (IRB) approvals, if applicable? [N/A]
 - (c) Did you include the estimated hourly wage paid to participants and the total amount spent on participant compensation? [N/A]
- 1. Submission introducing new datasets must include the following in the supplementary materials:
 - (a) Dataset documentation and intended uses. Recommended documentation frameworks include datasheets for datasets, dataset nutrition labels, data statements for NLP, and accountability frameworks.
 - (b) URL to website/platform where the dataset/benchmark can be viewed and downloaded by the reviewers.
 - (c) URL to Croissant metadata record documenting the dataset/benchmark available for viewing and downloading by the reviewers. You can create your Croissant metadata using e.g. the Python library available here: https://github.com/mlcommons/croissant
 - (d) Author statement that they bear all responsibility in case of violation of rights, etc., and confirmation of the data license.
 - (e) Hosting, licensing, and maintenance plan. The choice of hosting platform is yours, as long as you ensure access to the data (possibly through a curated interface) and will provide the necessary maintenance.

- 2. To ensure accessibility, the supplementary materials for datasets must include the following:
 - (a) Links to access the dataset and its metadata. This can be hidden upon submission if the dataset is not yet publicly available but must be added in the camera-ready version. In select cases, e.g when the data can only be released at a later date, this can be added afterward. Simulation environments should link to (open source) code repositories.
 - (b) The dataset itself should ideally use an open and widely used data format. Provide a detailed explanation on how the dataset can be read. For simulation environments, use existing frameworks or explain how they can be used.
 - (c) Long-term preservation: It must be clear that the dataset will be available for a long time, either by uploading to a data repository or by explaining how the authors themselves will ensure this.
 - (d) Explicit license: Authors must choose a license, ideally a CC license for datasets, or an open source license for code (e.g. RL environments).
 - (e) Add structured metadata to a dataset's meta-data page using Web standards (like schema.org and DCAT): This allows it to be discovered and organized by anyone. If you use an existing data repository, this is often done automatically.
 - (f) Highly recommended: a persistent dereferenceable identifier (e.g. a DOI minted by a data repository or a prefix on identifiers.org) for datasets, or a code repository (e.g. GitHub, GitLab,...) for code. If this is not possible or useful, please explain why.
- 3. For benchmarks, the supplementary materials must ensure that all results are easily reproducible. Where possible, use a reproducibility framework such as the ML reproducibility checklist, or otherwise guarantee that all results can be easily reproduced, i.e. all necessary datasets, code, and evaluation procedures must be accessible and documented.
- 4. For papers introducing best practices in creating or curating datasets and benchmarks, the above supplementary materials are not required.