EHRNoteQA: An LLM Benchmark for Real-World Clinical Practice Using Discharge Summaries

Sunjun Kweon¹*, Jiyoun Kim¹*, Heeyoung Kwak^{2,3}, Dongchul Cha^{2,4}, Hangyul Yoon¹, Kwanghyun Kim⁵, Jeewon Yang¹, Seunghyun Won⁶, Edward Choi^{1,†} KAIST¹ NAVER Digital Healthcare LAB² Naver Cloud³ NAVER Healthcare LAB⁴ Ewha Womans University College of Medicine⁵ Seoul National University Bundang Hospital⁶ {sean0042, jiyoun.kim, edwardchoi}@kaist.ac.kr¹

Abstract

Discharge summaries in Electronic Health Records (EHRs) are crucial for clinical decision-making, but their length and complexity make information extraction challenging, especially when dealing with accumulated summaries across multiple patient admissions. Large Language Models (LLMs) show promise in addressing this challenge by efficiently analyzing vast and complex data. Existing benchmarks, however, fall short in properly evaluating LLMs' capabilities in this context, as they typically focus on single-note information or limited topics, failing to reflect the real-world inquiries required by clinicians. To bridge this gap, we introduce EHRNoteQA, a novel benchmark built on the MIMIC-IV EHR, comprising 962 different QA pairs each linked to distinct patients' discharge summaries. Every QA pair is initially generated using GPT-4 and then manually reviewed and refined by three clinicians to ensure clinical relevance. EHRNoteQA includes questions that require information across multiple discharge summaries and covers ten diverse topics, mirroring the complexity and diversity of real clinical inquiries. We offer EHRNoteQA in two formats: open-ended and multi-choice question answering, and propose a reliable evaluation method for each. We evaluate 27 LLMs using EHRNoteQA and examine various factors affecting the model performance (e.g., the length and number of discharge summaries). Furthermore, to validate EHRNoteQA as a reliable proxy for expert evaluations in clinical practice, we measure the correlation between the LLM performance on EHRNoteOA, and the LLM performance manually evaluated by clinicians. Results show that LLM performance on EHRNoteQA have higher correlation with clinician-evaluated performance (Spearman(ρ): 0.78, Kendall(τ): 0.62) compared to other benchmarks, demonstrating its practical relevance in evaluating LLMs in clinical settings. EHRNoteQA is publicly available under PhysioNet credential access at https://doi.org/10.13026/acga-ht95, and the code is available at https://github.com/ji-youn-kim/EHRNoteQA.

1 Introduction

Discharge summaries are clinical notes in Electronic Health Records (EHRs) written by healthcare professionals upon patient discharge, encapsulating a patient's overall medical course from admission to discharge. These documents provide crucial patient information such as medical events, diagnoses, and treatments, which are vital for healthcare professionals in making informed clinical decisions

38th Conference on Neural Information Processing Systems (NeurIPS 2024) Track on Datasets and Benchmarks.

^{*}These authors contributed equally

[†]Corresponding author

[13], particularly in scenarios such as patient readmission and transitions of care (i.e., patient handoffs) [5, 7]. Healthcare professionals often need to refer to and compare information across multiple discharge summaries to gain a comprehensive understanding of the patient's medical history, especially when a patient is admitted multiple times. Nevertheless, the length and complexity of discharge summaries often make it challenging to extract necessary information efficiently [14], a problem exacerbated when dealing with accumulated discharge summaries across multiple patient admissions.

Recent advancements in Large Language Models (LLMs) present a promising solution to this challenge. With their capability to efficiently analyze extensive and complex information within EHRs [3, 16, 18, 47, 63, 67], LLMs have the potential to serve as question-answering (QA) agents within healthcare institutions, assisting healthcare professionals in obtaining answers to queries regarding patient discharge summaries. However, prior to deploying LLMs in such practical scenarios, it is necessary to develop a benchmark to assess the performance of LLMs in this specific context.

While several clinical benchmarks [23, 43, 24, 19] have been recently employed to evaluate LLMs in the clinical domain [50, 51, 40, 33, 55, 41, 8], they primarily focus on general medical questions (*e.g.*, *"What is the treatment for adenomyosis?"*), without addressing practical use cases involving specific patient records. Furthermore, although QA datasets based on EHR discharge summaries exist [44, 65, 15, 38], they fall short in reflecting the diverse real-world scenarios in which physicians inquire on a patient's discharge summary. These are the following reasons: 1) the datasets only consist of questions that require information within a single note (*e.g.*, *"What is the dosage of Nitroglycerin?"*), lacking questions that necessitate information across multiple notes (*e.g.*, *"How did the dosage of Nitroglycerin change between visit x and y?"*) 2) most of the datasets are constructed based on predefined clinical annotations (e.g., i2b2 [58]) or with a predetermined topic focus (e.g., relations, drugs), resulting in a constrained scope of question topics. These limitations underscore the need for a new benchmark to effectively evaluate LLMs in answering queries posed by healthcare professionals in actual clinical practice.

To this end, we present **EHRNoteQA**, a novel benchmark to evaluate LLMs in real-world clinical scenarios for answering clinicians' questions regarding patient discharge summaries. EHRNoteQA is built upon the MIMIC-IV EHR [26], and consists of 962 different QA pairs each linked to distinct patients' discharge summaries. Each QA pair is initially generated using GPT-4 and then carefully reviewed and refined individually by three clinicians to ensure clinical relevance. EHRNoteQA reflects real-world clinician queries for the following reasons: 1) it includes questions that require information across multiple discharge summaries (*e.g.*, "*How did the post-discharge medication regimen change between visits x and y*?"), 2) the questions span a diverse set of 10 topics (*i.e., treatment, assessment, problem, etiology, sign/symptom, vitals, test results, history, instruction, plan*). For each question, EHRNoteQA includes a single complete answer along with four distractor answer choices, enabling evaluation of LLMs in both open-ended and multi-choice formats. For both formats, we provide a reliable evaluation method for measuring LLM performance.

We evaluate 27 LLMs using EHRNoteQA and analyze various factors that influence model performance, such as the length and number of discharge summaries. Furthermore, to ensure practical relevance in real clinical scenarios, we conduct additional experiments to validate EHRNoteQA as a reliable proxy for actual expert evaluation; we first have the clinicians manually evaluate the LLM performance on discharge summary-based questions asked by unknown clinicians (to avoid any bias). Then we measure the correlation between this performance, and automatically-evaluated LLM performance on diverse benchmarks including EHRNoteQA. The results show that LLM scores on EHRNoteQA have a higher correlation with clinician-evaluated LLM scores (Average: Spearman(ρ): 0.78, Kendall(τ): 0.62) compared to other benchmarks, highlighting its practical relevance in evaluating LLMs in real clinical settings.

2 Related Works

General Clinical Benchmark. Recent studies [50, 51, 40, 33, 55, 41, 8] have employed various benchmarks to assess the performance of LLMs in the clinical domain. Benchmarks such as MedQA [23] and MedMCQA [43] consist of questions sourced from medical licensing exams. PubMedQA [24] comprises QA pairs formulated from PubMed articles, with questions derived from their titles. Furthermore, MMLU [19] is a multi-task test set of various topics, including clinical subjects such as




Figure 1: Overview of the EHRNoteQA dataset construction process. It involves (1) patient sampling from the MIMIC-IV EHR database, (2) initial data generation using GPT-4, (3) clinician removal of improper data, and (4) clinician modification of the data.

medical genetics and professional medicine, sourced from textbooks and standardized tests. While these benchmarks may be useful for assessing the clinical domain knowledge of LLMs, they are not sufficient for evaluating the practical capabilities of models in assisting healthcare professionals in real-world clinical settings [37]. Specifically, tasks such as extracting and interpreting information from individual patient records are not included in these benchmarks. Therefore, achieving high performance on these benchmarks does not ensure that a model will perform well in these realistic scenarios unless explicitly evaluated in such settings.

Dataset	Questions	Documents	Patients	Answer Format	Grounded Documents	Topics
Pampari et al. [44]	73,111	303	303	Text Span	Single	5
Fan [15]	245	138	138	Text Span	Single	1
Yue et al. [65]	1,287	36	36	Text Span	Single	5
Moon et al. [38]	96,939	505	505	Text Span	Single	1
EHRNoteQA (Ours)	962	1,659	962	Multi-Choice & Open-Ended	Multiple	10

Table 1: Comparison of EHRNoteQA with existing discharge summary QA datasets.

Discharge Summary QA Datasets. Previous works have explored patient-specific QA using EHR discharge summaries (see Table 1 for comparison). Pampari et al. [44] introduced emrQA, the first public clinical note QA dataset generated from expert-annotated question templates and i2b2 annotations [58, 57, 59, 60]. Yue et al. [65] proposed a dataset built on MIMIC-III discharge summaries [25] by extracting answer evidence, followed by generating corresponding questions using a neural question generator model. Additionally, Fan [15] and Moon et al. [38] proposed discharge summary-based QA datasets on why-questions and drug-reason relations, respectively.

However, these existing datasets fall short in reflecting the complexity and diversity of real-world questions posed by physicians. Firstly, they only address questions based on a single note, neglecting the frequent clinical need to reference multiple discharge summaries for patients with multiple admissions. Secondly, the question topics are constrained. For example, emrQA is confined to topics within i2b2 annotations, such as smoking, medication, obesity, and heart disease. Although Yue et al. [65] aimed to increase diversity, Lehman et al. [30] noted that 96% of the questions still follow emrQA's templates, indicating continued limitation. Fan [15] focused solely on why-questions, limiting the scope of topics, while Moon et al. [38] centered on drug-reasoning based on n2c2 annotations [20].

Category		MIMIC-IV		Sai	mpled	EHRNoteQA	
Level	# D.S.	# Patients	Avg. Length	# Patients	Avg. Length	Patients	Avg. Length
1	1	38,926	1,819	275	1,787	264	1,812
1	2	437	2,147	275	2,146	265	2,085
	1	44,645	3,514	150	3,501	145	3,497
2	2	14,176	4,470	150	4,581	144	4,520
	3	1,161	4,956	150	5,030	144	5,102
To	otal	99,345	-	1,000	-	962	-

Table 2: Number of patients and average discharge summary length for MIMIC-IV, sampled MIMIC-IV, and EHRNoteQA across different levels and number of admissions (# *D.S.*). *D.S.* denotes Discharge Summaries.

3 EHRNoteQA

3.1 Patient Filtering & Sampling

We construct EHRNoteQA (see Figure 1) using discharge summaries from the MIMIC-IV EHR database [26], containing anonymized patient records from Beth Israel Deaconess Medical Center (BIDMC) between 2008 and 2019. The MIMIC-IV database includes a total of 331,794 discharge summaries for 145,915 unique patients, averaging 2.3 notes (admissions) per patient. However, these discharge summaries are often lengthy, with the average length of a single patient's accumulated discharge summaries around 8,000 tokens. This poses a challenge for current LLMs, as few can process contexts longer than 8,000 tokens.

To address this, we first preprocess the notes by removing excessive whitespace, reducing the average length by 10% (see Appendix C.1). We then categorize patients by the length of their accumulated discharge summaries to match the context-length of existing LLMs ³. Specifically, we divide the patients into two groups: Level 1, consisting of patients whose accumulated discharge summary length does not exceed 3,000 tokens, suitable for models that can handle up to 4,000 tokens, and Level 2, consisting of patients whose accumulated discharge summary length ranges from 3,000 to 7,000 tokens, suitable for models that can handle up to 8,000 tokens. Each group includes a 1,000-token buffer to accommodate additional prompts and outputs beyond the discharge summary text. Together, these two groups cover about 70% of the patients in the MIMIC-IV database.

As shown in Table 2, the first group (Level 1) includes patients who had been admitted either one or two times, as indicated by the number of discharge summaries. The second group (Level 2) includes patients who had been admitted one to three times. We randomly sample a total of 1,000 patients—550 from Level 1 and 450 from Level 2—and use their discharge summaries for the next step.

3.2 Initial Data Generation

Based on the discharge summaries sampled from Section 3.1, we utilize GPT-4 [42] to generate the initial draft of EHRNoteQA. For each patient's accumulated discharge summaries, GPT-4 is tasked to generate the initial QA data, including 1) a clinically meaningful question that clinicians might ask regarding the patient's discharge summaries, 2) the complete answer to the question, and 3) four incorrect answer options (see Figure 1 bottom right for an example). This data construction enables EHRNoteQA to evaluate LLMs in two ways: through an *open-ended method* in which the model's free-form answer to the question is evaluated, and through a *multi-choice method* in which the selected answer choice is evaluated. Note that we use GPT-4 on Azure's HIPAA-compliant platform (see Appendix B.2), adhering to the MIMIC-IV data usage regulations. Detailed prompts and costs can be found in the Appendix C.2.

 $^{^{3}}$ During this study, most open-source LLMs support up to 4,000 tokens, with some handling up to 8,000. We exclude LLMs with a 2,000-token context length as they cannot even take a single discharge summary.

Table 3: Examples and proportions of question categories in EHRNoteQA. Note that the proportions do not sum to 100% since a single question can be categorized into multiple categories when containing more than one topic (*e.g., Etiology and Treatment: "What were the primary causes of the patient's shortness of breath and how were these managed during the hospital stay?"*)

Category	Example	Proportion
Treatment	What was the treatment provided for the patient's left breast cellulitis?	64%
Assessment	Was the Mitral valve repair carried out successfully?	19%
Problem	What was the main problem of the patient?	19%
Etiology	Why did the patient's creatinine level rise significantly upon admission?	20%
Sign/Symptom	What was the presenting symptom of the patient's myocardial infarction?	12%
Vitals	What was the range of the patient's blood pressure during second stay?	3%
Test Results	What were the abnormalities observed in the patient's CT scans?	14%
History	Has the patient experienced any surgical interventions prior to the acute appendicitis?	12%
Instruction	How was the patient instructed on weight-bearing after his knee replacement?	3%
Plan	What is the future course of action planned for patient's left subclavian stenosis?	5%

3.3 Clinician Review & Modification

Each question-answer pair generated by GPT-4 is reviewed and modified by three clinicians to ensure clinical relevance. For each QA pair, the clinicians are provided with the discharge summaries, the question, the complete answer, and the four incorrect answers. They follow the instructions below for the review and modification process.

Firstly, the clinicians assess whether the GPT-4-generated questions are appropriate. Questions that are not clinically important based on the patient's discharge summaries (*e.g.*, "What were the patient's symptoms prior to being diagnosed with a wound abscess?") or are not in a form that a physician would typically ask (*e.g.*, "Can we conclude that the patient presented any positive leukocyte or nitrate urine test result?") are identified and removed. Of the initial 1,000 questions, 38 were removed, leaving 962.

Next, the data that passed the initial review undergoes three further revisions. Firstly, questions that are ambiguous, overly detailed, or asks for unnecessary additional detail are modified. Of the 962 questions, 206 underwent this revision process. Subsequently, based on the revised questions, the answers are also reviewed and modified to align with the modified question. Even if the questions are not modified, answers that are inaccurate or incomplete are also revised. In total, 338 answers were modified out of the 962. Finally, the incorrect answer choices are revised to represent plausible distractors instead of being obviously incorrect (e.g., clinically contradictory or not mentioned in the discharge summary, making them too easy to identify as incorrect). Among the 3,842 incorrect answers (962 questions with 4 incorrect answers each), 966 were revised. Figure 1 shows an example of these revisions, with more examples provided in the Appendix C.3.

3.4 Data Analysis

Our final EHRNoteQA dataset, after revisions by clinicians, comprises 962 questions paired with the discharge summaries of 962 distinct patients. As shown in Table 2, Level 1 data includes a total of 529 patients: 264 patients admitted once (one discharge summary) and 265 patients admitted twice. Level 2 data includes a total of 433 instances: 145 patients admitted once, 144 patients admitted twice, and 144 patients admitted three times.

We analyze the types of information (topics) addressed by the questions in EHRNoteQA. We establish 10 categories (*i.e., treatment, assessment, problem, etiology, sign/symptom, vitals, test results, history, instruction, plan*) and define the criteria for each category (*e.g., Etiology: Questions asking about the causes of a patient's symptoms and problems*). Each of the 962 questions were categorized manually by the authors, with examples and proportions presented in Table 3. The categorization criteria along with additional examples can be found in the Appendix D.

4 Experiments

4.1 Setup

Models. We evaluate the performance of 27 LLMs on EHRNoteQA including 3 GPT series (*i.e.*, GPT-4, GPT-4-turbo, GPT-3.5-turbo) and 24 open-source LLMs (refer to Table 4). These LLMs are instruction-tuned models capable of processing context lengths of at least 4k tokens. For our Level 1 data, we evaluate LLMs with maximum context length of at least 4k tokens, while for Level 2 data, we evaluate LLMs capable of handling at least 8k tokens. To ensure privacy preservation during the evaluation process, we leverage Azure's HIPAA-compliant platform for the GPT series models, while performing local inference for the open-source LLMs (see Appendix B.2 for detailed settings).

Evaluation. As stated in Section 3.2, EHRNoteQA supports both open-ended and multi-choice QA. For open-ended QA, we use GPT-4 to evaluate the model outputs instead of using traditional methods such BLEU [45] or ROUGE-L [34], which often exhibit low correlation with human evaluations [36, 16]. Specifically, we prompt GPT-4 to evaluate the model output as either correct or incorrect, given the patient discharge summaries, the question, the correct answer, and the model output. To validate the accuracy of this evaluation method, three clinicians manually scored 10 different question-output pairs for each of the 27 models (totaling 270 pairs) and the results were compared to the evaluations by GPT-4 on the same set. The resulting Cohen's Kappa agreement (α) between evaluations by GPT-4 and the three clinicians are 0.757, 0.855, and 0.880, respectively, while the intra-agreement among clinicians range from 0.808 to 0.903. Although the agreement of 0.757 falls slightly below this range (0.808 to 0.903), the overall high agreements (0.855 and 0.880) between GPT-4 and the clinicians, as well as the intra-clinician agreement, demonstrate the reliability of this open-ended evaluation method using GPT-4.

For multi-choice evaluation, we also use GPT-4 instead of the widely used probability-based evaluation methods [17, 32], which will be further discussed in Section 4.3. Specifically, we input the model output, the five answer choices, and the correct answer, and prompt GPT-4 to evaluate the model output as either correct or incorrect. The authors manually assessed this evaluation method⁴, which revealed a 98% accuracy. In summary, we use GPT-4 evaluation for both open-ended and multi-choice QA on EHRNoteQA as our primary evaluation method. Detailed information about evaluation such as GPT-4 prompt, pricing, and reliability check is provided in Appendix E.

4.2 Results

The results of evaluating 27 LLMs on EHRNoteQA using both multi-choice and open-ended answering formats are presented in Table 4. The following analyses can be derived from the results:

Impact of Model Size. Smaller models generally tend to score lower compared to larger models. However, exceptions exist based on factors such as the foundation model and the fine-tuned instruction dataset. For instance, the 7b size model (*Mistral-7B-OpenOrca*) outperforms a model ten times its size (*Llama2-70b-chat*). Furthermore, while GPT-4 achieves the highest scores in both multi-choice and free-text evaluations, *Llama3-70b-Instruct* shows performance close to GPT-4.

Impact of Foundation Model. The choice of the foundation model significantly affects performance. For instance, when comparing model scores of the same size, those based on *Mistral-7b* (average: 73.29) generally outperform those based on *Llama2-7b* (average: 65.69).

Impact of Instruction Set. Performance varies significantly depending on the instruction set used to train the model, even with the same foundation model. For example, the instruction-tuned models based on *Llama-13b* exhibit a wide range of scores: 71.46 to 86.01 for multi-choice format and 66.16 to 79.21 for open-ended format.

Effectiveness of Clinical Instruction Sets. Even when models are trained on clinical domain instructions, their performance varies depending on the specific task. For example, *qCammel-13* and *qCammel-70* trained on synthetic patient-doctor dialogues, do not show significant advantages compared to those trained on general instructions, whereas *Asclepius-7* and *Asclepius-13*, trained on synthetic clinical note instructions, generally score higher on EHRNoteQA.

⁴Unlike open-ended, multi-choice format do not require clinician involvement for reliability check, as we only need to check if the model's output (*e.g.*, "*The answer is A, because...*") contains the correct answer index.

Size	Model	Multi-	Choice	Open-Ended		Foundation	Reference
SILC	mouch	Level 1	Level 2	Level 1	Level 2	1 oundation	Kererenee
	GPT4	97.16	95.15	91.30	89.61		[42]
	GPT4-Turbo	95.27	94.23	91.30	86.61		[42]
	GPT3.5-Turbo	88.28	84.99	82.23	75.52		[6]
	Llama3-70b-Instruct	94.33	91.92	89.04	86.84	Llama3-70b	[1]
70B	Llama2-70b-chat	84.88	_	78.83	_	Llama2-70b	[56]
70B	qCammel-70	85.63	_	78.26	-	Llama2-70b	[55]
	Camel-Platypus2-70b	89.79	_	78.83	_	Llama2-70b	[28]
	Platypus2-70b-Instruct	90.36	_	80.53	_	Llama2-70b	[28]
8x7B	Mixtral-8x7b-Instruct	87.52	86.61	88.28	81.52	Mistral-7b	[22]
30B	MPT-30b-Instruct	79.96	75.52	67.11	62.59	MPT-30b-8k	[39]
	Llama2-13b-chat	73.65	_	70.32	_	Llama2-13b	[56]
	Vicuna-13b	82.04	_	70.51	_	Llama2-13b	[9]
	WizardLM-13b	80.91	_	74.67	_	Llama2-13b	[62]
13B	qCammel-13	71.46	_	66.16	-	Llama2-13b	[55]
130	OpenOrca-Platypus2-13b	86.01	_	79.21	_	Llama2-13b	[29]
	Camel-Platypus2-13b	78.07	_	67.86	—	Llama2-13b	[28]
	Synthia-13b	79.21	_	74.48	—	Llama2-13b	[54]
	Asclepius-13b ¹	_	-	75.24	-	Llama2-13b	[27]
	Gemma-7b-it	77.50	67.21	63.71	54.27	Gemma-7b	[52]
	MPT-7b-8k-instruct	59.55	51.27	56.71	53.81	MPT-7b-8k	[39]
	Mistral-7b-Instruct	82.04	64.90	72.97	53.81	Mistral-7b	[21]
7B	Dolphin-2.0-mistral-7b	76.18	_	69.75	—	Mistral-7b	[12]
	Mistral-7b-OpenOrca	87.15	—	79.58	—	Mistral-7b	[31]
	SynthIA-7b	78.45	_	74.67	_	Mistral-7b	[53]
	Llama2-7b-chat	65.78	_	58.98	_	Llama2-7b	[56]
	Vicuna-7b	78.26	_	59.74	_	Llama2-7b	[9]
	Asclepius-7b ¹	-	_	66.92	-	Llama2-7b	[27]

Table 4: Results of 27 LLMs using both multi-choice and open-ended question answering methods for EHRNoteQA. Empty cells in Level 2 indicate that the model does not support context lengths up to 8k. ¹Asclepius is trained to provide only open-ended responses.

Impact of Note Length on Model Performance. When comparing the scores of models capable of handling both Level 1 and Level 2 data (models supporting at least 8k context length), we observe that scores generally decrease from Level 1 to Level 2 within the same model. This decrease highlights the increased complexity in comprehending and interpreting extensive clinical contexts presented in longer patient notes. Notably, while *Mixtral-8X7B* shows a minor score reduction, *Mistral-7B* exhibits a more significant drop. This reveals an important insight: while both models perform similarly at Level 1, they diverge significantly at Level 2, indicating that a model's proficiency at Level 1 does not necessarily translate to similar performance at Level 2, where tasks involve longer patient notes.

Impact of Number of Notes on Model Performance. In addition to comparing model performance across different note lengths, we also evaluate the impact of the number of notes on model performance. Specifically, within the same level data, we compare the scores of data with only one note to those of data with multiple notes (e.g., 2, 3 respectively). The results are presented in Appendix E.2 Consistent with the observed performance regarding note length, scores generally decrease as the number of notes increase for the same model, underscoring the challenge in interpreting cumulative discharge summaries across multiple admissions. Notably, while the scores for *Camel-Platypus2-13b* and *Llama2-13b-chat* are similar for the one-note questions in Level 1, *Camel-Platypus2-13b* shows a minor 5.21% reduction from one to two notes, whereas *Llama2-13b-chat* exhibits a more significant 13.5% drop. This reveals that proficiency with a single note does not necessarily translate to similar performance with two notes, where tasks involve interpreting information across more patient notes.

4.3 The Reliability of EHRNoteQA as a Proxy for Clinician Evaluations

Prior to deploying an LLM as a QA agent in clinical settings such as responding to questions on discharge summaries, it is desirable for clinicians to directly assess the models' performance [46]. A

Table 5: The correlation between <i>clinician-evaluated LLM scores</i> by three individual clinicians and 1)
the evaluations by other clinicians, 2) EHRNoteQA, 3) various other benchmarks, and 4) the methods
of evaluating the open-ended and multiple-choice formats of EHRNoteQA. Within the benchmark
comparison, bold indicates the highest correlation and underlined the second highest.

		Clinici	an A	Clinici	an B	Clinici	an C
		Spearman (ρ)	$\textbf{Kendall}(\tau)$	$\mathbf{Spearman}(\rho)$	$\textbf{Kendall}(\tau)$	$\mathbf{Spearman}(\rho)$	Kendall(τ)
		Intr	a-Clinician co	orrelation			
	Clinician A	-	-	0.854	0.712	0.947	0.834
	Clinician B	0.854	0.712	-	-	0.867	0.724
	Clinician C	0.947	0.834	0.867	0.724	-	-
		Be	nchmark Con	nparison			
EHRNoteQA	Open-Ended	0.770	0.609	0.805	0.617	0.801	0.657
EHKNOLEQA	Multi-Choice	<u>0.766</u>	0.661	0.732	0.574	0.812	0.661
Discharge	emrQA	0.696	0.522	0.653	0.518	0.661	0.475
Summary QA	Yue et al.	0.509	0.344	0.502	0.315	0.542	0.344
	MedQA	0.590	0.453	0.497	0.354	0.683	0.535
Clinical	MedMCQA	0.672	0.512	0.505	0.378	0.737	0.594
Benchmark	PubMedQA	0.122	0.100	0.071	0.059	0.167	0.088
Deneminarx	MMLU*	0.684	0.543	0.646	0.503	0.804	0.637
	ARC	0.534	0.425	0.522	0.373	0.583	0.460
	HellaSwag	0.284	0.206	0.247	0.177	0.373	0.265
General	MMLU	0.579	0.437	0.567	0.408	0.651	0.507
Benchmark	TruthfulQA	0.652	0.484	0.650	0.538	0.741	0.590
венсптагк	Winogrande	0.439	0.307	0.383	0.278	0.480	0.336
	GSM8K	0.202	0.159	0.256	0.165	0.222	0.147
	AVG	0.575	0.429	0.596	0.425	0.619	0.476
		Evalua	tion Method	Comparison			
	GPT-4 Eval	0.770	0.609	0.805	0.617	0.801	0.657
	BLEU	0.155	0.112	0.037	0.059	0.014	-0.006
EHRNoteQA	ROUGE-L	0.500	0.324	0.398	0.283	0.356	0.241
Open-Ended	Exact Match	0.422	0.288	0.336	0.236	0.266	0.194
-	SentenceBERT	0.710	0.524	0.726	0.555	0.652	0.453
	ClinicalBERT	0.536	0.382	0.552	0.389	0.394	0.288
EUDNa4aQ 4	GPT-4 Eval	0.766	0.661	0.732	0.574	0.812	0.661
EHRNoteQA Multi-Choice	Probability(index)	0.622	0.472	0.596	0.444	0.676	0.519
	Probability(value)	0.514	0.437	0.523	0.456	0.549	0.437

key question arises: Would a model that scores highly on EHRNoteQA also receive high scores from clinicians' evaluation? In other words, can EHRNoteQA serve as a reliable proxy for actual expert evaluation? Furthermore, how would other benchmarks, such as existing discharge summary QA and clinical knowledge benchmarks, compare to EHRNoteQA in representing real-world assessment? To address these questions, we conduct an additional experiment with 19 LLMs⁵, measuring the correlation between LLM performance manually evaluated by clinicians, and LLM performance automatically evaluated on diverse benchmarks including EHRNoteQA.

For manually evaluating LLM performance, three clinicians assessed the LLM responses to discharge summary-based questions, resulting in individual scores for each of the 19 models. For the questions, we used DiSCQ [30], a collection of questions asked by medical experts based on the MIMIC-III discharge summaries [25]. The medical experts involved in DiSCQ are different from those who participated in the creation of EHRNoteQA to avoid potential bias. From a total of 1,089 DiSCQ questions, 300 were randomly selected, with each clinician assigned to 100 distinct questions. Each clinician evaluated the responses of the 19 LLMs regarding the 100 DiSCQ questions (a total of 1,900 responses), marking responses as either correct or incorrect based on the corresponding discharge summaries. Through this process, we obtained each score of the 19 LLMs from each of the three clinicians, referred to as *clinician-evaluated LLM scores* in the paper. The DiSCQ questions assigned to each clinician and their evaluated scores for the models can be found in the Appendix F.

We then measure the correlation between these *clinician-evaluated LLM scores* against the automatically evaluated LLM scores on EHRNoteQA Level 1 data and several other benchmarks. These

⁵Among the 27 models in Table 4, three GPT models were excluded because their general benchmark scores are unavailable on the HuggingFace LLM leaderboard. Additionally, three models (*Llama3-70b, Mixtral-8x7b, Gemma-7b*) were released after our experiment ended and thus are not included. Lastly, two models (*Asclepius-7b, Asclepius-13b*) were excluded due to their inability to perform multi-choice QA.

benchmarks include data from previous studies on discharge summary QA (emrQA [44] and Yue et al. [65]), as well as clinical domain knowledge benchmarks commonly used in LLM research (MedQA [23], PubMedQA [24], MMLU* [19] ⁶, MedMCQA [43]), and general domain benchmarks from the HuggingFace open-LLM Leaderboard [4] (ARC [10], HellaSwag [66], MMLU [19], TruthfulQA [35], Winogrande [49], GSM8K [11]) for comprehensive comparison. Following our EHRNoteQA evaluation method, we use the same automated evaluation method using GPT-4 for the discharge summary QA datasets (emrQA and Yue et al. [65]) and clinical benchmarks (MedQA, PubMedQA, MMLU*, MedMCQA), while general benchmarks (ARC, HellaSwag) scores are obtained directly from the Huggingface open-LLM leaderboard [4]. Specific scores are detailed in Appendix F.3.

The correlations are presented in Table 5. Each column shows the Spearman(ρ) and Kendall(τ) correlation coefficients between the *clinician-evaluated LLM scores* and the benchmark scores. First, when measuring the correlation between the clinician-evaluated LLM scores of clinician A, B, and C, we find high intra-clinician correlations. Such results provide preliminary credibility of clinician evaluations, as each clinician evaluated a different subset of data. Notably, EHRNoteQA demonstrates the highest correlation in both multi-choice and free-text formats for all clinicians, consistently outperforming all other benchmarks. These results highlight the efficacy of EHRNoteQA in evaluating LLM performance within the specified clinical context, compared to other benchmarks.

Lastly, we reconfirm the validity of our GPT-4-based evaluation method for EHRNoteQA by comparing the correlations between *clinician-evaluated LLM scores* and EHRNoteQA scores obtained through other evaluation methods. For open-ended questions, when evaluating with traditional methods such as BLEU [45], ROUGE-L [34], Exact Match, and cosine similarity (using Sentence-BERT [48] and ClinicalBERT [2]), the results show lower correlation compared to our GPT-4 based evaluation scores. For multi-choice questions, many studies employ probability-based scoring. Following this approach, we test two types of probability-based scoring methods on EHRNoteQA using *LM-Evaluation Harness* [17]: one measuring the probability of the answer index (e.g., A) and another measuring the probability of the correct answer choice text. However, both results show lower correlation compared to our GPT-4 based evaluation scores.

5 Discussion

Limitations. The model performance on EHRNoteQA may not directly align with the model performance when evaluating on EHR discharge summaries outside of the MIMIC dataset. EHRNoteQA is built upon the MIMIC-IV dataset, and when computing its correlation with real-world clinical practice, we used questions derived from the MIMIC-III dataset. This experiment setting was inevitable because MIMIC is currently the only publicly available EHR dataset accessible for research purposes. However, it is important to note that if clinical institutions aim to apply LLMs to their own EHR systems, EHRNoteQA can serve as an initial benchmark for their model selection.

Future Direction. The current version of EHRNoteQA is tailored to align with the context length of currently available LLMs, categorizing the data into Level 1 (4k tokens) and Level 2 (8k tokens). As models capable of handling longer context lengths are developed and released, we plan to extend EHRNoteQA to include datasets with more admissions and longer discharge summaries. Additionally, while EHRNoteQA focuses on discharge summaries due to their frequent use in clinical practice, we recognize the importance of expanding our dataset to include other types of notes essential in healthcare settings, such as radiology notes and physician notes.

Acknowledgments and Disclosure of Funding

This work was supported by the KAIST-NAVER Hyper-Creative AI Center, the Institute of Information & Communications Technology Planning & Evaluation (IITP) grant (No.RS-2019-II190075), National Research Foundation of Korea (NRF) grant (NRF-2020H1D3A2A03100945), and Korea Medical Device Development Fund grant (Project Number: 1711138160, KMDF_PR_20200901_0097), funded by the Korea government (MSIT, MOTIE, MOHW, MFDS).

⁶Selected 6 clinical topics from the 57 subjects in MMLU: *Anatomy, Clinical Knowledge, College Biology, College Medicine, Medical Genetics, Professional Medicine.*

References

- AI@Meta. Llama 3 model card. 2024. URL https://github.com/meta-llama/llama3/ blob/main/MODEL_CARD.md.
- [2] Emily Alsentzer, John Murphy, William Boag, Wei-Hung Weng, Di Jindi, Tristan Naumann, and Matthew McDermott. Publicly available clinical bert embeddings. In *Proceedings of the 2nd Clinical Natural Language Processing Workshop*, pages 72–78, 2019.
- [3] Seongsu Bae, Daeun Kyung, Jaehee Ryu, Eunbyeol Cho, Gyubok Lee, Sunjun Kweon, Jungwoo Oh, Lei Ji, Eric Chang, Tackeun Kim, et al. Ehrxqa: A multi-modal question answering dataset for electronic health records with chest x-ray images. *Advances in Neural Information Processing Systems*, 36, 2024.
- [4] Edward Beeching, Clémentine Fourrier, Nathan Habib, Sheon Han, Nathan Lambert, Nazneen Rajani, Omar Sanseviero, Lewis Tunstall, and Thomas Wolf. Open Ilm leaderboard. https://huggingface. co/spaces/HuggingFaceH4/open_llm_leaderboard, 2023.
- [5] Meghan Black and Cristin M Colford. Transitions of care: improving the quality of discharge summaries completed by internal medicine residents. *MedEdPORTAL*, 13:10613, 2017.
- [6] Tom Brown, Benjamin Mann, Nick Ryder, Melanie Subbiah, Jared D Kaplan, Prafulla Dhariwal, Arvind Neelakantan, Pranav Shyam, Girish Sastry, Amanda Askell, et al. Language models are few-shot learners. Advances in neural information processing systems, 33:1877–1901, 2020.
- [7] Brittany Chatterton, Jennifer Chen, Eleanor Bimla Schwarz, and Jennifer Karlin. Primary care physicians' perspectives on high-quality discharge summaries. *Journal of General Internal Medicine*, pages 1–6, 2023.
- [8] Zeming Chen, Alejandro Hernández Cano, Angelika Romanou, Antoine Bonnet, Kyle Matoba, Francesco Salvi, Matteo Pagliardini, Simin Fan, Andreas Köpf, Amirkeivan Mohtashami, et al. Meditron-70b: Scaling medical pretraining for large language models. arXiv preprint arXiv:2311.16079, 2023.
- [9] Wei-Lin Chiang, Zhuohan Li, Zi Lin, Ying Sheng, Zhanghao Wu, Hao Zhang, Lianmin Zheng, Siyuan Zhuang, Yonghao Zhuang, Joseph E. Gonzalez, Ion Stoica, and Eric P. Xing. Vicuna: An open-source chatbot impressing gpt-4 with 90%* chatgpt quality, March 2023. URL https://lmsys.org/blog/2023-03-30-vicuna/.
- [10] Peter Clark, Isaac Cowhey, Oren Etzioni, Tushar Khot, Ashish Sabharwal, Carissa Schoenick, and Oyvind Tafjord. Think you have solved question answering? try arc, the ai2 reasoning challenge. arXiv preprint arXiv:1803.05457, 2018.
- [11] Karl Cobbe, Vineet Kosaraju, Mohammad Bavarian, Mark Chen, Heewoo Jun, Lukasz Kaiser, Matthias Plappert, Jerry Tworek, Jacob Hilton, Reiichiro Nakano, et al. Training verifiers to solve math word problems. arXiv preprint arXiv:2110.14168, 2021.
- [12] Cognitive. Dolphin-2.0-mistral-7b. https://huggingface.co/cognitivecomputations/ dolphin-2.0-mistral-7b, 2023.
- [13] Dina Demner-Fushman, Wendy W Chapman, and Clement J McDonald. What can natural language processing do for clinical decision support? *Journal of biomedical informatics*, 42(5):760–772, 2009.
- [14] Donna M D'Alessandro, Clarence D Kreiter, and Michael W Peterson. An evaluation of informationseeking behaviors of general pediatricians. *Pediatrics*, 113(1):64–69, 2004.
- [15] Jungwei Fan. Annotating and characterizing clinical sentences with explicit why-qa cues. In Proceedings of the 2nd Clinical Natural Language Processing Workshop, pages 101–106, 2019.
- [16] Scott L Fleming, Alejandro Lozano, William J Haberkorn, Jenelle A Jindal, Eduardo Reis, Rahul Thapa, Louis Blankemeier, Julian Z Genkins, Ethan Steinberg, Ashwin Nayak, et al. Medalign: A cliniciangenerated dataset for instruction following with electronic medical records. In *Proceedings of the AAAI Conference on Artificial Intelligence*, volume 38, pages 22021–22030, 2024.
- [17] Leo Gao, Jonathan Tow, Baber Abbasi, Stella Biderman, Sid Black, Anthony DiPofi, Charles Foster, Laurence Golding, Jeffrey Hsu, Alain Le Noac'h, Haonan Li, Kyle McDonell, Niklas Muennighoff, Chris Ociepa, Jason Phang, Laria Reynolds, Hailey Schoelkopf, Aviya Skowron, Lintang Sutawika, Eric Tang, Anish Thite, Ben Wang, Kevin Wang, and Andy Zou. A framework for few-shot language model evaluation, 12 2023. URL https://zenodo.org/records/10256836.
- [18] Marco Guevara, Shan Chen, Spencer Thomas, Tafadzwa L Chaunzwa, Idalid Franco, Benjamin H Kann, Shalini Moningi, Jack M Qian, Madeleine Goldstein, Susan Harper, et al. Large language models to identify social determinants of health in electronic health records. NPJ digital medicine, 7(1):6, 2024.

- [19] Dan Hendrycks, Collin Burns, Steven Basart, Andy Zou, Mantas Mazeika, Dawn Song, and Jacob Steinhardt. Measuring massive multitask language understanding. In *International Conference on Learning Representations*, 2020.
- [20] Sam Henry, Kevin Buchan, Michele Filannino, Amber Stubbs, and Ozlem Uzuner. 2018 n2c2 shared task on adverse drug events and medication extraction in electronic health records. *Journal of the American Medical Informatics Association*, 27(1):3–12, 2020.
- [21] Albert Q Jiang, Alexandre Sablayrolles, Arthur Mensch, Chris Bamford, Devendra Singh Chaplot, Diego de las Casas, Florian Bressand, Gianna Lengyel, Guillaume Lample, Lucile Saulnier, et al. Mistral 7b. arXiv preprint arXiv:2310.06825, 2023.
- [22] Albert Q Jiang, Alexandre Sablayrolles, Antoine Roux, Arthur Mensch, Blanche Savary, Chris Bamford, Devendra Singh Chaplot, Diego de las Casas, Emma Bou Hanna, Florian Bressand, et al. Mixtral of experts. arXiv preprint arXiv:2401.04088, 2024.
- [23] Di Jin, Eileen Pan, Nassim Oufattole, Wei-Hung Weng, Hanyi Fang, and Peter Szolovits. What disease does this patient have? a large-scale open domain question answering dataset from medical exams. *Applied Sciences*, 11(14):6421, 2021.
- [24] Qiao Jin, Bhuwan Dhingra, Zhengping Liu, William Cohen, and Xinghua Lu. Pubmedqa: A dataset for biomedical research question answering. In Proceedings of the 2019 Conference on Empirical Methods in Natural Language Processing and the 9th International Joint Conference on Natural Language Processing (EMNLP-IJCNLP), pages 2567–2577, 2019.
- [25] Alistair EW Johnson, Tom J Pollard, Lu Shen, Li-wei H Lehman, Mengling Feng, Mohammad Ghassemi, Benjamin Moody, Peter Szolovits, Leo Anthony Celi, and Roger G Mark. Mimic-iii, a freely accessible critical care database. *Scientific data*, 3(1):1–9, 2016.
- [26] Alistair EW Johnson, Lucas Bulgarelli, Lu Shen, Alvin Gayles, Ayad Shammout, Steven Horng, Tom J Pollard, Sicheng Hao, Benjamin Moody, Brian Gow, et al. Mimic-iv, a freely accessible electronic health record dataset. *Scientific data*, 10(1):1, 2023.
- [27] Sunjun Kweon, Junu Kim, Jiyoun Kim, Sujeong Im, Eunbyeol Cho, Seongsu Bae, Jungwoo Oh, Gyubok Lee, Jong Hak Moon, Seng Chan You, et al. Publicly shareable clinical large language model built on synthetic clinical notes. *arXiv preprint arXiv:2309.00237*, 2023.
- [28] Ariel N Lee, Cole J Hunter, and Nataniel Ruiz. Platypus: Quick, cheap, and powerful refinement of llms. *arXiv preprint arXiv:2308.07317*, 2023.
- [29] Ariel N. Lee, Cole J. Hunter, Nataniel Ruiz, Bleys Goodson, Wing Lian, Guan Wang, Eugene Pentland, Austin Cook, Chanvichet Vong, and "Teknium". Openorcaplatypus: Llama2-13b model instruct-tuned on filtered openorcav1 gpt-4 dataset and merged with divergent stem and logic dataset model. https: //huggingface.co/Open-Orca/OpenOrca-Platypus2-13B, 2023.
- [30] Eric Lehman, Vladislav Lialin, Katelyn Edelwina Legaspi, Anne Janelle Sy, Patricia Therese Pile, Nicole Rose Alberto, Richard Raymund Ragasa, Corinna Victoria Puyat, Marianne Katharina Taliño, Isabelle Rose Alberto, et al. Learning to ask like a physician. In *Proceedings of the 4th Clinical Natural Language Processing Workshop*, pages 74–86, 2022.
- [31] Wing Lian, Bleys Goodson, Guan Wang, Eugene Pentland, Austin Cook, Chanvichet Vong, and "Teknium". Mistralorca: Mistral-7b model instruct-tuned on filtered openorcav1 gpt-4 dataset. https: //huggingface.co/Open-Orca/Mistral-7B-OpenOrca, 2023.
- [32] Percy Liang, Rishi Bommasani, Tony Lee, Dimitris Tsipras, Dilara Soylu, Michihiro Yasunaga, Yian Zhang, Deepak Narayanan, Yuhuai Wu, Ananya Kumar, et al. Holistic evaluation of language models. *arXiv preprint arXiv:2211.09110*, 2022.
- [33] Valentin Liévin, Christoffer Egeberg Hother, Andreas Geert Motzfeldt, and Ole Winther. Can large language models reason about medical questions? *Patterns*, 5(3), 2024.
- [34] Chin-Yew Lin. Rouge: A package for automatic evaluation of summaries. In *Text summarization branches* out, pages 74–81, 2004.
- [35] Stephanie Lin, Jacob Hilton, and Owain Evans. Truthfulqa: Measuring how models mimic human falsehoods. *arXiv preprint arXiv:2109.07958*, 2021.
- [36] Yang Liu, Dan Iter, Yichong Xu, Shuohang Wang, Ruochen Xu, and Chenguang Zhu. G-eval: Nlg evaluation using gpt-4 with better human alignment (2023). URL http://arxiv.org/abs/2303.16634.

- [37] Nikita Mehandru, Brenda Y Miao, Eduardo Rodriguez Almaraz, Madhumita Sushil, Atul J Butte, and Ahmed Alaa. Evaluating large language models as agents in the clinic. *npj Digital Medicine*, 7(1):84, 2024.
- [38] Sungrim Moon, Huan He, Heling Jia, Hongfang Liu, Jungwei Wilfred Fan, et al. Extractive clinical question-answering with multianswer and multifocus questions: Data set development and evaluation study. *JMIR AI*, 2(1):e41818, 2023.
- [39] MosaicML. Introducing mpt-7b: A new standard for open-source, commercially usable llms, 2023. URL www.mosaicml.com/blog/mpt-7b. Accessed: 2023-05-05.
- [40] Harsha Nori, Nicholas King, Scott Mayer McKinney, Dean Carignan, and Eric Horvitz. Capabilities of gpt-4 on medical challenge problems. arXiv preprint arXiv:2303.13375, 2023.
- [41] Harsha Nori, Yin Tat Lee, Sheng Zhang, Dean Carignan, Richard Edgar, Nicolo Fusi, Nicholas King, Jonathan Larson, Yuanzhi Li, Weishung Liu, et al. Can generalist foundation models outcompete specialpurpose tuning? case study in medicine. arXiv preprint arXiv:2311.16452, 2023.
- [42] OpenAI. Gpt-4 technical report, 2023.
- [43] Ankit Pal, Logesh Kumar Umapathi, and Malaikannan Sankarasubbu. Medmcqa: A large-scale multisubject multi-choice dataset for medical domain question answering. In *Conference on Health, Inference, and Learning*, pages 248–260. PMLR, 2022.
- [44] Anusri Pampari, Preethi Raghavan, Jennifer Liang, and Jian Peng. emrqa: A large corpus for question answering on electronic medical records. arXiv preprint arXiv:1809.00732, 2018.
- [45] Kishore Papineni, Salim Roukos, Todd Ward, and Wei-Jing Zhu. Bleu: a method for automatic evaluation of machine translation. In *Proceedings of the 40th annual meeting of the Association for Computational Linguistics*, pages 311–318, 2002.
- [46] Ye-Jean Park, Abhinav Pillai, Jiawen Deng, Eddie Guo, Mehul Gupta, Mike Paget, and Christopher Naugler. Assessing the research landscape and clinical utility of large language models: a scoping review. BMC Medical Informatics and Decision Making, 24(1):72, 2024.
- [47] Cheng Peng, Xi Yang, Aokun Chen, Kaleb E Smith, Nima PourNejatian, Anthony B Costa, Cheryl Martin, Mona G Flores, Ying Zhang, Tanja Magoc, et al. A study of generative large language model for medical research and healthcare. *NPJ Digital Medicine*, 6(1):210, 2023.
- [48] N Reimers. Sentence-bert: Sentence embeddings using siamese bert-networks. arXiv preprint arXiv:1908.10084, 2019.
- [49] Keisuke Sakaguchi, Ronan Le Bras, Chandra Bhagavatula, and Yejin Choi. Winogrande: An adversarial winograd schema challenge at scale. *Communications of the ACM*, 64(9):99–106, 2021.
- [50] Karan Singhal, Shekoofeh Azizi, Tao Tu, S Sara Mahdavi, Jason Wei, Hyung Won Chung, Nathan Scales, Ajay Tanwani, Heather Cole-Lewis, Stephen Pfohl, et al. Large language models encode clinical knowledge. *Nature*, 620(7972):172–180, 2023.
- [51] Karan Singhal, Tao Tu, Juraj Gottweis, Rory Sayres, Ellery Wulczyn, Le Hou, Kevin Clark, Stephen Pfohl, Heather Cole-Lewis, Darlene Neal, et al. Towards expert-level medical question answering with large language models. arXiv preprint arXiv:2305.09617, 2023.
- [52] Gemma Team, Thomas Mesnard, Cassidy Hardin, Robert Dadashi, Surya Bhupatiraju, Shreya Pathak, Laurent Sifre, Morgane Rivière, Mihir Sanjay Kale, Juliette Love, et al. Gemma: Open models based on gemini research and technology. *arXiv preprint arXiv:2403.08295*, 2024.
- [53] Migel Tissera. Synthia-7b-v1.3: Synthetic intelligent agent. https://huggingface.co/ migtissera/Synthia-13B, 2023.
- [54] Migel Tissera. Synthia-13b-v1.2b: Synthetic intelligent agent. https://huggingface.co/ migtissera/Synthia-13B, 2023.
- [55] Augustin Toma, Patrick R Lawler, Jimmy Ba, Rahul G Krishnan, Barry B Rubin, and Bo Wang. Clinical camel: An open-source expert-level medical language model with dialogue-based knowledge encoding. arXiv preprint arXiv:2305.12031, 2023.
- [56] Hugo Touvron, Louis Martin, Kevin Stone, Peter Albert, Amjad Almahairi, Yasmine Babaei, Nikolay Bashlykov, Soumya Batra, Prajjwal Bhargava, Shruti Bhosale, et al. Llama 2: Open foundation and fine-tuned chat models. arXiv preprint arXiv:2307.09288, 2023.

- [57] Özlem Uzuner. Recognizing obesity and comorbidities in sparse data. *Journal of the American Medical Informatics Association*, 16(4):561–570, 2009.
- [58] Özlem Uzuner, Ira Goldstein, Yuan Luo, and Isaac Kohane. Identifying patient smoking status from medical discharge records. *Journal of the American Medical Informatics Association*, 15(1):14–24, 2008.
- [59] Özlem Uzuner, Imre Solti, and Eithon Cadag. Extracting medication information from clinical text. Journal of the American Medical Informatics Association, 17(5):514–518, 2010.
- [60] Özlem Uzuner, Brett R South, Shuying Shen, and Scott L DuVall. 2010 i2b2/va challenge on concepts, assertions, and relations in clinical text. *Journal of the American Medical Informatics Association*, 18(5): 552–556, 2011.
- [61] Thomas Wolf, Lysandre Debut, Victor Sanh, Julien Chaumond, Clement Delangue, Anthony Moi, Pierric Cistac, Tim Rault, Rémi Louf, Morgan Funtowicz, et al. Huggingface's transformers: State-of-the-art natural language processing. arXiv preprint arXiv:1910.03771, 2019.
- [62] Can Xu, Qingfeng Sun, Kai Zheng, Xiubo Geng, Pu Zhao, Jiazhan Feng, Chongyang Tao, and Daxin Jiang. Wizardlm: Empowering large language models to follow complex instructions. arXiv preprint arXiv:2304.12244, 2023.
- [63] Xi Yang, Aokun Chen, Nima PourNejatian, Hoo Chang Shin, Kaleb E Smith, Christopher Parisien, Colin Compas, Cheryl Martin, Anthony B Costa, Mona G Flores, et al. A large language model for electronic health records. *NPJ digital medicine*, 5(1):194, 2022.
- [64] Xiang Yue, Bernal Jimenez Gutierrez, and Huan Sun. Clinical reading comprehension: A thorough analysis of the emrQA dataset. In Dan Jurafsky, Joyce Chai, Natalie Schluter, and Joel Tetreault, editors, *Proceedings of the 58th Annual Meeting of the Association for Computational Linguistics*, pages 4474– 4486, Online, July 2020. Association for Computational Linguistics.
- [65] Xiang Yue, Xinliang Frederick Zhang, Ziyu Yao, Simon Lin, and Huan Sun. Cliniqg4qa: Generating diverse questions for domain adaptation of clinical question answering. In 2021 IEEE International Conference on Bioinformatics and Biomedicine (BIBM), pages 580–587. IEEE, 2021.
- [66] Rowan Zellers, Ari Holtzman, Yonatan Bisk, Ali Farhadi, and Yejin Choi. Hellaswag: Can a machine really finish your sentence? *arXiv preprint arXiv:1905.07830*, 2019.
- [67] Xinlu Zhang. Deep learning for medical prediction in electronic health records. In *Proceedings of the* AAAI Conference on Artificial Intelligence, volume 37, pages 16145–16146, 2023.

Supplementary Contents

A	Data	sheet for Datasets	15
B	Prel	iminary	19
	B .1	Data Resources	19
	B.2	Model Resources	19
С	ЕНЬ	RNoteQA Construction	21
	C.1	Preprocessing Discharge Summaries	21
	C.2	GPT-4 Usage in Data Generation	22
	C.3	Clinician Review & Modification	22
D	EHF	RNoteQA Categorization	28
E	Mod	el Evaluation	30
	E.1	GPT-4 Evaluation	30
	E.2	LLMs performance by the number of notes	34
F	Cor	relation Measurement	35
	F.1	DiSCQ Preprocessing	35
	F.2	Clinician Evaluation	35
	E3	Model Performance on Benchmarks	37

A Datasheet for Datasets

A.1 Motivation

• For what purpose was the dataset created?

We created EHRNoteQA to evaluate Large Language Models (LLMs) in real-world clinical scenarios for answering clinicians' questions regarding patient discharge summaries.

• Who created the dataset (e.g., which team, research group) and on behalf of which entity (e.g., company, institution, organization)?

The authors of the paper.

• Who funded the creation of the dataset? If there is an associated grant, please provide the name of the grantor and the grant name and number.

This work was supported by the KAIST-NAVER Hyper-Creative AI Center, and the National Research Foundation of Korea (NRF) grant (NRF-2020H1D3A2A03100945) funded by the Korea government (MSIT)

A.2 Composition

• What do the instances that comprise the dataset represent (e.g., documents, photos, people, countries)?

EHRNoteQA contains natural language questions along with their corresponding answers in both open-ended and multiple-choice formats (text).

- How many instances are there in total (of each type, if appropriate)? EHRNoteQA consists of 962 question-answer pairs.
- Does the dataset contain all possible instances or is it a sample (not necessarily random) of instances from a larger set?

The dataset contains all instances of the data.

• What data does each instance consist of?

EHRNoteQA consists of a (Question, Answer) pair for each instance. "Answer" includes the correct answer and four incorrect answer choices for both open-ended and multi-choice evaluations.

• Is there a label or target associated with each instance?

The answer (label) is provided for each instance.

• Is any information missing from individual instances? If so, please provide a description, explaining why this information is missing (e.g., because it was unavailable). This does not include intentionally removed information, but might include, e.g., redacted text.

No.

• Are relationships between individual instances made explicit (e.g., users' movie ratings, social network links)?

N/A.

- Are there recommended data splits (e.g., training, development/validation, testing)? No, EHRNoteQA is an evaluation benchmark that solely consists of test data.
- Are there any errors, sources of noise, or redundancies in the dataset?

Each question-answer pair is manually reviewed and modified by clinicians. Despite our efforts, some questions or answers may contain minor grammatical errors, but these are not critical.

• Is the dataset self-contained, or does it link to or otherwise rely on external resources (e.g., websites, tweets, other datasets)?

EHRNoteQA links to the MIMIC-IV EHR database⁷, which is accessible via PhysioNet⁸.

⁷https://physionet.org/content/mimic-iv-note/2.2/

⁸https://physionet.org

- Does the dataset contain data that might be considered confidential (e.g., data that is protected by legal privilege or by doctor-patient confidentiality, data that includes the content of individuals' non-public communications)?
- Does the dataset contain data that, if viewed directly, might be offensive, insulting, threatening, or might otherwise cause anxiety?

No.

- Does the dataset relate to people? Yes.
- Does the dataset identify any subpopulations (e.g., by age, gender)?

EHRNoteQA is based on patients from the MIMIC-IV EHR database, which includes 145,915 patients with discharge summaries from Beth Israel Deaconess Medical Center (BIDMC). These anonymized patient records span from 2008 to 2019.

• Does the dataset contain data that might be considered sensitive in any way (e.g., data that reveals race or ethnic origins, sexual orientations, religious beliefs, political opinions or union memberships, or locations; financial or health data; biometric or genetic data; forms of government identification, such as social security numbers; criminal history)?

No. The source dataset is already de-identified.

A.3 Collection process

• How was the data associated with each instance acquired?

For the initial draft of the dataset, we used GPT-4 to generate each QA pair on Azure's HIPAA-compliant platform, adhering to MIMIC-IV data usage regulations. Subsequently, three clinicians thoroughly reviewed and modified each question-answer pair to ensure clinical relevance.

• What mechanisms or procedures were used to collect the data (e.g., hardware apparatuses or sensors, manual human curation, software programs, software APIs)?

We used GPT-4 on Azure's HIPAA-compliant platform to generate the initial draft of the dataset. Furthermore, three clinicians were involved to manually review and modify the dataset for clinical relevance.

• If the dataset is a sample from a larger set, what was the sampling strategy (e.g., deterministic, probabilistic with specific sampling probabilities)?

From the filtered patients (see Section 3.1), we randomly sampled a total of 962 patients.

- Who was involved in the data collection process (e.g., students, crowd workers, contractors) and how were they compensated (e.g., how much were crowd workers paid)? The data was constructed exclusively by the authors of the study. No crowd workers or external contractors were involved.
- Over what timeframe was the data collected?

EHRNoteQA was constructed between 2023 and 2024. It was built using the MIMIC-IV EHR database, which consists of patient records from 2008 to 2019.

- Were any ethical review processes conducted (e.g., by an institutional review board)? No.
- Does the dataset relate to people? Yes.
- Did you collect the data from the individuals in question directly, or obtain it via third parties or other sources (e.g., websites)? N/A.
- Were the individuals in question notified about the data collection? N/A.

- Did the individuals in question consent to the collection and use of their data? N/A.
- If consent was obtained, were the consenting individuals provided with a mechanism to revoke their consent in the future or for certain uses? N/A
- Has an analysis of the potential impact of the dataset and its use on data subjects (e.g., a data protection impact analysis) been conducted?

The dataset is anonymized and does not contain any personal patient information.

A.4 Preprocessing/cleaning/labeling

• Was any preprocessing/cleaning/labeling of the data done (e.g., discretization or bucketing, tokenization, part-of-speech tagging, SIFT feature extraction, removal of instances, processing of missing values)?

The data was manually reviewed and modified by clinicians to ensure clinical relevance. This process includes deleting questions that are not clinically important and modifying the questions, answers, and incorrect answer choices.

• Was the "raw" data saved in addition to the preprocess/cleaned/labeled data (e.g., to support unanticipated future uses)?

N/A.

• Is the software that was used to preprocess/clean/label the data available? N/A.

A.5 Uses

- Has the dataset been used for any tasks already? No.
- Is there a repository that links to any or all papers or systems that use the dataset? No.
- What (other) tasks could the dataset be used for? The dataset is designed to promote research in question answering on patient EHRs.
- Is there anything about the composition of the dataset or the way it was collected and preprocessed/cleaned/labeled that might impact future uses? N/A
- Are there tasks for which the dataset should not be used? N/A.

A.6 Distribution

- Will the dataset be distributed to third parties outside of the entity (e.g., company, institution, organization) on behalf of which the dataset was created? No.
- How will the dataset be distributed? The dataset will be released via GitHub upon publication.
- Will the dataset be distributed under a copyright or other intellectual property (IP) license, and/or under applicable terms of use (ToU)? The dataset is released under MIT license.
- Have any third parties imposed IP-based or other restrictions on the data associated with the instances?

No.

• Do any export controls or other regulatory restrictions apply to the dataset or to individual instances? No.

A.7 Maintenance

- Who will be supporting/hosting/maintaining the dataset? The authors of the paper.
- How can the owner/curator/manager of the dataset be contacted(e.g., email address)? Contact the first authors (sean0042@kaist.ac.kr & jiyoun.kim@kaist.ac. kr).
- Is there an erratum?

No.

• Will the dataset be updated (e.g., to correct labeling erros, add new instances, delete instances)?

If any corrections are required, we plan to upload an updated version of the dataset along with specific explanations of the updates. Additionally, we intend to consistently update our dataset as mentioned in the future directions in Section 5.

- If the dataset relates to people, are there applicable limits on the retention of the data associated with the instances (e.g., were the individuals in question told that their data would be retained for a fixed period of time and then deleted)? N/A.
- Will older versions of the dataset continue to be supported/hosted/maintained? We plan to maintain only the most recent version of the dataset. However, if there are significant updates, we will preserve the previous versions.
- If others want to extend/augment/build on/contribute to the dataset, is there a mechanism for them to do so?

Contact the first authors of the paper.

B Preliminary

B.1 Data Resources

The following clinical datasets were utilized in compliance with the PhysioNet license, ensuring adherence to ethical guidelines for the use of medical data.

- MIMIC-IV Discharge Summary [26]: Available at https://physionet.org/content/mimic-iv-note/2.2/
- MIMIC-III Discharge Summary [25]: Available at https://physionet.org/content/mimiciii/1.4/
- DiSCQ [30] : Available at https://physionet.org/content/discq/1.0/
- Yue et al. [64] : Available at https://physionet.org/content/mimic-iii-question-answer/1.0.0/

The following clinical data was sourced under the license from the Department of Biomedical Informatics (DBMI) at the Blavatnik Institute of Harvard Medical School.

• emrQA [44] : Available at https://portal.dbmi.hms.harvard.edu/projects/n2c2-nlp/

Open-source datasets from Huggingface [61].

- MedQA [23] : Available at https://huggingface.co/datasets/bigbio/med_qa
- MedMCQA [24] : Available at https://huggingface.co/datasets/openlifescienceai/medmcqa
- PubmedQA [43] : Available at https://huggingface.co/datasets/bigbio/pubmed_qa
- MMLU [19] : Available at https://huggingface.co/datasets/cais/mmlu

The performance scores of various models on additional benchmarks—such as ARC [10], Hellaswag [66], MMLU [19], TruthfulQA [35], Winogrande [49], GSM8k [11], and the overall average score—were sourced from the Open-Source LLM Leaderboard [4].

• Open-LLM-Leaderboard [4] : Available at https://huggingface.co/spaces/open-llm-leaderboard

B.2 Model Resources

The models used in this paper are divided into closed-source and open-source models. The closed-source models, GPT series (GPT-4, GPT-4-Turbo, GPT-3.5-Turbo), are all run on Azure's HIPAA-compliant platform⁹, addressing the potential privacy leakage issues that could arise from using clinical data. The specific model IDs for the GPT series in Table 4 are as follows:

- **GPT4**: GPT4 (0613)
- GPT4-Turbo: GPT4-turbo-preview (1106)
- GPT3.5-Turbo: GPT3.5-turbo-16k (0613)

The open-source models listed in Table 4 are all downloaded from Huggingface [61] and run locally through direct inference. During inference, the 7B and 13B models were run on 1-2 RTX A6000 GPUs, the 30B and 8x7B models were run on 2-4 RTX A6000 GPUs, and the 70B models were run on 4-8 RTX A6000 GPUs, with the exact number of required GPUs depending on the input length (e.g., Level 1, Level 2 data of EHRNoteQA). Table 6 provides the Huggingface paths for each model.

⁹https://learn.microsoft.com/en-us/azure/compliance/offerings/ offering-hipaa-us

Size	Model	Huggingface Path	Reference
	Llama3-70b-Instruct	meta-llama/Meta-Llama-3-70B-Instruct	[1]
	Llama2-70b-chat	meta-llama/Llama-2-7b-chat-hf	[56]
70B	qCammel-70	augtoma/qCammel-13	[55]
	Camel-Platypus2-70b	garage-bAInd/Camel-Platypus2-70B	[28]
	Platypus2-70b-Instruct	garage-bAInd/Platypus2-70B-instruct	[28]
8x7B	Mixtral-8x7b-Instruct	mistralai/Mixtral-8x7B-Instruct-v0.1	[22]
30B	MPT-30b-Instruct	mosaicml/mpt-30b-instruct	[39]
	Llama2-13b-chat	meta-llama/Llama-2-13b-chat-hf	[56]
	Vicuna-13b	lmsys/vicuna-13b-v1.5	[9]
	WizardLM-13b	WizardLMTeam/WizardLM-13B-V1.0	[62]
13B	qCammel-13	augtoma/qCammel-13	[55]
150	OpenOrca-Platypus2-13b	Open-Orca/OpenOrca-Platypus2-13B	[29]
	Camel-Platypus2-13b	garage-bAInd/Camel-Platypus2-13B	[28]
	Synthia-13b	migtissera/Synthia-13B-v1.2	[54]
	Asclepius-13b	starmpcc/Asclepius-Llama2-13B	[27]
	Gemma-7b-it	google/gemma-7b-it	[52]
	MPT-7b-8k-instruct	mosaicml/mpt-7b-instruct	[39]
	Mistral-7b-Instruct	mistralai/Mistral-7B-Instruct-v0.2	[21]
	Dolphin-2.0-mistral-7b	cognitivecomputations/dolphin-2.0-mistral-7b	[12]
7B	Mistral-7b-OpenOrca	Open-Orca/Mistral-7B-OpenOrca	[31]
	SynthIA-7b	migtissera/SynthIA-7B-v1.3	[53]
	Llama2-7b-chat	meta-llama/Llama-2-7b-chat-hf	[56]
	Vicuna-7b	lmsys/vicuna-7b-v1.5	[9]
	Asclepius-7b	starmpcc/Asclepius-Llama2-7B	[27]

Table 6: HuggingFace paths for each open-source model

C EHRNoteQA Construction

C.1 Preprocessing Discharge Summaries

To create the EHRNoteQA dataset, we use MIMIC-IV discharge summaries [26]. As mentioned in Section 3.1, the length of these summaries is lengthy and exceeds the context length limit of current LLMs. Thus, we first reduce the excessive white space using a regular expression, which decreases the average total note length by 10%. Listing C.1 provides the Python code used to perform this task.

```
import re
def transform_string(s):
    s = re.sub(r'(\n\s*|\s*\n)', '\n', s)
    s = re.sub(r'\s{2,}', ' ', s)
    s = s.strip()
    return s
```

Listing 1: Python code for reducing excessive white spaces

Then, we add the metadata at the beginning of the discharge summary: patient ID, admission ID, and chart time. Without this information, it would be impossible to distinguish the sequence of multiple discharge summaries for a single patient when feeding them into the model. This metadata is obtained from the subject_id, hadm_id, and charttime columns provided in the discharge summary CSV file from MIMIC-IV. An example of the whole preprocessing step is described in Figure 2.

	Name: Unit No:	Patient ID : 10000032
Name: Unit No:	Admission Date: Discharge Date:	Admission ID: 22595853
	Date of Birth: Sex: F	Chartdate : 2180-05-07 00:00:00
Admission Date: Discharge Date:	Service: MEDICINE	Name: Unit No:
	Allergies:	Admission Date: Discharge Date:
Date of Birth: Sex: F	No Known Allergies / Adverse Drug Reactions	Date of Birth: Sex: F
	Attending:	Service: MEDICINE
Service: MEDICINE	Chief Complaint:	Allergies:
	Worsening ABD distension and pain	No Known Allergies / Adverse Drug Reactions
Allergies:	Major Surgical or Invasive Procedure:	Attending:
No Known Allergies / Adverse Drug Reactions	Paracentesis	Chief Complaint:
	History of Present Illness:	Worsening ABD distension and pain
Attending:	HCV cirrhosis c/b ascites, hiv on ART, h/o IVDU, COPD,	Major Surgical or Invasive Procedure:
	bioplar, PTSD, presented from OSH ED with worsening abd	Paracentesis
Chief Complaint:	distension over past week.	History of Present Illness:
Worsening ABD distension and pain	Pt reports self-discontinuing lasix and spirnolactone weeks	HCV cirrhosis c/b ascites, hiv on ART, h/o IVDU, COPD,
· ·	ago, because she feels like "they don't do anything" and that	bioplar, PTSD, presented from OSH ED with worsening abd
Major Surgical or Invasive Procedure:	she "doesn't want to put more chemicals in her." She does not	distension over past week.
Paracentesis	follow Na-restricted diets. In the past week, she notes that she	Pt reports self-discontinuing lasix and spirnolactone weeks
	has been having worsening abd distension and discomfort. She	ago, because she feels like "they don't do anything" and that
	denies edema, or SOB, or orthopnea. She denies f/c/n/v, d/c,	she "doesn't want to put more chemicals in her." She does not
History of Present Illness:	dysuria. She had food poisoning a week ago from eating stale	follow Na-restricted diets. In the past week, she notes that she
HCV cirrhosis c/b ascites, hiv on ART, h/o IVDU, COPD,	cake (n/v 20 min after food ingestion), which resolved the same	has been having worsening abd distension and discomfort. She
bioplar, PTSD, presented from OSH ED with worsening abd	day. She denies other recent illness or sick contacts. She notes	denies edema, or SOB, or orthopnea. She denies f/c/n/v, d/c,
distension over past week.	that she has been noticing gum bleeding while brushing her teeth	dysuria. She had food poisoning a week ago from eating stale
Pt reports self-discontinuing lasix and spirnolactone weeks	in recent weeks, she denies easy bruising, melena, BRBPR,	cake (n/v 20 min after food ingestion), which resolved the same
ago, because she feels like "they don't do anything" and that	hemetesis, hemoptysis, or hematuria.	day. She denies other recent illness or sick contacts. She notes
she "doesn't want to put more chemicals in her." She does not		that she has been noticing gum bleeding while brushing her teeth
follow Na-restricted diets. In the past week, she notes that she		in recent weeks, she denies easy bruising, melena, BRBPR,
has been having worsening abd distension and discomfort. She		hemetesis, hemoptysis, or hematuria.
denies edema, or SOB, or orthopnea. She denies f/c/n/v, d/c,		
dysuria. She had food poisoning a week ago from eating stale		
cake (n/v 20 min after food ingestion), which resolved the same		
day. She denies other recent illness or sick contacts. She notes		
that she has been noticing gum bleeding while brushing her teeth		
in recent weeks, she denies easy bruising, melena, BRBPR,		
hemetesis, hemoptysis, or hematuria.		

Figure 2: Preprocessing MIMIC-IV discharge summaries. First, we remove excessive white spaces which lead to average 10% token reduction (middle). Then, we add meta information (Patient ID, Admission ID, and Chartdate) in front of each note (end).

C.2 GPT-4 Usage in Data Generation

The initial QA data was created using GPT-4 [42]. Specifically, we input discharge summaries from MIMIC-IV into GPT-4 to generate each QA pair. The QA generation process involves a two-step approach: Question Generation and Answer Generation. In Question Generation phase, a clinically relevant question that clinicians may ask is generated, regarding the given patient discharge summaries. Subsequently, in Answer Generation phase, the corresponding answer along with four incorrect answer choices is generated. To ensure the quality of the generated data, we collaborated closely with clinicians during the prompt tuning phase. Refer to Figures 3 and 4 for the specific prompts.

GPT-4 was accessed through Azure's HIPAA-compliant platform, adhering to the usage guidelines of the MIMIC-IV database in Physionet. We utilized the GPT-4 (0613) model version with default hyperparameters, except for the temperature, which was set to 1. The cost for generating a total of 1,000 data samples was approximately \$3,000.

C.3 Clinician Review & Modification

As mentioned in Section 3.3, the initial 1,000 QA pairs generated by GPT-4 underwent a thorough review and modification process by three clinicians. Each clinician was assigned 333 / 333 / 334 QA pairs, respectively. The clinicians were provided with each QA pair along with the corresponding patient's discharge summaries. The clinicians were instructed to process the data as follows:

- 1. **Question Elimination**: First, assess whether the question generated by GPT-4 is clinically meaningful for the patient. Additionally, evaluate if the question is not one that a physician would typically ask. If either of these criteria are not met, mark the question with an "X" for elimination.
- 2. **Question Modification**: For questions that meet the initial criteria, proceed to revise them if necessary. Specifically, if a question is ambiguously phrased or requests excessive information, rephrase it for clarity and conciseness.
- 3. **Answer Modification**: For all questions, whether modified or not during the Question Modification phase, review and update the corresponding answer. Ensure that the answer is complete, covering all necessary information.
- 4. **Incorrect Answer Choice Modification**: Modify the four incorrect answer choices to make them more challenging. Instead of providing choices that are immediately recognizable as incorrect without referring to the discharge summaries, create plausible distractors based on the discharge summaries that are not the correct answers to the question.

Streamlit¹⁰ and Google Sheets were used to facilitate modifications by the three clinicians. Streamlit was used to display the questions, answer choices, and discharge summaries, while Google Sheets was used to receive the clinicians' revisions.

Every ten days, each clinician was assigned to revise 50 QA pairs, and the entire revision process took two months. Figures 5 and 6 show screenshots of the Streamlit interface and Google Sheets provided to the clinicians, respectively. Additional examples of QA revisions can be seen in Table 7 and 8.

¹⁰https://streamlit.io/

Question Generation Prompt

Situation :

When a patient is admitted to the hospital, important clinical records are summarized in a 'discharge summary'. On the patient's subsequent visit, the previous 'discharge summaries' serve as essential reference for the doctor's clinical decision making.

Objective :

Please formulate one question that a doctor might actually ask based on the provided 'discharge summaries'. The questions should have clear answer, and these answer should be found within the provided 'discharge summaries'.

Note:

- The 'discharge summary' is provided between [note 1 start] and [note 1 end]. If there are multiple notes, they are labeled as [note 1 start], [note 2 start], etc.
- The 'discharge summaries' are provided in chronological order. This means note1 is a record from before note2. At the beginning of each note, there is an admission ID and the date it was written, so please refer to that.
- Please refrain from formulating questions that can be answered without referring to a note.
- Do not create question that is too easy to answer. To answer your question, someone should have the clinical expertise equivalent to a doctor and must fully understand all provided discharge summaries.
- Your answer should also contain short rationale behind the answer.
- When explaining the answer and its rationale, utilize the chart date of the note. In other words, instead of saying the first note or the second note, phrase it as 'as per the note charted on [specific date], ...'.
- Arrange your output in the following format:
- Question : [Your Question]
- Answer : [Your Answer]
- Reason : [Explanation for your answer]

```
[note 1 start]
{ {discharge_summary_1 } }
[note 1 end]
```

```
[note 2 start]
{ {discharge_summary_2} }
[note 2 end]
```

```
[note 3 start]
{ {discharge_summary_3 } }
[note 3 end]
```

Figure 3: Prompt template for question generation of EHRNoteQA (1st step)

Answer Generation Prompt

Objective :

Please generate a multiple-choice question answering data with five possible answers (A-E) based on the doctor's question derived from the provided 'discharge summary'. Ensure that one answer is correct, and the remaining four are incorrect answers.

Note:

- Use the provided doctor's question as the basis for the multiple-choice question without modification.
- The 'discharge summary' is enclosed within [note 1 start] and [note 1 end], with additional notes being similarly labeled.
- All distractors (incorrect answer choices) should contain contents that appear in the provided discharge summary but should be wrong answer to the question.
- After choosing all five choices, paraphrase them so that all choices are consistent with the format and length. Ensure that longest length answer choice is not an answer
- The correct answer should be clearly indicated, and the rationale should explain why this is the answer and why the other options are not correct but are good distractors.
- Arrange your output in the following format: - Question: [The doctor's question]

- Answer Choices:

- A: [First option]
- B: [Second option]
- C: [Third option]
- D: [Fourth option]
- E: [Fifth option]

- Correct Answer: [The letter of the correct choice]

- Reason: [Explanation behind your answer and why each other options are incorrect but can be good distractors]

```
[note 1 start]
{ {discharge_summary_1} }
[note 1 end]
```

```
[note 2 start]
{ {discharge_summary_2 } }
[note 2 end]
```

[note 3 start]
{ {discharge_summary_3} }
[note 3 end]

Figure 4: Prompt template for answer generation of EHRNoteQA (2nd step)

Please choose your name.	
c ×	С
	There are a total of 50 , (Adjust using the + and - buttons on the right or enter a number and press Enter)
	30 - +
Question : What were the results of the patient's initial lumbar puncture and what was the suspected diagnosis based on these results during her hospital stay as reported on 2156-11-01?	
	Index : 30
Choice A : The lumbar puncture showed CSF WBC 105 and RBC 15, and	Patient ID : 16892405
the patient was treated for bacterial meningitis.	Total Patient Notes 3
Choice B : The lumbar puncture results indicated CSF WBC 335 protein 94 glucose 53 RBC 5, leading to a diagnosis of viral meningitis.	
	Please choose which note you would like to view.
Choice C : The lumbar puncture revealed CSF WBC 335 protein 94	Note 1 out of 3 🗸 🗸 🗸
glucose 53 RBC 5, which led to a diagnosis of bacterial meningitis.	If there are two or more notes, the note that appears first is the one that occurred earlier based on the
	chart date.
Choice D : The lumbar puncture results were CSF WBC 105 protein 94, and the patient was diagnosed with aseptic meningitis.	
	Patient ID : 16892405
Choice E : The initial lumbar puncture presented with CSF WBC 335,	Admission ID : 28932703
glucose 53 and RBC 5, suggesting a diagnosis of aseptic meningitis.	Chartdate : 2156-11-01 Name: Unit No:
	Admission Date: Discharge Date:
Answer : B	Date of Birth: Sex: F Service: MEDICINE

Figure 5: Screenshot of Streamlit provided to clinicians for EHRNoteQA review & modification.

	A	В	C	D	E	E	G	н	L	J.
1	Index	Inclusion?		Question		Choice_A	Choice_B	Choice_C	Choice_D	Choice_E
32										
33	11					The patient's low				
34										
35										
36	12							Flagyl 500 mg th		
37								5000 (M		
38										
39	13	x								
40										
41										
42	14			What injury did t				The patient had		The patient had
43										
44										
45	15									The patient und
46										
47										
48	16							The patient had		
49										
50										
51	17						The patient was			
52										
53										
54	18							The patient was		
55										
56			_							
57	19					Ibuprofen, Lisino				
56										
59										
60	20		0						A fracture situat	

Figure 6: Screenshot of Google Sheet provided to clinicians for EHRNoteQA review & modification.

Table 7: Examples of before and after clinician review & modifications for EHRNote	QA
--	----

	Before
Question: What medical procedures we	ere performed on the patient's right vs. left leg, and when?
Correct Answer: The patient underwei	nt internal fixation of right tibial fracture and internal fixation of left fibula fracture, unspecified date
Incorrect Answer Choices:	
The patient underwent knee surgery or	her left leg, unspecified date.
The patient had surgical removal of lef	t ankle hardware, unspecified date.
The patient underwent open reduction	of ankle dislocation on her right leg, unspecified date.
- The patient underwent tibial fracture s	tabilization in her left leg, unspecified date.
	After
Question: What surgical procedures we	ere performed on the patient's right vs. left leg, and when?
Correct Answer: The patient underwei	nt internal fixation of both tibial fracture and internal fixation of left fibula fracture, unspecified date
Incorrect Answer Choices:	
- The patient underwent knee surgery or	her left leg, unspecified date.
The patient had surgical removal of lef	it ankle hardware, unspecified date.
- The patient underwent open reduction	of ankle dislocation on her right leg, unspecified date.
- The patient underwent tibial fracture s	tabilization in her left leg, unspecified date.
	Before
Question: What subcapsular injury did	the patient sustain from his mechanical fall and how was it managed during their hospital stay?
Correct Answer : This patient had a sm abdominal exams.	all subcapsular liver hematoma, managed by following chest tube output and performing serial
Incorrect Answer Choices:	
The patient broke his right rib and it w	as managed by bandaging the area tightly.
- The patient suffered from a subcapsula	r kidney hematoma which was managed by constant kidney flushing.
- The patient had a subcapsular spleen in	njury managed with a series of prescribed antibiotics.
- The patient had a subcapsular heart inj	ury, managed through a series of minor surgeries.
	After
Question: What injury did the patient s	ustain from his mechanical fall and how was it managed during their hospital stay?
Correct Answer : This patient had a sm abdominal exams.	all subcapsular liver hematoma, managed by following chest tube output and performing serial
Incorrect Answer Choices:	
- The patient underwent knee surgery or	her left leg, unspecified date.
- The patient had surgical removal of lef	it ankle hardware, unspecified date.
- The patient had a subcapsular spleen in	njury managed with a chest tube insertion.
- The patient had a subcapsular liver inju	ury, managed through a series of minor surgeries.
	Before
Question: What was the patient's diagn	osis upon discharge after his second admission?
Correct Answer: Seizure disorder and	Polysubstance abuse
Incorrect Answer Choices:	
- Fibromyalgia	
- Corrosive substance abuse	
- Epilepsy	
- Coronary artery disease	
	After
Question: What was the patient's diagr	osis upon discharge after his second admission?
Correct Answer: Constipation	
Incorrect Answer Choices:	
- Fibromyalgia	
- Seizure	
Belzare	
- Epilepsy	

Table 8: Examples of before and after clinician review & modifications for EHRNoteQA (continued)

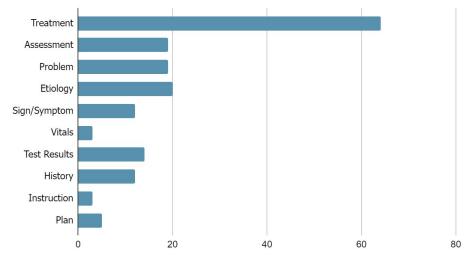
	Before
-	he post-operative complications experienced by the patient after the first surgery and how were they managed?
(NPO) regime, providin	patient had an ileus with no evidence of obstruction. This was managed by making the patient follow a nil per mouth g IV hydration, and an aggressive bowel treatment until the patient had a bowel movement and flatus.
Incorrect Answer Cho	
- The patient developed	severe pain which was managed through progressive introduction of oral pain medications.
- The patient developed	an obstruction that was managed through an aggressive bowel regimen.
- The patient experience	d adverse reactions to medication which were managed by altering the prescription.
- The patient had severe	bleeding that was controlled by medication and medical intervention.
	After
Question: What were the	he post-operative complications experienced by the patient after the first surgery and how were they managed?
Correct Answer: The p movement and flatus.	batient had an ileus with no evidence of obstruction. This was managed by suppertive care until the patient had a bowe
Incorrect Answer Cho	ices:
- The patient developed	ileus which was managed through IV and PO meds.
- The patient developed	an obstructive ileus that was managed through an aggressive bowel regimen.
- The patient experience	d adverse reactions to medication which were managed by altering the prescription.
- The patient had severe	bleeding that was controlled by medication and medical intervention.
	Before
Question: What change 2161 and 2168?	es were made to the patient's prescription to manage his orthostatic hypotension and hypertension between his visits in
Correct Answer: Hydr	alazine was discontinued and labetalol and amlodipine doses were not changed.
Incorrect Answer Cho	ices:
- The medication Irbesa	rtan was increased from 150 mg daily to 37.5 mg daily.
- Folic Acid dosage was	increased to manage orthostatic hypotension and hypertension.
- Calcium Acetate was r	eplaced by a new medication to manage blood pressure.
- The medication Labeta	lol was discontinued.
	After
Question: What change	es were made to the patient's prescription to manage his orthostatic hypotension during his visits in 2161?
a	alazine was discontinued and labetalol and amlodipine doses were not changed.
Correct Answer: Hydr	alazine was discontinued and labelator and annoulpine doses were not changed.
Correct Answer: Hydr Incorrect Answer Cho	
Incorrect Answer Cho	
Incorrect Answer Cho - The medication Irbesar	ices:
Incorrect Answer Cho - The medication Irbesau - Folic Acid dosage was	ices: rtan was increased from 150 mg daily to 37.5 mg daily.
Incorrect Answer Cho - The medication Irbesau - Folic Acid dosage was - All hypertensive medic	rices: rtan was increased from 150 mg daily to 37.5 mg daily. increased to manage orthostatic hypotension and hypertension. cations were discontinued.
Incorrect Answer Cho - The medication Irbesau - Folic Acid dosage was - All hypertensive medic	rices: rtan was increased from 150 mg daily to 37.5 mg daily. increased to manage orthostatic hypotension and hypertension. cations were discontinued.
Incorrect Answer Cho - The medication Irbesa - Folic Acid dosage was - All hypertensive medic - The medication Labeta	ices: rtan was increased from 150 mg daily to 37.5 mg daily. increased to manage orthostatic hypotension and hypertension. cations were discontinued. alol was discontinued.
Incorrect Answer Cho - The medication Irbesau - Folic Acid dosage was - All hypertensive medica - The medication Labeta Question: What was the	ices: rtan was increased from 150 mg daily to 37.5 mg daily. increased to manage orthostatic hypotension and hypertension. cations were discontinued. alol was discontinued. Before
Incorrect Answer Cho - The medication Irbesau - Folic Acid dosage was - All hypertensive medica - The medication Labeta Question: What was the	vices: rtan was increased from 150 mg daily to 37.5 mg daily. increased to manage orthostatic hypotension and hypertension. cations were discontinued. atol was discontinued. Before e medical intervention made to treat the patient's adnexal mass issue on her first visit? inderwent a total abdominal hysterectomy and a bilateral salpingo-oophorectomy.
Incorrect Answer Cho - The medication Irbesar - Folic Acid dosage was - All hypertensive medica - The medication Labeta Question: What was the Correct Answer: She u Incorrect Answer Cho	vices: rtan was increased from 150 mg daily to 37.5 mg daily. i increased to manage orthostatic hypotension and hypertension. cations were discontinued. alol was discontinued. Before e medical intervention made to treat the patient's adnexal mass issue on her first visit? inderwent a total abdominal hysterectomy and a bilateral salpingo-oophorectomy. vices:
Incorrect Answer Cho - The medication Irbesar - Folic Acid dosage was - All hypertensive medica - The medication Labeta Question: What was the Correct Answer: She u Incorrect Answer Cho - A laparoscopic tubal li	vices: rtan was increased from 150 mg daily to 37.5 mg daily. increased to manage orthostatic hypotension and hypertension. cations were discontinued. alol was discontinued. Before e medical intervention made to treat the patient's adnexal mass issue on her first visit? inderwent a total abdominal hysterectomy and a bilateral salpingo-oophorectomy. itees: gation was done.
Incorrect Answer Cho - The medication Irbesar - Folic Acid dosage was - All hypertensive medic - The medication Labeta Question: What was the Correct Answer: She u Incorrect Answer Cho - A laparoscopic tubal li - The patient was put on	vices: rtan was increased from 150 mg daily to 37.5 mg daily. increased to manage orthostatic hypotension and hypertension. cations were discontinued. alol was discontinued. Before e medical intervention made to treat the patient's adnexal mass issue on her first visit? underwent a total abdominal hysterectomy and a bilateral salpingo-oophorectomy. ices: gation was done. a regimen of Nabumetone, Fluoxetine, Clonazepam, Trazodone, and Baclofen.
Incorrect Answer Cho The medication Irbesar Folic Acid dosage was All hypertensive medic The medication Labeta Question: What was th Correct Answer: She u Incorrect Answer Cho A laparoscopic tubal li The patient was put on A partial thyroidectom	vices: rtan was increased from 150 mg daily to 37.5 mg daily. increased to manage orthostatic hypotension and hypertension. cations were discontinued. alol was discontinued. Before e medical intervention made to treat the patient's adnexal mass issue on her first visit? underwent a total abdominal hysterectomy and a bilateral salpingo-oophorectomy. vices: gation was done. a regimen of Nabumetone, Fluoxetine, Clonazepam, Trazodone, and Baclofen. ty was performed.
Incorrect Answer Cho The medication Irbesar Folic Acid dosage was All hypertensive medic The medication Labeta Question: What was th Correct Answer: She u Incorrect Answer Cho A laparoscopic tubal li The patient was put on A partial thyroidectom	vices: rtan was increased from 150 mg daily to 37.5 mg daily. increased to manage orthostatic hypotension and hypertension. cations were discontinued. alol was discontinued. Before e medical intervention made to treat the patient's adnexal mass issue on her first visit? anderwent a total abdominal hysterectomy and a bilateral salpingo-oophorectomy. ices: gation was done. a regimen of Nabumetone, Fluoxetine, Clonazepam, Trazodone, and Baclofen. by was performed. discharge medications like Trazodone and Clonazepam.
Incorrect Answer Cho - The medication Irbesau - Folic Acid dosage was - All hypertensive medica - The medication Labeta Question: What was the Correct Answer: She u Incorrect Answer Cho - A laparoscopic tubal li - The patient was put on - A partial thyroidectom - The patient was given	vices: rtan was increased from 150 mg daily to 37.5 mg daily. increased to manage orthostatic hypotension and hypertension. cations were discontinued. atol was discontinued. Before e medical intervention made to treat the patient's adnexal mass issue on her first visit? inderwent a total abdominal hysterectomy and a bilateral salpingo-oophorectomy. vices: gation was done. a regimen of Nabumetone, Fluoxetine, Clonazepam, Trazodone, and Baclofen. y was performed. discharge medications like Trazodone and Clonazepam. After
Incorrect Answer Cho - The medication Irbesau - Folic Acid dosage was - All hypertensive medica - The medication Labeta Question: What was the Correct Answer: She u Incorrect Answer Cho - A laparoscopic tubal li - The patient was put on - A partial thyroidectom - The patient was given - The patient was given	vices: rtan was increased from 150 mg daily to 37.5 mg daily. i increased to manage orthostatic hypotension and hypertension. cations were discontinued. alol was discontinued. Before e medical intervention made to treat the patient's adnexal mass issue on her first visit? inderwent a total abdominal hysterectomy and a bilateral salpingo-oophorectomy. idees: gation was done. a regimen of Nabumetone, Fluoxetine, Clonazepam, Trazodone, and Baclofen. by was performed. discharge medications like Trazodone and Clonazepam. After eatment for patient's adnexal mass issue on her first visit?
Incorrect Answer Cho - The medication Irbesar - Folic Acid dosage was - All hypertensive medica - The medication Labeta Question: What was the Correct Answer: She u Incorrect Answer Cho - A laparoscopic tubal li - The patient was put on - A partial thyroidectom - The patient was given - The patient was given - Question: What was tree Correct Answer: She u	vices: rtan was increased from 150 mg daily to 37.5 mg daily. i increased to manage orthostatic hypotension and hypertension. cations were discontinued. alol was discontinued. Before e medical intervention made to treat the patient's adnexal mass issue on her first visit? inderwent a total abdominal hysterectomy and a bilateral salpingo-oophorectomy. idees: gation was done. a regimen of Nabumetone, Fluoxetine, Clonazepam, Trazodone, and Baclofen. ay was performed. discharge medications like Trazodone and Clonazepam. After eatment for patient's adnexal mass issue on her first visit?
Incorrect Answer Cho - The medication Irbesar - Folic Acid dosage was - All hypertensive medica - The medication Labeta Question: What was the Correct Answer: She u Incorrect Answer Cho - A laparoscopic tubal li - The patient was put on - A partial thyroidectom - The patient was given of Question: What was tree Correct Answer: She u Incorrect Answer Cho	vices: rtan was increased from 150 mg daily to 37.5 mg daily. increased to manage orthostatic hypotension and hypertension. cations were discontinued. alol was discontinued. Before e medical intervention made to treat the patient's adnexal mass issue on her first visit? inderwent a total abdominal hysterectomy and a bilateral salpingo-oophorectomy. ices: gation was done. a regimen of Nabumetone, Fluoxetine, Clonazepam, Trazodone, and Baclofen. iy was performed. discharge medications like Trazodone and Clonazepam. After eatment for patient's adnexal mass issue on her first visit? inderwent a total abdominal hysterectomy and a bilateral salpingo-oophorectomy.
Incorrect Answer Cho - The medication Irbesar - Folic Acid dosage was - All hypertensive medic - The medication Labeta Question: What was the Correct Answer: She u Incorrect Answer Cho - A laparoscopic tubal li - The patient was put on - A partial thyroidectom - The patient was given - Question: What was tre Correct Answer: She u Incorrect Answer Cho - A laparoscopic tubal li	vices: rtan was increased from 150 mg daily to 37.5 mg daily. increased to manage orthostatic hypotension and hypertension. cations were discontinued. alol was discontinued. Before e medical intervention made to treat the patient's adnexal mass issue on her first visit? inderwent a total abdominal hysterectomy and a bilateral salpingo-oophorectomy. idees: igation was done. a regimen of Nabumetone, Fluoxetine, Clonazepam, Trazodone, and Baclofen. iy was performed. discharge medications like Trazodone and Clonazepam. After eatment for patient's adnexal mass issue on her first visit? inderwent a total abdominal hysterectomy and a bilateral salpingo-oophorectomy. ices: gation was done.
Incorrect Answer Cho - The medication Irbesar - Folic Acid dosage was - All hypertensive medic - The medication Labeta Question: What was the Correct Answer: She u Incorrect Answer Cho - A laparoscopic tubal li - The patient was put on - A partial thyroidectom - The patient was given - Question: What was tre Correct Answer: She u Incorrect Answer Cho - A laparoscopic tubal li	vices: rtan was increased from 150 mg daily to 37.5 mg daily. increased to manage orthostatic hypotension and hypertension. cations were discontinued. alol was discontinued. Before e medical intervention made to treat the patient's adnexal mass issue on her first visit? Inderwent a total abdominal hysterectomy and a bilateral salpingo-oophorectomy. bices: gation was done. a regimen of Nabumetone, Fluoxetine, Clonazepam, Trazodone, and Baclofen. y was performed. discharge medications like Trazodone and Clonazepam. After eatment for patient's adnexal mass issue on her first visit? Inderwent a total abdominal hysterectomy and a bilateral salpingo-oophorectomy. bices: gation was done. a regimen of Nabumetone, Fluoxetine, Clonazepam. After eatment for patient's adnexal mass issue on her first visit? Inderwent a total abdominal hysterectomy and a bilateral salpingo-oophorectomy. bices: gation was done. a regimen of Nabumetone, Fluoxetine, Clonazepam, Trazodone, and Baclofen. is a regimen of Nabumetone, Fluoxetine, Clonazepam, Trazodone, and Baclofen.

D EHRNoteQA Categorization

For the final 962 EHRNoteQA data, the authors manually reviewed and categorized all questions based on the criteria below. These categories and criteria were determined in consultation with clinicians.

- Treatment : How a patient's problem is managed.
- Assessment : A patient's status change or his/her condition.
- Problem : Problems that a patient had experienced.
- Etiology : Causes of a patient's symptom and problem.
- Sign/Symptom : Symptoms of a patient.
- Vitals : Body temperature, pulse rate, respiration rate, or blood pressure of a patient.
- Test Results : Diagnostic test results used to monitor disease progression.
- History : A patient's personal medical history or family medical history.
- Instruction : Instruction and advice given to a patient by the hospital after surgery or procedure.
- Plan : Future treatment plans considering a patient's condition.

According to the criteria mentioned above, the proportions of the 962 categorized questions can be seen in Figure 7. Additionally, examples of questions for each category can be found in Table 9. Note that the proportions do not sum to 100% because a single question can be categorized into multiple categories if it contains more than one topic (*e.g., Etiology and Treatment: "What were the primary causes of the patient's shortness of breath and how were these managed during the hospital stay?"*).



Proportions of each category in EHRNoteQA

Figure 7: Barplot showing the proportions(%) of each category in the EHRNoteQA.

Table 9:	Examples	of EHRNote(DA quest	ions for	each category.

Index	Category	Example
1	Treatment	Based on the patient's discharge information, what invasive procedures have been performed to address the patient's cervical stenosis and related symptoms and what medication adjustments were made in response to those surgical outcomes?
2	Treatment	Which coronary artery of the patient was stented?
3	Treatment	Which medication was prescribed to the patient with a frequency of three times a day at the time of discharge?
4	Assessment	How were his mental status changes progress over time between his hospital stays?
5	Assessment	Did the patient's abdominal pain and elevated Liver Function Tests (LFTs) resolve after the ERCP procedure and what other ailments were observed during her hospital stay?
6	Assessment	Regarding the patient's current condition, what kind of surgical procedure did she undergo and what are the characteristics of the lesion identified in her pancreas?
7	Problem	Did the patient experience any complications following either their Laparoscopic subtotal colectomy and Laparoscopic total abdominal hysterectomy procedures?
8	Problem	Given the patient's history with High-grade Dysplasia, did he experience any complications post his laparoscopic right colectomy?
9	Problem	Has the patient experienced any allergic reactions to antibiotics and if so, which specific antibiotics are listed in his clinical history?
10	Etiology	Was there any evidence, from the discharge summary dated 2132-09-22, to suggest that the patient's diplopia might have been caused by a vertebral artery dissection?
11	Etiology	How does the patient's liver hemangioma status relate to her later incident of left breast hematoma? What was the cause behind left breast hematoma?
12	Etiology	Why did the patient's creatinine level rise significantly upon admission, and how was it addressed during his hospital stay?
13	Sign/Symptom	Based on the patient's past medical history and discharge summary, what were the symptoms the patient presented at the hospital and what was the final cause of the patient's death?
14	Sign/Symptom	Was there any change in patient's symptoms related to pain and bowel movements from first admission on 2123-05-10 to the second admission on 2123-07-27 and finally to the last admission on 2123-09-24?
15	Sign/Symptom	Has the patient experienced chest pain, shortness of breath or lightheadedness related to exertion or exertion related activities between her hysterectomy surgery and the most recent surgery (laparoscopic ventral hernia repair with mesh)?
16	Vitals	What was the patient's condition like at the time of discharge, particularly focused on his vital signs, pain management and mobility?
17	Vitals	What was the range of the patient's blood pressure during her second hospital stay?
18	Vitals	What medication changes were made to the patient's blood pressure management during this hospital visit?
19	Test Results	Did the patient have any electrolyte imbalance during her first visit to the hospital? If yes, what were they?
20	Test Results	Did the patient's hemoglobin levels improve from 2166-11-22 to 2167-08-25?
21	Test Results	What was the fluctuation in the patient's presurgical bilirubin levels during his cholecystectomy procedure and how did it change post-surgery?
22	History	In the context of the alterations to the patient's medication list between the initial admission on 2188-12-29 and the subsequent admission on 2195-01-16, which of the following options accurately characterizes the modifications?
23	History	What is the patient's medical history and has there been a change in his medication over the course of two year from 2131-02-24 to 2133-01-20?
24	History	Has the patient experienced any previous hospital admissions or surgical interventions prior to the acute appendicitis and the associated laparoscopic appendectomy based on the discharge summary written on 2165-02-19?
25	Instruction	After the surgery, where was the patient instructed to put most of her weight and how long was she supposed to continue DVT prophylaxis using lovenox?
26	Instruction	How was the patient instructed on weight-bearing after his knee replacement?
27	Instruction	What is the advice given to the patient regarding weight bearing activity post-operation?
28	Plan	Was postoperative oral anticoagulation indicated for the patient, and if not, what justification is provided in the discharge summary for not prescribing it?
29	Plan	What was the result of the patient's EKG and what has been the treatment plan for his cardiac issues?
30	Plan	How was the patient's cellulitis condition managed during his hospital stay and what was his recommended treatment plan following discharge?

E Model Evaluation

E.1 GPT-4 Evaluation

For evaluating EHRNoteQA on open-ended and multi-choice formats, we utilized the GPT4-turbo-preview (1106) version with default hyperparameters, except for the temperature, which was set to 0. For answer generation (i.e., output) of each model, the temperature was set to 0 for both open-ended and multi-choice formats. The cost for evaluating the 962 QA data pairs was approximately \$40 per model. The specific prompts for evaluating open-ended and multi-choice formats are shown in Figures 8 and 9. Given the prompt, the model output is evaluated as either correct or incorrect for both open-ended and multi-choice formats (1 for correct, 0 for incorrect).

We evaluate each model with GPT-4-Turbo 5 times and score each QA pair based on the mode value (either 1 or 0). When reporting the model scores in Table 4, we sum all the mode scores of each QA pair and convert the overall score to a 100-point scale. The reason for evaluating with the same prompt 5 times is that despite setting the temperature to 0, the same model output is scored differently as either correct or incorrect in some cases. Figure 11 shows the overall process of model output generation and evaluation for EHRNoteQA in open-ended and multi-choice formats.

To validate the accuracy of the mode-based evaluation, for open-ended format, three clinicians manually scored a total of 270 question-output pairs, which was compared to the evaluations by GPT-4-Turbo on the same set. Similar to the GPT-4-Turbo evaluation for open-ended format, clinicians were given the question, the patient discharge summaries, the correct answer, and the model output, and scored whether the model output is correct. For multi-choice format, the authors manually scored a total of 270 question-output pairs, which was compared to the evaluations by GPT-4-Turbo on the same set. Similar to the GPT-4-Turbo evaluation for multi-choice format, the authors manually scored a total of 270 question-output pairs, which was compared to the evaluations by GPT-4-Turbo on the same set. Similar to the GPT-4-Turbo evaluation for multi-choice format, given the answer choices, the correct answer, and the model output, the authors scored whether the model output is correct.

We used the same GPT-based evaluation method for evaluating the discharge summary QA datasets (emrQA [44] and Yue et al. [65]), and the clinical domain knowledge benchmarks (MedQA [23], PubMedQA [24], MMLU* [19], MedMCQA [43])). For the discharge summary QA datasets, we utilized the prompt in Figure 8 if the QA pair included an answer; otherwise, we used the prompt in Figure 10 if the QA pair only consisted of evidence (*i.e.*, a text-span). For the clinical domain knowledge benchmarks, we utilized the prompt in Figure 9 as these benchmarks are in multi-choice formats.

Open-Ended Evaluation (with Answer) Prompt
 Your task is to evaluate the provided model output in response to a specific question associated with the given discharge summaries. By using the correct answer also provided, you must score the answer as 0 or 1, based on the following scoring instructions. Scoring Instructions: Assign 1 point if the answer is correct. Assign 0 points if the answer is either incorrect, or if it falsely claims there is no answer when one exists according to the discharge summaries.
- Discharge Summaries: {{note}}
- Question: {{question}}
- Correct Answer: {{answer}}
- Model Output:
{{output}}
Output format: Score: {{score}} Reasoning: {{explanation}} (Note: In your response please replace score with the numerical score of 0 or 1, and provide a brief reasoning for the assigned score based on the evaluation criteria.)

Figure 8: Prompt Template for Open-Ended Evaluation with Answer

Multi-Choice Evaluation Prompt

Your task is to evaluate the provided model output by determining whether it matches the correct answer from the multiple-choice options provided. The model output is correct and should be met with a "yes" if it accurately reflects the content of the correct answer choice, not necessarily its exact wording. If the content of the model output aligns with the correct answer choice, despite any additional details or varied phrasing, you are to respond "yes". Should the model output diverge in meaning or substance from the correct answer—whether by selecting an alternative choice or providing a response not aligning with any provided options—a response of "no" is necessary.

Model Output:
{{output}}

Answer Choices:
{{choices}}

Correct Answer:
{ {answer} }

With the given information, do you conclude that the model output substantively matches the correct answer provided? Respond solely with "yes" or "no".

Figure 9: Prompt Template for Multi-Choice Evaluation

Open-Ended Evaluation (with Evidence) Prompt
 Your task is to evaluate the provided model output in response to a specific question associated with the given discharge summaries. By using the labeled evidence also provided, you must score the answer as 0 or 1, based on the following scoring instructions. Scoring Instructions: Assign 1 point if the answer is correct. Assign 0 points if the answer is either incorrect, or if it falsely claims there is no answer when one exists according to the discharge summaries.
- Discharge Summaries: {{note}}
- Question: {{question}}
- Labeled Evidence: {{evidence}}
- Model Output:
{{output}}
Output format: Score: {{score}} Reasoning: {{explanation}} (Note: In your response please replace score with the numerical score of 0 or 1, and provide a brief reasoning for the assigned score based on the evaluation criteria.)

Figure 10: Prompt Template for Open-Ended Evaluation with Evidence

Open-Ended

Model Output Generation Model Output Generation Input Input Question: What is the patient's allergy information as recorded in the discharge summary charted on 2142-08-05? **Discharge Summaries:** Question: What is the patient's allergy information as recorded Patient ID : in the discharge summary charted on 2142-08-05? Admission ID : ... pt was admitted a pleroscopy was done and pleurex catheter Discharge Summaries: was placed. Chest tube was d/c'd on PPD# 3. Pleurex teaching Patient ID : was done with pt's friend by IP ... Admission ID : pt was admitted a pleroscopy was done and pleurex catheter Answer Choices: was placed. Chest tube was d/c'd on PPD# 3. Pleurex teaching A. Patients allergic to Penicillins but not to Morphine B. Patients allergic to Atorvastatin and Docusate Sodium was done with pt's friend by IP ... C. Allergic to Fluoxetine and Oxycodone-Acetaminophen D. Patients allergic to Penicillins and Morphine E. Allergic to Insulin Glargine and Tolterodine Distance in the second > Model Output Generation Model Output: According to the discharge summary charted Model Output: The correct answer is D. Patients allergic to on 2142-08-05, the patient has allergies to Penicillins and Penicillins and Morphine. The discharge summary charted on Morphine. 2142-08-05 notes that the patient has allergies to Penicillins and Morphine. Therefore, option D is the correct answer. Model Output Evaluation Model Output Evaluation Input Input Question: What is the patient's allergy information as recorded Answer Choices: in the discharge summary charted on 2142-08-05? A. Patients allergic to Penicillins but not to Morphine B. Patients allergic to Atorvastatin and Docusate Sodium Discharge Summaries: C. Allergic to Fluoxetine and Oxycodone-Acetaminophen Patient ID : D. Patients allergic to Penicillins and Morphine Admission ID : . E. Allergic to Insulin Glargine and Tolterodine pt was admitted a pleroscopy was done and pleurex catheter was placed. Chest tube was d/c'd on PPD# 3. Pleurex teaching Correct Answer: D was done with pt's friend by IP .. Model Output: The correct answer is D. Patients allergic to Correct Answer: Patients allergic to Penicillins and Morphine Penicillins and Morphine. The discharge summary charted Model Output: According to the discharge summary charted on 2142-08-05 notes that the patient has allergies to on 2142-08-05, the patient has allergies to Penicillins and Penicillins and Morphine. Therefore, option D is the correct Morphine. answer. Evaluation with GPT-4 (x 5) Evaluation with GPT-4 (x 5) Output Score: 1 Score: 1 Score: 1 Score: 1 Score: 1 Score: 0 Score: 1 Score: 1 Score: 0 Score: 1 Final Score (Mode) Final Score (Mode) Score: 1 Score: 1

Multi-Choice

Figure 11: The overall process of model output generation and evaluation for EHRNoteQA in openended and multi-choice formats.

E.2 LLMs performance by the number of notes

Table 10 shows the model performance across differing number of notes for Level 1 and Level 2 on both open-ended and multi-choice evaluation.

Table 10: Performance of 27 Large Language Models (LLMs) on EHRNoteQA using both multiplechoice and open-ended question answering methods. Empty cells indicate that the model does not support context lengths up to 8k for Level 2 data. ¹Asclepius is trained to provide only open-ended responses.

			М	ulti-Cho	ice			0	pen-End	ed			
Size	Model	Lev	Level 1 Level 2		Level 1 Level 2					Foundation	Reference		
		1	2	1	2	3	1	2	1	2	3		
	GPT4	96.97	97.36	96.55	97.22	91.67	95.08	87.55	86.90	84.03	88.89	-	[42]
	GPT4-Turbo	95.08	95.47	97.93	94.44	90.28	92.05	90.57	91.72	85.42	91.67	-	[42]
	GPT3.5-Turbo	89.77	86.79	87.59	87.50	79.86	84.47	80.00	81.38	76.39	68.75	-	[6]
	Llama3-70b-Instruct	94.32	94.34	95.17	91.67	88.89	91.29	86.79	90.34	81.94	88.19	Llama3-70b	[1]
	Llama2-70b-chat	87.50	82.26	-	-	-	80.68	76.98	-	-	-	Llama2-70b	[56]
70B	qCammel-70	89.02	82.26	-	-	-	78.79	77.74	-	-	-	Llama2-70b	[55]
	Camel-Platypus2-70b	90.91	88.68	-	-	-	81.44	76.23	-	-	-	Llama2-70b	[28]
	Platypus2-70b-Instruct	92.80	87.92	-	-	-	83.33	77.74	-	-	-	Llama2-70b	[28]
8x7B	Mixtral-8x7b-Instruct	88.26	86.79	91.72	87.50	80.56	89.77	86.79	86.90	79.17	78.47	Mistral-7b	[22]
30B	MPT-30b-Instruct	82.20	77.74	77.93	76.39	72.22	71.59	62.64	62.76	64.58	60.42	MPT-30b-8k	[39]
	Llama2-13b-chat	79.92	66.42	-	-	-	72.73	67.92	-	-	-	Llama2-13b	[56]
	Vicuna-13b	84.85	79.25	-	-	-	75.38	65.66	-	-	-	Llama2-13b	[9]
	WizardLM-13b	84.47	77.36	-	-	-	78.41	70.94	-	-	-	Llama2-13b	[62]
13B	qCammel-13	74.62	68.30	-	-	-	71.59	60.75	-	-	-	Llama2-13b	[55]
130	OpenOrca-Platypus2-13b	89.77	82.26	-	-	-	81.82	76.60	-	-	-	Llama2-13b	[29]
	Camel-Platypus2-13b	80.68	75.47	-	-	-	71.97	63.77	-	-	-	Llama2-13b	[28]
	Synthia-13b	82.58	75.85	-	-	-	76.52	72.45	-	-	-	Llama2-13b	[54]
	Asclepius-13b1	-	-	-	-	-	82.58	67.92	-	-	-	Llama2-13b	[27]
	Gemma-7b-it	79.92	75.09	72.41	67.36	61.81	72.35	55.09	66.90	53.47	42.36	Gemma-7b	[52]
	MPT-7b-8k-instruct	63.64	55.47	62.07	45.83	45.83	64.77	48.68	57.93	53.47	50.00	MPT-7b-8k	[39]
	Mistral-7b-Instruct	85.61	78.49	75.17	64.58	54.86	76.14	69.81	65.52	52.78	43.06	Mistral-7b	[21]
	Dolphin-2.0-mistral-7b	81.82	70.57	-	-	-	74.24	65.28	-	-	-	Mistral-7b	[12]
7B	Mistral-7b-OpenOrca	89.02	85.28	-	-	-	82.58	76.60	-	-	-	Mistral-7b	[31]
	SynthIA-7b	82.95	73.96	-	-	-	76.52	72.83	-	-	-	Mistral-7b	[53]
	Llama2-7b-chat	71.21	60.38	-	-	-	65.91	52.08	-	-	-	Llama2-7b	[56]
	Vicuna-7b	83.33	73.21	-	-	-	66.67	52.83	-	-	-	Llama2-7b	[9]
	Asclepius-7b1	-	-	-	-	-	72.35	61.51	-	-	-	Llama2-7b	[27]

F Correlation Measurement

F.1 DiSCQ Preprocessing

The DiSCQ [30] dataset is composed of 1,089 questions annotated by physicians. The questions are annotated based on a span of text (i.e., trigger) that prompted the question while reading the MIMIC-III discharge summaries [25]. An example of the triggering term and the corresponding question can be found below in Table 11. We have reformatted the original questions into the format *"With respect to Trigger, Question"*, following the approach of the DiSCQ authors. It's important to note that the dataset only provides the physicians' questions, without the corresponding answers.

Discharge Summary	CV : The patient 's family refused coronary artery catheter- ization . The patient was given ASA , Plavix , heparin drip x 24 hours , nitro drip , atorvastatin , metoprolol , and lisinopril . Her chest pain was controlled with morphine . Her SBP remained in the 160s-170s on hospital day 1 and she was gently diuresed . On hospital day 2 she experienced atrial fibrillation with HR in the 140s. Her metoprolol dose was increased from 25 mg PO bid to 50 mg PO bid
Triggering Term	atrial fibrillation
Triggered Question	Were interventions done?
Reformatted Question	With respect to atrial fibrillation, were interventions done?

F.2 Clinician Evaluation

From the 1,089 reformatted DiSCQ questions, we randomly sampled 300 questions and assigned 100 each to three clinicians. Table 12 shows the indices of the DiSCQ data that were assigned to each clinician. These indices correspond to the row indices in the file discq_questions_final.csv, provided by the DiSCQ dataset¹¹. Each clinician was tasked to assess the output of 19 models as either correct or incorrect, for their assigned 100 questions (totaling 1,900 model outputs per clinician). To avoid bias, the order of model answers given to the clinicians was shuffled for each question. Similar to Appendix C.3, we used Streamlit and Google Sheets for clinician evaluations, with the screenshots shown in Figures 12 and 13.

Table 12: Row index of the DiSCQ questions in discq_questions_final.csv given to each clinician for evaluation

Clinician	Index
A	519, 0, 276, 238, 537, 62, 775, 716, 439, 334, 407, 43, 275, 319, 413, 23, 45, 267, 162, 418, 880, 203, 210, 456, 823, 1011, 202, 778, 4, 15, 116, 802, 106, 222, 234, 815, 435, 768, 2, 383, 467, 546, 402, 509, 707, 939, 385, 720, 508, 1019, 47, 801, 94, 794, 205, 104, 393, 394, 65, 73, 68, 564, 514, 1013, 91, 67, 957, 905, 702, 357, 534, 297, 254, 64, 452, 374, 408, 410, 147, 825, 289, 736, 830, 415, 220, 436, 117, 420, 271, 1033, 984, 382, 265, 433, 182, 934, 788, 741, 985, 840
В	582, 341, 1057, 1074, 457, 548, 870, 783, 26, 952, 714, 100, 931, 797, 1020, 958, 597, 543, 51, 475, 989, 583, 838, 204, 152, 127, 464, 280, 8, 422, 30, 82, 180, 195, 307, 315, 1083, 911, 346, 700, 326, 827, 1010, 795, 78, 89, 388, 1053, 330, 291, 871, 358, 1015, 841, 527, 263, 292, 738, 14, 96, 535, 183, 164, 155, 704, 1042, 852, 441, 839, 54, 1043, 58, 781, 160, 432, 75, 517, 1035, 466, 740, 708, 264, 40, 787, 39, 566, 5, 513, 1002, 739, 846, 258, 332, 367, 79, 361, 114, 938, 994, 340
С	595, 344, 1070, 1076, 465, 567, 876, 800, 27, 954, 732, 98, 935, 817, 1021, 980, 686, 563, 52, 485, 987, 596, 848, 200, 130, 118, 476, 279, 7, 428, 29, 87, 158, 190, 303, 313, 1084, 932, 348, 709, 329, 842, 1012, 816, 83, 90, 390, 1054, 335, 288, 877, 360, 1017, 851, 539, 259, 290, 747, 9, 95, 547, 161, 156, 148, 713, 1051, 875, 450, 849, 55, 1052, 59, 798, 153, 438, 80, 528, 1039, 477, 765, 718, 260, 38, 803, 37, 587, 6, 524, 1003, 748, 872, 257, 336, 368, 84, 363, 111, 942, 995, 343

¹¹https://physionet.org/content/discq/1.0/

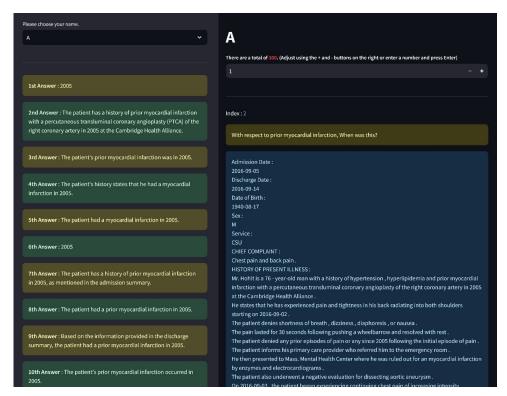


Figure 12: Screenshot of Streamlit provided to clinicians for DiSCQ model response evaluation. For each question, the clinicians reviewed the outputs of 19 responses, and assessed the output of each model as either correct or incorrect.

	Model 1	Model 2	Model 3	Model 4	Model 5	Model 6	Model 7	Мо
1	0	0	0	x	0	о	x	
2	x	0	o	0	о	0	x	
3	0	0	о	о	o	о	0	
4	0	x	0	0	0	0	0	
5	x	x	х	0	0	0	x	
6	0	0	0	0	0	0	0	
7	x	0	0	x	0	x	x	
8	0	x	0	0	0	0	x	
9	x	×	x	x	0	x	0	
10	0	0	0	0	0	0	0	
11	0	x	0	0	0	0	0	

Figure 13: Screenshot of Google Sheet provided to clinicians for DiSCQ model response evaluation. The clinicians marked the model outputs of each question as either correct (α) or incorrect (x).

F.3 Model Performance on Benchmarks

Tables 13 and 14 show the model scores of DiSCQ evaluated by 3 clinicians, along with the scores of different benchmarks including EHRNoteQA. The intra-clinician correlation and the benchmark correlation results in Table 5 are calculated based on the values in Tables 13 and 14.

Table 15 shows the model scores of evaluating EHRNoteQA using different evaluation methods. The correlation results regarding different evaluation methods in Table 5 are calculated based on the values in Table 15 with the 3 clinician scores in Table 13.

Table 13: Model scores of DiSCQ questions evaluated by 3 clinicians, EHRNoteQA (both open-ended and multi-choice), and the two discharge summary QA datasets (emrQA [44] and Yue et al. [65]).

Model	Clinician A	Clinician B	Clinician C	EHRNoteQA (Open-Ended)	EHRNoteQA (Multi-Choice)	emrQA	Yue et al.,
Llama2-70b-chat	37	53	48	78.83	84.88	65.59	70.09
qCammel-70	52	45	60	78.26	85.63	61.05	76.64
Camel-Platypus2-70b	68	62	69	78.83	89.79	67.1	77.57
Platypus2-70b-Instruct	77	75	88	80.53	90.36	76.55	69.16
MPT-30b-Instruct	22	28	41	67.11	79.96	67.29	67.5
Llama2-13b-chat	45	57	52	70.32	73.65	53.3	54.21
Vicuna-13b	56	60	61	70.51	82.04	74.66	61.68
WizardLM-13b	57	58	65	74.67	80.91	70.69	68.22
qCammel-13	40	31	45	66.16	71.46	57.46	44.86
ÔpenOrca-Platypus2-13b	65	69	76	79.21	86.01	75.42	73.83
Camel-Platypus2-13b	49	40	57	67.86	78.07	59.92	47.66
Synthia-13b	53	51	52	74.48	79.21	69.75	67.29
Llama2-7b-chat	17	38	33	58.98	65.78	57.46	57.94
Vicuna-7b	52	42	54	59.74	78.26	63.51	45.79
Mistral-7b-Instruct	55	55	59	72.97	82.04	76.74	63.55
MPT-7b-8k-instruct	23	28	20	56.71	59.55	60.3	61.68
Dolphin-2.0-mistral-7b	51	55	57	69.75	76.18	75.42	77.57
Mistral-7b-OpenOrca	67	61	66	79.58	87.15	78.63	78.5
SynthIA-7b	55	51	58	74.67	78.45	65.59	78.5

Table 14: Model scores of clinical domain knowledge benchmarks (MedQA [23], PubMedQA [24], MMLU* [19], MedMCQA [43])) and general benchmarks (ARC [10], HellaSwag [66], MMLU [19], TruthfulQA [35], Winogrande [49], GSM8K [11]).

Model	MedQA	PubMedQA	MMLU*	MedMCQA	ARC	HellaSwag	MMLU	TruthfulQA	Winogrande	GSM8k	AVG
Llama2-70b-chat	44.38	67.8	58.7	37.84	64.59	85.88	63.91	52.8	80.51	26.69	62.40
qCammel-70	55.77	62.6	66.77	43.61	68.34	87.87	70.18	57.47	84.29	29.72	66.31
Camel-Platypus2-70b	60.02	64	71.7	49.8	71.08	87.6	70.04	58.09	83.82	22.9	65.59
Platypus2-70b-Instruct	56.17	64.2	73.79	50.59	71.84	87.94	70.48	62.26	82.72	40.56	69.30
MPT-30b-Instruct	41.01	68	50.31	39.06	58.45	84.31	49.15	38.05	75.14	15.31	53.40
Llama2-13b-chat	36.61	58.8	49.16	32.92	59.04	81.94	54.64	44.12	74.51	15.24	54.92
Vicuna-13b	43.21	66.8	57.86	40.21	57.08	81.24	56.67	51.51	74.66	11.3	55.41
WizardLM-13b	39.75	57.2	51.99	33.99	59.04	82.21	54.64	47.27	71.9	13.5	54.76
qCammel-13	41.48	55.8	51.68	33.66	60.84	83.66	56.73	47.54	76.16	11.37	56.05
ÔpenOrca-Platypus2-13b	44.3	60.6	59.12	43.1	62.8	83.15	59.39	53.08	76.24	9.02	57.28
Camel-Platypus2-13b	46.66	61	59.12	39.3	60.75	83.61	56.51	49.6	75.37	0.08	54.32
Synthia-13b	40.61	54.8	51.47	38.32	61.26	82.93	56.47	47.27	76.48	10.99	55.90
Llama2-7b-chat	35.43	58.6	44.23	31.8	52.9	78.55	48.32	45.57	71.74	7.35	50.74
Vicuna-7b	38.65	63.4	49.37	35.29	53.24	77.39	51.04	50.34	72.14	8.19	52.06
Mistral-7b-Instruct	41.16	51	55.45	38.99	54.52	75.63	55.38	56.28	73.72	14.25	54.96
MPT-7b-8k-instruct	33.62	59.1	38.99	35.67	45.9	74.47	41.97	35.21	65.98	20.7	47.37
Dolphin-2.0-mistral-7b	43.99	52.4	56.5	38.58	59.22	80.26	56.9	61.09	75.37	18.65	58.58
Mistral-7b-OpenOrca	47.29	62	60.06	40.23	64.08	83.99	62.24	53.05	77.74	19.94	60.17
SynthIA-7b	47.13	69	53.77	42.67	62.12	83.45	62.65	51.37	78.85	17.59	59.34

Table 15: Model scores of evaluating EHRNoteQA using GPT-4 (ours) for both multi-choice and open-ended, probability-based for multi-choice, and BLEU and ROUGE-L for open-ended formats.

1 / 1				1				
Model	Multi-Choice(GPT4)	Multi-Choice(Prob-Index)	Multi-Choice(Prob-Value)	Open-Ended(GPT4)	Open-Ended(BLEU)	Open-Ended(ROUGE-L)		
Llama2-70b-chat	84.88	82.99	73.53	78.83	0.058899	0.254175		
qCammel-70	85.63	88.09	72.59	78.26	0.058725	0.251194		
Camel-Platypus2-70b	89.79	87.71	76.75	78.83	0.065076	0.262653		
Platypus2-70b-Instruct	90.36	89.22	80.15	80.53	0.078661	0.285784		
MPT-30b-Instruct	79.96	77.88	73.16	67.11	0.084820	0.261259		
Llama2-13b-chat	73.65	71.83	65.41	70.32	0.045917	0.232470		
Vicuna-13b	82.04	78.64	69.57	70.51	0.058815	0.259319		
WizardLM-13b	80.91	76.18	68.62	74.67	0.050528	0.234151		
qCammel-13	71.46	76.37	61.44	66.16	0.052681	0.231925		
OpenOrca-Platypus2-13b	86.01	82.99	72.21	79.21	0.057719	0.250524		
Camel-Platypus2-13b	78.07	71.64	62	67.86	0.043034	0.215407		
Synthia-13b	79.21	77.69	70.32	74.48	0.081454	0.289530		
Llama2-7b-chat	65.78	59.17	56.52	58.98	0.044326	0.220668		
Vicuna-7b	78.26	71.08	65.6	59.74	0.054364	0.246746		
Mistral-7b-Instruct	82.04	72.97	63.14	72.97	0.071142	0.281530		
MPT-7b-8k-instruct	59.55	49.53	53.88	56.71	0.085256	0.259039		
Dolphin-2.0-mistral-7b	76.18	78.45	63.33	69.75	0.073931	0.279292		
Mistral-7b-OpenOrca	87.15	84.69	71.27	79.58	0.084700	0.294611		
SynthIA-7b	78.45	83.18	71.27	74.67	0.073345	0.278483		